

### - FINGERTIP INFORMATION -

OFFICE ADDRESS — 6116 North Central Expressway • Dallas, Texas 75206
OFFICE TELEPHONE — 214/369-8000

HOME FIELD — Texas Stadium (Capacity: 65,101)
COLORS — Royal Blue, Metallic Blue and White

### TICKET INFORMATION

Reserved Seats — \$10.00 and \$6.00

### COWBOYS TICKET OUTLETS

DALLAS — ALL MAJOR SEARS STORES (DALLAS-FORT WORTH AREA), COWBOYS TICKET OFFICE, 6116 N. Central Expressway.

FORT WORTH - CENTRAL TICKET AGENCY.

### - INDEX -

COWBOYS		
Attendance Records	94	Pre-Season Results, All-Time 103
Big Days	96	
Coaches	4-10	Records 86-94
Directory		
Draft List (1961-1975)	52-55	Results
Halftime Activities, 1975		
Historical Highlights	104-107	Road Itinerary 60
Honors	98.99	Schedule 1975
How Cowboys Were Built	47	Statistical History 83
Last Time	97	Statistical Leaders, All-Time 84-85
Longest Plays	95	Statistical Leaders, By Years 80-82
Management	3	Statistics, 1974 78
Opponents, 1975	62-71	
Players		NATIONAL FOOTBALL LEAGUE
Biographies, Rookies	48-51	All-League Team, 1974 99
Biographies, Veterans	12-47	Post-Season Games 1933-1974 109
Honor Roll by Colleges	59	Schedule, 1975 Back Cover
Roster, All-Time	58	Standings, 1974
Roster, 1975	Centerspread	Standings, 1974 102 Statistical Leaders, 1974 110-111
	PHONE	MIIMPERC

### PHONE NUMBERS –

Bears		332-5400	Cowboys	(214)	369-8000	Oilers	(713) 797-9111
Bengals	(513)	621-3550	Dolphins	(305)	379-1851	Packers	(414) 494-2351
Bills	(716)	648-1800	Eagles		463-2500	Patriots	(617) 543-7911
Broncos		623-8778	Falcons	(404)	688-8684	Raiders	(415) 562-5900
Browns	(216)	696-5555	Forty-Niners	(415)	771-1149	Rams	(213) 277-4700
Cardinals	(314)	421-0777			582-2010	Redskins	(703) 471-9100
Chargers	(714)	280-2111			421-6600	Saints	(504) 524-1421
Chiefs		924-9300	League Off.	(212)	758-1500	Steelers	(412) 323-1200
Colts	(301)	667-4400			965-6644	Vikings	(612) 920-4805
MI-I- I-		TI		Jacks 1975			1000

Note to Media: The "Dial-a-Cowboy" number is 214/369-4081. Dial that number any time of the day or night for a taped interview with a Dallas player or coach.

# 1975 Schedule

#### PRE-SEASON GAMES

DATE	OPPONENT, SITE	LOCAL TIME (DALLAS)
Sat., Aug. 9	Los Angeles Rams at Los Angeles	7:00 p.m. (9 p.m.)
Mon., Aug. 18	Kansas City Chiefs at Kansas City	8:00 p.m.
SAT., AUG. 23	MINNESOTA VIKINGS at DALLAS*	
Sat., Aug. 30	Houston Oilers at Houston	8:00 p.m.
FRI., SEPT. 5	OAKLAND RAIDERS at DALLAS	8:00 P.M.
	PITTSBURGH STEELERS at DALLAS	
*Salesmanship C	lub Game.	

### **REGULAR SEASON GAMES**

SUN., SEPT. 21	LOS ANGELES RAMS at DALLAS 3:00 P.M.
SUN., SEPT. 28	ST. LOUIS CARDINALS at DALLAS 1:00 P.M.
Mon., Oct. 6	Detroit Lions at Detroit 9:00 p.m. (8 p.m.)
Sun., Oct. 12	New York Giants at New York 1:00 p.m. (12 noon)
SUN., OCT. 19	GREEN BAY PACKERS at DALLAS 1:00 P.M.
Sun., Oct. 26	Philadelphia Eagles at Philadelphia 1:00 p.m. (12 noon)
Sun., Nov. 2	Washington Redskins at Washington 4:00 p.m. (3 p.m.)
MON., NOV. 10	KANSAS CITY CHIEFS at DALLAS 8:00 P.M.
Sun., Nov. 16	New England Patriots at New England 1:00 p.m. (12 noon)
SUN., NOV. 23	PHILADELPHIA EAGLES at DALLAS 1:00 P.M.
SUN., NOV. 30	NEW YORK GIANTS at DALLAS 1:00 P.M.
Sun., Dec. 7	St. Louis Cardinals at St. Louis 1:00 p.m.
SAT., DEC. 13	WASHINGTON REDSKINS at DALLAS 2:30 P.M.
Sun., Dec. 21	New York Jets at New York 1:00 p.m. (12 noon)

# 1975 Training Camp Data

#### LOCATION:

California Lutheran College Mountclef Village Thousand Oaks, California 91360

#### DATES:

July 8 through August 17 After August 18, home in Dallas

#### REPORTING DATES:

Rookies report on Tues., July 8 Veterans report on Sun., July 20

#### PHONE NUMBERS:

July 8 to August 17—
Thousand Oaks, California
Cowboys Office . (805) 492-3104
Tex Schramm . (805) 492-5491
Gil Brandt . . . (805) 492-5029
Curt Mosher . . (805) 492-5481
Telecopier Line . (805) 492-3967
School
Switchboard . . (805) 492-2411
TWX NUMBER: . . 910/336-1268

ON THE COVER - Roger Staubach in the pocket against the Vikings (Photo by Steve Harris).



# **COWBOYS CLUB DIRECTORY**

(Home Phone Numbers in Parentheses)

CLINT W. MURCHISON, JR Chairman of the Board
TEXAS E. SCHRAMM (363-6665) President and General Manager
GIL BRANDT (369-6689) Vice President, Personnel Development
DON WILSON (251-2190) Vice President, Treasurer
CURT MOSHER (231-2916) Public Relations Director
DOUG TODD (424-8319) Assistant Public Relations Director
JOE BAILEY (369-0702) Business Manager
KAY LANG Ticket Manager
BOB GRIFFIN, RED HICKEY, REED JOHNSON,
CHARLIE MACKEY, DAN WERNER Scouts
BOB FRIEDMAN Director of Photography
DON COCHREN Trainer
KEN LOCKER Assistant Trainer
WILLIAM T. "BUCK" BUCHANAN Equipment Manager
DR. MARVIN P. KNIGHT Team Physician
DR. JAMES PAT EVANS Team Physician
JIM SKINNER Entertainment Director

### COACHING STAFF

Head Coach: TOM LANDRY (15 Seasons, Won 116, Lost 86, Tied 6). Assistant Coaches: ERMAL ALLEN (Special Assistant), MIKE DITKA, ED HUGHES, JIM MYERS, DAN REEVES, ALVIN ROY, GENE STALLINGS, ERNIE STAUTNER, JERRY TUBBS.

# THE MANAGEMENT







MURCHISON

SCHRAMM

BRANDT

There are three men with the Dallas Cowboys today who were with them when Clint W. Murchison Jr. was awarded an expansion franchise in 1960 — President and General Manager Texas E. Schramm, Head Coach Tom Landry and Vice President Gil Brandt.

Schramm controls the day-to-day operations of the club. He was named President in 1966, retaining the title of General Manager.

Brandt, who directs the Cowboys' scouting operation, was named Vice President for Personnel Development in 1971. He assumed additional duties, including the signing of all veteran players, when Al Ward left the Cowboys in early 1975 to become General Manager of the New York Jets.

Schramm, a graduate of the University of Texas, joined the Los Angeles Rams as publicity director in 1947. In a 10-year career with the Rams he rose to General Manager.

Tex left the Rams in 1957 to join CBS as Assistant Director of Sports and was there when brought to Dallas by Murchison.

Aside from the development of the Cowboys, Schramm's foremost achievements have included his work with scouting systems, both with the Rams and Cowboys, and the merger of the NFL and AFL. Schramm and Kansas City Chiefs owner Lamar Hunt played the major roles in the merger.

Brandt pioneered many of the scouting techniques used by most clubs today. He may have been the first to look seriously at basketball players and trackmen as prospective NFL stars.

A native of Milwaukee and a graduate of the University of Wisconsin, Gil was a part-time scout with the Rams (and a baby photographer in Milwaukee) when he showed the flair for discovering talent that led him to Dallas.



# THE COACH

"You've got to pay an awful price to win," says Tom Landry. "You've got to pay the price to get ready to win.

"If you're not willing, you lose."

The 1974 season was not a happy time for Landry, his coaching staff and his team. After a record eight consecutive years in the playoffs and six straight seasons of 10 or more victories, the Cowboys fell to 8-6 and failed to qualify for post-season play.

"Maybe the feeling of being successful too long will tend to make people average pretty quickly," said the only head coach in Cowboys history. "Maybe you have to see how it feels to be down before you can come back again.

"The only value of a season like ours comes if the team becomes more hungry than it was the year before. We didn't have a losing season, but we were out of the playoffs and out of the money.

"If that means enough to the players, they'll come back."

Landry, despite all of his team's successes, knows full well how it feels to be down and hungry. The first edition of the Cowboys, in

1960, finished 0-11-1. The team didn't finish above .500 until 1966 when the string of playoff appearances began.

Beginning with that 1966 campaign, and heading into the '75 season, the Landry-Dallas record was 91-33-2. His 15-year career record of 116-86-6 placed Tom ninth among the NFL's all-time winningest coaches and third among the active coaches.

One of his players, defensive end Larry Cole, has been observing

Landry since 1968 and has this to say:

"People see Tom in a press conference or on the sidelines and think he's unemotional. Really, he's an emotional guy who is able to control it.

"Get him in a situation like the week ahead of a really big game and you see his competitive spirit come out. It's interesting to see the fighter in him that emerges. He's smiling more, mainly, having fun in a competitive way."

For Landry, the fun is in the competition.

"The world doesn't stop when you lose," he says. "You must think about the good things that have happened to you. You must look ahead. The only way a person can really become strong is to have setbacks.

"But if you think winning is not too important, then you are not willing to pay the price to win. This game is played with the heart."

Tom was born in Mission, Tex., on Sept. 11, 1924. He was an All-Regional fullback at Mission High before enrolling at the University of Texas.

After one semester at Texas, Landry went into the Air Corps and flew 30 B-17 missions over Germany with the Eighth Air Force.

Following his discharge as a 1st Lieutenant in November of 1945, Tom returned to Texas where he earned All-Southwest Conference honors as a junior and co-captained the Longhorns as a senior. Those Texas teams defeated Alabama in the 1948 Sugar Bowl and Georgia in the 1949 Orange Bowl.

Landry joined the old New York Yankees of the All-America Conference in 1949, moving to the Giants in 1950. He was a mainstay in the Giants' defensive backfield through 1955, the last two years as player-coach. He was All-Pro in 1954.

Retiring as a player following the 1955 season, Tom was the Giants' defensive coach through 1959. Giants Head Coach Jim Lee Howell called him "the best defensive coach in the business."

Tom and his wife Alicia, whom he met at Texas, have three children — Tom Jr., 25; Kitty, 22, and Lisa, 17.

Tom devotes much of his spare time to the Fellowship of Christian Athletes, and is serving as chairman of the Board of Trustees of the National FCA. He also has served as chairman of the State American Cancer Society, and as area chairman for the All-American Roundup of the Boy Scouts of America.

The coach has received honorary degrees from California Lutheran College (Doctor of Humane Letters), John Brown University (Doctor of Humanities) and Southwest Baptist College (Doctor of Laws).



		THE	LANDRY	YEARS			
YEAR	W	1	T	YEAR	W	L	т
1960	0	11	i i	*1968	12	2	0
1961	4	9	i	*1969	11	2	- 1
1962	5	8	Ti.	*1970	10	4	0
1963	4	10	Ó	*1971	11	3	0
1964	5	8	Ī	*1972	10	4	0
1945	7	7	Ó	*1973	10	4	0
*1966	10	3	ĭ	1974	8	6	0
*1967	9	5	Ó	TOTALS	116	86	6
*Qualified for Playoffs (		Super B	Bowl VI on				

### NFL'S TOP 10 WINNINGEST COACHES

COACH, TEAMS	w	1	т
1. GEORGE HALAS (40 years)	321	142	31
Chicago Bears ('20-'29, '33-'42, '46-'55, '58-'67)  2. CURLY LAMBEAU (33 years)	230	138	25
Green Bay ('21-'49), Chi. Cards ('50-'51), Wash, ('52-'53)	230	100	
3. PAUL BROWN (20 years)	155	95	6
Cleveland ('50-'62), Cincinnati ('68-'74) 4. STEVE OWEN (23 years)	150	100	17
New York Giants ('31-'53) 5. WEEB EWBANK (20 years)	130	129	7
Baltimore ('54-'62), New York Jets ('63-'73)  6. *DON SHULA (12 years)	128	35	5
Baltimore ('63'.69'), Miami ('70-'74) 7. HANK STRAM (15 years)	124	76	10
Dallas Texans ('60-'62), Kansas City ('63-'74)  8. SID GILLMAN (17 years)	123	93	7
Los Angeles ('55-'59), San Diego ('60-'69), Houston ('73-' 9. *TOM LANDRY (15 years) Dallas Cowboys ('60-'74)	116	86	6
<ol> <li>BUDDY PARKER (15 years)</li> <li>Chi. Cards ('49), Detroit ('51-'56), Pittsburgh ('57-'64)</li> </ol>	102	75	8
*Active in 1975.			

# THE STAFF









ALLEN

DITKA

HUGHES

MYERS

### **ERMAL ALLEN, Special Assistant**

Allen is the "inside man" on the Dallas coaching staff, heading the Cowboys' Research and Development Department in its study and evaluation of all players and teams in the NFL.

Ermal quarterbacked the University of Kentucky from 1939 through 1941 and played on the Fort Benning and Army All-Star teams during World War II. After the war he spent one year in the old All-America Conference as a Cleveland Browns defensive back in 1947.

Allen returned to his alma mater in 1948 and remained there as an assistant coach for 14 years under Paul Bryant ('48-'53) and Blanton Collier ('54-'61). He joined the Cowboys in 1962 and, along with Offensive Coordinator Jim Myers, is a senior member of Tom Landry's staff.

Ermal, born on Christmas Day, 1920, is the best golfer in the Cowboys organization. He is a two-time Kentucky Amateur champion, defeating Bobby Nichols in 1955 and Frank Beard in 1958.

Ermal and his wife Allie have a son, two daughters and five grandchildren.

### MIKE DITKA, Special Teams • Tight Ends

Ditka joined the Cowboys staff in 1973 after 12 years in the NFL, the last four of them with Dallas.

Everybody's All-America at the University of Pittsburgh, Mike became the prototype of the modern tight end after the Chicago Bears drafted him No. 1 in 1961. His career totals show 427 receptions for 5,913 yards and 43 touchdowns.

The Aliquippa, Pa., native (10/18/39) always was noted for his aggressiveness on the field, and he admits that attitude carries over into his coaching.

Mike has three sons and a daughter.

### ED HUGHES, Quarterbacks • Wide Receivers

When Tom Landry named Hughes offensive backfield coach in 1973, it marked a reunion for the two. Landry coached Hughes from 1956 through 1958 when Ed played cornerback for the New York Giants.

### HUGHES. Cont.

Hughes is the most experienced pro coach on Landry's staff. He was with the Dallas Texans (1960-62), the Denver Broncos (1963), the Washington Redskins (1964-67) and the San Francisco 49ers (1968-70) before becoming head coach of the Houston Oilers for the 1971 season. He was with the St. Louis Cardinals in "72.

Ed played offensive and defensive halfback at Tulsa and was drafted by the Los Angeles Rams in 1954. He spent two seasons with the Rams before moving to the Giants in '56.

A native of Buffalo, N. Y. (10/23/27), Ed and his wife Nancv have four daughters and a son.

### JIM MYERS. Offensive Coordinator • Offensive Line

Jim is in his 14th season with the Cowboys, joining Tom Landry's staff in 1962 after head coaching stints at Iowa State and Texas A&M.

Concentrating on the offensive line, Myers' tutelage has paid off in All-Pro recognition for tackles Rayfield Wright and Ralph Neely and guards John Niland and Blaine Nye.

Myers is a native of Madison, W. Va. (11/12/21), who was a standout lineman at Tennessee in 1941-42 and at Duke in the Marine V-12 program in 1943.

Jim was an assistant coach at Wofford College, Vanderbilt and UCLA before becoming a head coach. He and his wife Carolyn have three daughters and four grandchildren.

### **DAN REEVES, Offensive Backs**

After a year in private business in Dallas, Dan returned in 1974 to the organization where he was a talented and popular mainstay for eight years.

Reeves was a Cowboy running back for seven seasons (1965-71) and, despite a series of knee injuries, rose to the fifth spot among all-time Dallas rushing leaders. He was a player-coach in '70 and '71 and coached the offensive backfield in 1972.

Dan is a native of Rome, Ga., (1/19/44) who quarterbacked South Carolina for three years. He signed with the Cowboys as a free agent in 1965.

Dan and his wife Pam have two daughters and a son.

### ALVIN ROY, Conditioning

Alvin joined the staff in 1973 after earlier stints with the San Diego Chargers and Kansas City Chiefs. The Cowboys feel it is no coincidence that while following Roy's conditioning program they outscored opponents 122-59 in the fourth quarter in 1973 and 96-29 in the fourth quarter in 1974.

Alvin trained or managed several weightlifting teams in international competition, including the American team which won the 1952 Olympics in Helsinki.











REEVES

ROY

STALLINGS

STAUTNER

TUBBS

#### ROY, Cont.

A native of Baton Rouge, La., (4/20/20), Roy owns a health studio there and has had 2 TV shows on an NBC outlet for 15 years. He has two daughters, Astrid and Jo Ann.

### GENE STALLINGS, Defensive Backfield

Gene returned to full-time duty as defensive backfield coach in '74 after doubling as coach of the special teams for the last half of the '73 season. His work with the special teams was credited with giving the Cowboys the boost they needed to reach the playoffs.

Stallings, in his fourth year with the club, is a Paris, Tex., native (3/2/35) who spent seven years as head coach at Texas A&M.

He was an All-Southwest Conference end at A&M under Paul Bryant and was a tri-captain on Bryant's undefeated 1956 team. After one season as student assistant at A&M, Gene moved with Bryant to Alabama and was assistant head coach there when the chance came to return to his alma mater in 1965.

Gene and his wife Ruth Ann have four daughters and a son.

### ERNIE STAUTNER, Defensive Coordinator • Defensive Line

Since Ernie joined the Dallas staff in 1966, the Cowboys have led their league or conference in rushing defense six out of nine years. The "Doomsday Defense" began to assert itself almost from the day Stautner arrived on the scene.

A star defensive tackle with the Pittsburgh Steelers for 15 years, despite being "only" 6-0 and 235 pounds, Ernie was voted into the Pro Football Hall of Fame immediately upon becoming eligible in 1970. He played in nine Pro Bowl games.

Ernie is a native of Calm, Bavaria (4/2/25), who grew up in Albany, N. Y. After serving in the Marine Corps from 1943 through 1946 he was a football star at Boston College.

Ernie has a son and two daughters.

### **JERRY TUBBS, Linebackers**

Jerry is the only "original" Cowboy player still with the organization. He came to the club in 1960 as a middle linebacker and played in Dallas for eight years before joining the coaching staff in 1968.

Born in Breckenridge, Tex., on Jan. 23, 1935, Jerry was an All-

### TUBBS, Cont.

America center-linebacker for the 1954-56 Oklahoma teams that never lost a game. He received the Walter Camp Award as the nation's outstanding player in '56.

Jerry was the No. 1 draft choice of the Chicago Cardinals in 1957 and also played for the San Francisco 49ers before settling in Dallas in '60.

Jerry and his wife Marlene have a son and a daughter.

### DON COCHREN, Trainer

Don is in his 11th season with the Cowboys, joining the club in 1965 after experience in college, military and Canadian football training.

A graduate of Purdue, Don earned his physical therapy certificate at Pennsylvania. The 43-year-old Cochren spent two years as trainer at Case Institute in Cleveland, four years with the Toronto Argonauts and two years as a physical therapy officer in the Air Force.

Don and his wife Imogene have two daughters and two sons.

### KEN LOCKER, Assistant Trainer

Locker is in his third season as assistant trainer after serving from 1969 through 1972 in the North Texas State University athletic department.

Ken, 23, was an assistant trainer at North Texas and also put in some time as interim head trainer when the Eagles' Skip Cox left to become Baylor's trainer. During the past off-season he was trainer for World Championship Tennis.

## **BUCK BUCHANAN, Equipment Manager**

Buchanan joined the Cowboys in 1973 after 20 years in the Air Force, with most of that time spent supervising and maintaining military athletic programs.

For four years, SMSgt. Buchanan was Non-Commissioned Officer in Charge of Athletics and Programs at the U. S. Air Force Academy Prep School in Colorado Springs. He was awarded the Bronze Star for his performance during a 1968-69 tour of duty in Thailand.

Buck, 42, and his wife Geraldine have a son and daughter.

## A Champion in Waiting

The Dallas Cowboys' 1974 highlight film, "A Champion in Waiting," is available free of charge to groups wishing to show it. The 30-minute, 16mm sound and color movie was produced by NFL Films and narrated by John Facenda. To reserve a copy of the film, call the Cowboys Executive Offices at 214/369-8000.

THE



PLAYERS



## Jim Arneson • 64

CENTER-GUARD • ARIZONA • 3rd YEAR HT: 6-3 • WT: 252 • BORN: 1/7/51 • (D-12 FOR '73)

PRO: Arneson may have saved the day for the Cowboys in 1974's "miracle" 24-23 victory over the Redskins. Playing guard, he was stunned on the play just before Clint Longley's game-

winning pass to Drew Pearson. Jim was on his hands and knees several yards behind the line of scrimmage as the Cowboys, with no timeouts left, started to line up. Somehow, Arneson made it to his position, Walt Garrison told him who to block, and Longley completed the pass. Jim played in all 14 games, seeing action on the special teams and at guard and center.

COLLEGE: Jim was an All-Conference selection at Arizona, where his older brother Mark, now with the St. Louis Cardinals, was an All-America linebacker.

PERSONAL: Jim, his wife Terry and son Ryan Anthony (5/6/75) live in Dallas where in the past off-season he worked for the Olin-American Construction Co. Jim also is active in the Fellowship of Christian Athletes.

# ARNESON'S COWBOYS RECORDS Opponents' Fumble Recoveries

Year No. Yds. Avg. Long TD 1973 I 0 0.0 0 0



# Hise Austin • 27

CORNERBACK • PRAIRIE VIEW • 2nd YEAR HT: 6-3 • WT: 205 • BORN: 9/8/50 • (FA FOR '75)

PRO: Austin played nine games with the Green Bay Packers in 1973 after being drafted in the eighth round. In 1974, he was with Portland in the World Football League and Cowboys

scouts regarded him as "the best defensive back in the WFL." Tom Landry said Austin would battle Benny Barnes and Mark Washington for the starting left cornerback spot this season.

COLLEGE: In addition to his football activities, Hise was a star track man at Prairie View A&M where he anchored the mile relay team to an NCAA record.

PERSONAL: A native of Houston, Hise and his wife Pamela still make that city their off-season home.

# Benny Barnes • 31

CORNERBACK • STANFORD • 4th YEAR HT: 6-1 • WT: 185 • BORN: 3/3/51 • (FA FOR '72)

PRO: Barnes had moved into the starting left cornerback position late last season when he broke an ankle vs. Cleveland in game No. 13. Benny recovered completely from that setback, and was



ready to battle for his spot again this year. "Barnes is the best technique man we have at the left corner," says Tom Landry. A safety in college, Benny says, "I feel comfortable at safety. But the cornerback position is the greatest challenge. It takes confidence that you can handle it before you can even start to play there. I think I've got the confidence now." The versatile Barnes captained the Cowboys special teams in '74, and caught a 37-yard pass from Duane Carrell on a fake punt against the Redskins.

COLLEGE: Benny started 24 consecutive games at Stanford and played on two Rose Bowl winners under Denver Broncos Coach John Ralston. Barnes was an All-Coast selection at free safety, but was not drafted and signed with the Cowboys as a free agent.

PERSONAL: A native of Lufkin, Tex., Benny and his wife Joyce live in Milpitas, Calif.

#### BARNES' COWBOYS RECORDS

	Re	ceiving				С	ppone	ents' F	umble	Recov	eries	
Year 1974	No.	Yds. Avg 37 37.0	Long	TD 0		fear 974		No.	Yds.	Avg. 0.0	Long 0	TD 0
			P	ass In	tercep	tions						
		Year 1973	************	No.	Yds.	Avg.	Long	TD				

Duane Carrell • 10

PUNTER • FLORIDA STATE • 2nd YEAR HT: 5-10 • WT: 185 • BORN: 10/3/49 • (FA FOR '74)

PRO: Carrell was signed as a free agent after the seventh game of the '74 season, and promptly put the Cowboys' punting game in shape. In his first game, a 17-14 victory over the



St. Louis Cardinals, Duane averaged 41 yards on eight punts with three of them going out of bounds or being downed inside the 10-yard line. He was named the game's Most Valuable Player. "I thought he was fantastic," said Tom Landry. Carrell was the punter for the Jacksonville Sharks in the World Football League, and when that team folded the Cowboys latched onto him. A solid athlete, Carrell surprised the Washington Redskins with a 37-yard pass to Benny Barnes on a fake punt.

#### CARRELL, Cont.

COLLEGE: A 1971 graduate of Florida State, Duane was a punter-placekicker for the Seminoles.

PERSONAL: Duane is a native of Washington, D. C., who persisted in his pursuit of a pro football career despite unsuccessful trials with the Redskins and Cardinals. He and his bride Gloria live in Dallas where Duane spent the off-season as Sports Director for the Richardson YMCA.

	CARREL	r.2 C	OWBO	S REC	ORDS			
		- 1	Punting					
	Year 1974	No. 40	Yds. 1591	Avg. 39.8	Long 59	Blk.		
<b>#</b> .	Comp.		Passing (ds. 37	Pc:		Int.	Avg. Gn. 37.0	<b>TD</b> 0



Year 1974

# Larry Cole • 63

DEF. END - DEF. TACKLE • HAWAII 8th YEAR HT: 6-5 • WT: 250 • BORN: 11/15/46 • (D-16 FOR '68)

PRO: With Bob Lilly's retirement a possibility, the Cowboys entered training camp '75 prepared to move Cole to tackle. Larry, facing that eventuality, said: "I haven't played that much

tackle, but I understand the position. I see plays there I could make. As far as distance to the passer, even though there's more traffic, it is shorter. Considering the circumstances, I don't have any qualms about it." Although he's been a starter since his rookie season in 1968 and won't be 30 until 1976, widespread recognition has escaped Cole. "Washington is the only place we play where I get completely broad when introduced," he says. "Other places, maybe I get a scattering of boos. But there, it's unanimous. I can't tell you how satisfied I feel about being an anti-hero." Larry didn't mention he scored three touchdowns against the Redskins in his first two seasons.

COLLEGE: Larry, captain of Hawaii's first winning football team in nearly 50 years, was the first player from his school ever drafted by an NFL club.

PERSONAL: Larry and Linda Cole and their children, Michael (11/3/70) and Christina (3/18/73) live in suburban Bedford where Larry Cole Builders is headquartered. Larry is a native of Granite Falls, Minn.

#### COLE'S COWBOYS RECORDS

Pas	ss In	tercep	tions			Opponents' Fumble Recoveries							
Year 1968 1969 TOTALS	No.             	Yds. 5 41 46	5.0 41.0 23.0	5 41 41	TD I I 2	Year 1968 1969 1971 1972 1973 TOTALS	No. 2 4 1 3 12		Avg. 10.5 3.5 5.0 0.0 2.7 4.7		TD 0 0 0		

# Doug Dennison • 21

RUNNING BACK • KUTZTOWN STATE • 2nd YEAR HT: 6-0 • WT: 195 • BORN: 12/18/51 • (FA FOR '74)

PRO: "Doug is explosive, a reckless type of football player," said Tom Landry, looking ahead to the '75 season. "He definitely will challenge Charles Young for the starting tailback position."



Dennison was a most pleasant surprise for the Cowboys in '74 after signing as a free agent out of little Kutztown State. A knee injury that required surgery after the third game of his senior season was the major reason Doug was passed up in the draft. But he moved to Dallas in the spring to work out with the veterans, caught the coaches' attention and continued to show great promise through training camp. Despite only 16 carries in '74, Dennison scored four touchdowns. He accelerated his off-season program last spring and found himself in solid contention for a starting job.

COLLEGE: A versatile athlete, Doug was a busy man on the Kutztown track team in addition to his football exploits. He set school records in the triple jump (47 feet) and the long jump (23 feet).

PERSONAL: Doug, his wife Susan and children Aaron (8/11/72) and DeMarcus (9/30/74) live in his hometown of Lancaster, Pa.

#### **DENNISON'S COWBOYS RECORDS**

	R	ushing							Re	ceiving	1		
Year 1974	Att. 16	Yds.	Avg. 3.3	Long 14	TD 4		<b>Ye</b> ar 1974		No.	Yds.	Avg.	Long 13	TD 0
					Kicko	ff Retu	irns						
		Υ .	ear		No.	Yds.	Avg.	Long	TD				
		1	974		3	54	18.0	27	0				

# Billy Joe DuPree • 89

TIGHT END • MICHIGAN STATE • 3rd YEAR HT: 6-4 • WT: 228 • BORN: 3/7/50 • (D-1 FOR '73)

PRO: Tom Landry sums up DuPree's story this way: "Billy Joe came on exceptionally well last year. He's an excellent target, a tremendous competitor who works hard all the time and gives



you everything he's got. I can't see anybody beating him out." The second half of the season was especially productive for the big, fast tight end. Through seven games he had nine catches for 106 yards and no touchdowns. In the last seven games he caught 20 passes for 360 yards and four touchdowns. "He went out of sight the second half of the season," says teammate Drew Pearson. "They couldn't stop him." The team record for catches by a tight end is 30, set by Mike Ditka in 1971, and DuPree grabbed 29 in each of his first two seasons. "I judge my performance primarily on how I block," says

#### DuPREE, Cont.

Billy Joe. "If the ball is thrown to me, I'll catch it." Both Landry and Roger Staubach see a brilliant future for DuPree. "He's as good a target downfield as any tight end in football," says Landry. "I've said before," says Staubach, "that once he gets his techniques down he'll be unstoppable. He's just about there now."

COLLEGE: Playing in a run-oriented offense at Michigan State, DuPree caught 60 passes in three varsity seasons for 1,222 yards and six touchdowns before being drafted in the first round by the Cowboys in '73. He played one season of varsity basketball for the Spartans.

PERSONAL: Billy Joe, his wife Marsha and son Shon (10/27/72) live in Dallas, and he organized a very active Cowboys basketball team during the past off-season. He also was a salesman for Cullum & Boren Sporting Goods and worked with the Big Brothers of America. Billy Joe grew up in Monroe, La., where he was a football and basketball star in high school.

			Du	PREE'	s co	WBOYS RECORDS					
		ceiving		2		N SOMEONIA	R	ushing			
Year	No.	Yds.	Avg.	Long	TD	Year	Att.		A	Long	TD
1973	29	392	13.5	40	5	1973	AII.	i as.	Avg.	Long	. 0
1974	29	466	16.1	42	4	1974	4	42	1.0	20	ő
TOTALS	58	858	14.8	42	9	TOTALS	7	43 45	10.8	20	ŏ
			0	ppone	nts' F	umble Recoveries	0	45	7.5	20	
			ear		No.	Yds. Avg. Long	TD				
		- 1	973		I	0 0.0 0	0				



# Dave Edwards • 52

LINEBACKER • AUBURN • 13th YEAR HT: 6-1 • WT: 225 • BORN: 12/14/39 • (FA FOR '63)

PRO: No one gave Edwards much of a chance to make the Cowboys squad in 1962 when he arrived in camp as a free agent receiver from Auburn. Sure enough, he didn't. But he came

back in 1963, was switched to linebacker and stuck. Two years later he was a starter and no one has been able to move Dave out of there since. "Edwards has been a fixture at strongside linebacker for a long time," said Tom Landry when discussing his lineup for 1975. "It's going to take a pretty good effort by someone to beat him out." The challengers come and go, and when the dust clears there's Edwards doing his job. He is a competitor. "Unless you want to lead a miserable life," says Dave, "you better win. If you don't, every time you go in a coffee shop, every time you go in a store, every time you go outside, people ask you, 'What happened?' The only thing that's satisfactory is to win. That's just cold facts." Linebackers Coach Jerry Tubbs says, "The thing about Dave is that I don't remember his playing a bad game in a big game. He's a winner." Defensive Coordinator Ernie Stautner: "The best thing you can say about Edwards is that he's a pro. He plays hurt and he still does an outstanding job. That's what a pro is."

#### EDWARDS, Cont.

COLLEGE: Dave was an All-Southeastern Conference receiver for Auburn at the same time linebacking partner Lee Roy Jordan was starring at Alabama.

PERSONAL: During the off-season, Dave is a factory representative for Hydro-Ax Southwest Co., a Dallas-based manufacturer of heavy equipment. He and his wife Gail live in Dallas with sons Chris (4/11/69) and Michael (10/6/70). Dave is a native of Columbia, Ala., who grew up in Abbeville, Ala.

#### EDWARDS' COWBOYS RECORDS

	Opponent	s' Fi	umble	Recov	eries			Pas	s In	ercep	tions		
Year		No.	Yds.	Avg.	Long	TD	Year		No.	Yds.	Avg.	Long	TD
1963	*************	- 1	0	0.0	0	0	1963		1	17	17.0	17	0
1965	**************	2	0	0.0	0	0	1964		- 1	1	1.0	1	0
1966		2	23	11.5	19	0	1965		2	0	0.0	0	0
1967		3	0	0.0	0	0	1966		- 1	12	12.0	12	0
1971		2	5	2.5	5	0	1967		3	34	11.3	26	1
1972		- 1	10	10.0	10	0	1969		1	0	0.0	0	0
1973		2	0	0.0	0	0	1970		2	2	1.0	2	0
1974		2	0	0.0	0	0	1971		2	0	0.0	0	0
TOTA	LS	15	38	2.5	19	0	TOTAL	S	13	66	5.1	26	Ĭ.

# John Fitzgerald • 62

CENTER • BOSTON COLLEGE • 5th YEAR
HT: 6-5 • WT: 255 • BORN: 4/16/48 • (D-4 FOR '70)

PRO: Fitz played the entire 1974 season with an injured knee and an injured elbow, but missed only one early game and kept his starting job all the rest of the way. Though off-season surgery



repaired the damage, rehabilitating two areas is a long and painful process. "At first," said Conditioning Coach Alvin Roy, "I wasn't sure how long it would take him. But Fitz has it in here (tapping his chest). If it can be done he'll do it." Tom Landry sees a bright future for Fitzgerald: "His size and mobility eventually will make him one of the top centers in the league." Says Fitz, "I look on both sides of me and see All-Pros. It does nothing but inspire me. When you play with the best you have to keep up, and there's no way I'm not going to do it."

COLLEGE: John was a tackle at Boston College (the alma mater of Defensive Coordinator Ernie Stautner) and spent his first year with the Cowboys on the taxi squad learning the other offensive line positions.

**PERSONAL:** A native of Southbridge, Mass., Fitz lives in Dallas with his wife Sue and son Brendon (1/25/73). John was active in coordinating the 1975 Big Brothers Celebrity Golf Tournament in nearby Arlington, Tex.

### FITZGERALD'S COWBOYS RECORDS

Opponents' Fumble Recoveries
Year No. Yds. Avg. Long TD
1973 I 0 0.0 0 0



### Toni Fritsch • 15

KICKER • VIENNA, AUSTRIA • 4th YEAR HT: 5-7 • WT: 195 • BORN: 7/10/45 • (FA FOR '71)

PRO: Fritsch missed the entire 1974 season after a knee injury suffered at New Orleans in a pre-season game required surgery. He worked hard at rehabilitating the knee (the non-kicking

left knee) and by the spring of '75 rated himself 100 per cent fit. "I know I'll be back," he said. "Same Toni Fritsch, maybe better than I was. I have willpower. I have a lot of things to do for the Cowboys. I have to come back." A healthy Fritsch is a major weapon in the Cowboys' attack. Toni owns club records for most field goals in a season (21 in 1972) and longest field goal (54 yards). In his first three years with the club he was 81-for-81 on extra point attempts and 44-for-72 on field goal attempts, including 31 of 32 from 30 yards and closer. His lone miss from that distance was blocked. As he looked ahead to the battle to regain his job, Fritsch reminded observers what he had said before about such challenges. "Listen, every year they get a lot of kickers. But I stay quiet. I kick my footballs. When somebody is better, OK, he can have the job. But before that, he has to be better. I don't get nervous."

PERSONAL: Toni starred in Austrian professional soccer for eight years before a Cowboys scouting delegation signed him in Vienna in the spring of 1971. That summer, he kicked a field goal in the first American football game he had seen. Toni, his wife Sonja and their children Hans (9/11/65) and Melissa Alexandra (6/15/72) live in Dallas, while Toni retains business interests in Vienna.

### FRITSCH'S COWBOYS RECORDS

		scoring		
Year	TD	PAT	FG	PTS
1971	0	2-2	5-8	17
1972	0	36-36	21-36	99
1973	0	43-43	18-28	97
TOTALS	0	81-81	44-72	213



# Jean Fugett • 84

TIGHT END • AMHERST • 4th YEAR HT: 6-3 • WT: 226 • BORN: 12/16/51 • (D-13 FOR '72)

PRO: Fugett lost out in his battle with Billy Joe DuPree for the starting tight end job in 1974, but promised to be back in the thick of things in '75. "If you're not going to do something right,"

Jean says, "if you're not going to pay the price, then why play? You can say, 'I'm a veteran, they can't cut me. The most they can do is put me on the bench but I'll still be making money.' What if a car-

#### FUGETT, Cont.


penter felt that way? Your house would fall down." Jean can get deep (four touchdowns in just 20 career catches) and at one time there was thought given to moving him to wide receiver. "Fugett has great ability," says Tom Landry.

COLLEGE: Jean earned Little All-America honors at Amherst. He was only 20 when he graduated and didn't turn 21 until Dec. 16 of his rookie year with the Cowboys.

PERSONAL: Jean and his wife Anne live in Dallas where he is a disc jockey for Radio KERA-FM. Jean, the Cowboys' Player Representative, is a native of Baltimore and worked summers during college in the editorial offices of the Sun. His name is pronounced FEW-get.

#### FUGETT'S COWBOYS RECORDS

	Re	ceiving	1			Rushing						
Year	No.	Yds.	Avg.	Long	TD	Year	No.	Yds.	Ava.	Long	TD	
1972	7	94	13.4	29	0	1972	3	2	0.7	9	0	
1973	9	168	18.7	48	3	1973	- 1	34	34.0	34	0	
1974	4	60	15.0	24	1	TOTALS	4	36	9.0	34	0	
TOTALS	20	322	16.1	48	4					100000	-	
	Kicko	ff Retu	ırns			Орро	nents' F	umble	Recov	eries		
Year	No.	Yds.	Avg.	Long	TD	Year	No.		Avg.		TD	
1972	1	0	0.0	0	0	1972	1	0	0.0	0	0	





### Walt Garrison • 32

RUNNING BACK • OKLAHOMA STATE • 10th YEAR HT: 6-0 • WT: 205 • BORN: 7/23/44 • (D-5 FOR '66)

PRO: Garrison suffered his first serious injury on June 19 while pursuing his off-season career as a rodeo cowboy. He was riding in a steer wrestling exhibition at the National Inter-

collegiate Rodeo Championships at Montana State in Bozeman when he and the steer got tangled up. On June 21, back in Dallas, Walt underwent surgery for torn ligaments in his left knee. The prognosis: six weeks in a cast and a minimum of three months before he could return to action on the football field. Three days later, Garrison left the hospital on his own and a week later he was at the Cowboys practice field, whittling and trading stories, his cast propped up on a chair. The injury caused Tom Landry to revise his thinking about training camp and the pre-season. Although Robert Newhouse was expected to seriously challenge Garrison for the starting fullback job, Walt had figured heavily in the plans no matter what happened. "We feel Walt can still play solid football for us," Landry had said. "Whether he plays regularly again this year, or whether we use him in in-and-out situations, he will contribute to our team and will be a good leader." Garrison is the Cowboys' No. 3 all-time rusher and No. 4 all-time receiver, a smart, tough player at his best in the clutch.

COLLEGE: Walt was a two-time All-Big Eight fullback at Oklahoma State.

PERSONAL: A native of Lewisville, Tex., Walt lives in Dallas with his wife Pam and sons Philip Martin (6/5/69) and Carl Benton (1/2/74). In addition to his rodeoing, Walt is an accomplished whittler of intricately designed objects, animals, etc. "One time I was heading for an airplane," he says, "with 17 whittling knives in my bag. I was worried about the scanner picking 'em up and getting stopped, but they were going through OK and my western belt buckle set off the buzzer. It like to took us forever to get all that straightened out."

			GAR	RISON	1,2 COM	BOYS RECORI	os				
		ushing					10,000	ceiving			
Year	Att.	Yds.	Ava.	Long	TD	Year					TD
1966	16	62	3.9	13	- 7	1966	NO.	Yds.		Long	TD
1967	24	146					2	18	9.0	17	0
1010			6.1	26	0	1967	2	17	8.5	14	0
	45	271	6.0	22	5	1968	. 7	111	15.9	53	0
	176	818	4.6	21	2	1969		131	10.1	25	o
	126	507	4.0	18	3	1970		205	9.8	36	3
1971	127	429	3.4	34	ī	1071					4
1972	167	784	4.7	41	ż	1072		396	9.9	36	- 1
1973	105	440	4.2	33	,	1070		390	10.5	26	3
1974	113				6	1973	26	273	10.5	53	2
TOTA		429	3.8	18	5	1974	34	253	7.4	30	- 1
IOIA	LS 899	3886	4.3	41	30	TOTALS	182	1794	9.9	53	Q
					Kickoff I	Returns				33	
Year	No.	Yds.	Ava	Long		10223000					
1966	20					1969	I	2	2.0	2	0
1967			22.3	35	0	TOTALS	41	813	19.8	36	0
1707	20	366	18.3	36	0						-
					Passi	ng					
Year		AH.	Com	D.	Yds.	Pct.	1.	ıt.	A		TD
1973	22/22/2008/15 19 19	1	0	(#1200)	0	0.0			Avg.		TD
					•	0.0	(	1	0.0	1	0

### Cornell Green • 34

SAFETY • UTAH STATE • 14th YEAR HT: 6-3 • WT: 212 • BORN: 2/10/40 • (FA FOR '62)

PRO: When it comes time to pick an All-Time All-Cowboys team, the selectors will have a difficult time not choosing Green at two positions. He was a four-time All-Pro at left corner-



back, switched to strong safety in 1970 and two seasons later played in the Pro Bowl at his new position. Heading into the '75 season he had played in 182 consecutive games, never missing one since signing as a free agent basketball player in 1962. Cornell's experience is invaluable to young Cowboys trying to learn Tom Landry's intricate defense. "One thing it took me a while to learn," Green says, "is that in our defense you don't chase the ball. Just stay in your area, and if everybody does their job, the ball will come back to you. Saved me a lot of steps in 13 years." Landry has so much confidence in Cornell's ability and savvy that he was considering Green as the possible answer at weakside linebacker for 1975 before it was learned D. D. Lewis was returning. Positive thinking is Cornell's trademark. "I'venever been beaten," he once told a reporter. "Never?" said the astonished sportswriter. "Well, maybe once or twice," said Green. "But I talk myself out of it before I get off the field."

COLLEGE: Cornell averaged more than 20 points a game in his three varsity basketball seasons at Utah State. He was a three-time All-Skyline Conference choice and an All-America as a sophomore.

PERSONAL: Cornell, his wife Betty and sons Randy (9/11/62) and Ronney (3/7/67) live in Dallas where he has spent five off-seasons working in the Cowboys' scouting department. Cornell was born in Oklahoma City and grew up in Richmond, Calif., where he was an all-star football fullback and basketball player in high school. One of his four brothers, Pumpsie, was a major league baseball player.

#### GREEN'S COWBOYS RECORDS

	Pa	ss In	tercep	tions			Opponents' Fumble Recoveries	
Year		No.	Yds.	Avg.	Long	TD	Year No. Yds. Avg. Long	TD
1963		7	211	30.1	55	0	1963 1 20 20.0 20	1
1965		. 3	49	16.3	43	0	1965 2 9 4.5 5	1
1966		4	88	22.0	41	1	1966 1 0 0.0 0	0
1967		7	52	7.4	28	0	1970 1 0 0.0 0	0
1968		4	74	18.5	55	1	1974 1 0 0.0 0	0
1969		2	0	0.0	0	0	TOTALS 6 29 4.8 20	2
1970		1	59	59.0	59	0	Kickoff Returns	
1972	**************	2	10	8.0	12	0		TD
1974		2	2	1.0	2	ñ	1969 2 0 0.0 0	0
TOTA	15	34	552	16.2	59	2	1971 I O 0.0 O	0
	-	٠.	331		٠,	•	TOTALS 3 0 0.0 0	0



# Bill Gregory • 77


DEFENSIVE TACKLE • WISCONSIN • 5th YEAR HT: 6-5 • WT: 252 • BORN: 12/14/49 • (D-3 FOR '71)

PRO: "Gregory is not a placid kind of player," says Defensive Coordinator Ernie Stautner. "He belts them around. Also, he's invaluable to us because he can play any position on the line

and he has the ability to be a starter." The possibility of Bob Lilly retiring had the coaching staff, prior to the 1975 campaign, envisioning a battle between Gregory and veteran defensive end Larry Cole for the starting right tackle job. "Bill has played well for us," says Landry. "He's a good pursuit man, a good hustle man." Gregory's biggest moments with the Cowboys have come when Lilly was injured and Bill had to step in, as he did against the Redskins in Washington last year. "Basically," he says, "my style is if there's a tackle to be made, I want to make it. I'd like to make every tackle in the game."

COLLEGE: Bill was captain of the Wisconsin football team for two seasons and was an All-Big Ten choice as a senior.

PERSONAL: Bill, his wife Bonnie and their son William Penn Gregory III (3/3/73) live in Dallas where he spent the off-season as a counselor at Spruce High School. Bill is a native of Galveston, Tex., and grew up in LeMarque, Tex.



### Cliff Harris • 43

SAFETY • OUACHITA BAPTIST • 6th YEAR HT: 6-1 • WT: 190 • BORN: 11/12/48 • (FA FOR '70)

PRO: "Cliff Harris was our best football player on defense in 1974," says Tom Landry. "I'm talking about consistency, a guy playing well every week. He's a very aggressive player.



He makes as many tackles as anybody on our team." Harris' performance in '74 earned him his first trip to the Pro Bowl and All-NFC honors, and Landry believes the best is yet to come. "I think Cliff will continue to improve, and as he does there will be no better free safety in the league." Harris is known as a violent hitter. He once described those on-field collisions as "exuberating." Teammate Golden Richards last season presented Cliff with a yellow crash helmet featuring a siren and a flashing red light on top. "I just want to know when Cliff is coming my way in practice," said Richards. Says Harris, "Many of those backs will outweigh me 20-30 pounds. What I try to do is find a spot — about their numbers — and hit that spot with all the force I have. If I just grab somebody around the shoulder pads and throw them down they won't even know I'm around." Cliff has been the starting free safety since the first game of his rookie season.

COLLEGE: Ignored in the 1970 draft, Harris was signed as a free agent by the Cowboys after they watched two films of him playing defensive back and returning punts. Ouachita (WASH-e-taw) Baptist College is in Arkadelphia, Ark.

PERSONAL: Cliff, who earned his BA in Math and Physics at Ouachita, spent the off-season working toward a Masters in Environmental Biology at Southern Methodist. He eventually hopes to work with government and industry in seeing that "progress doesn't upset the balance of nature." Cliff and his wife Linda live in Dallas. He's a native of Fayetteville, Ark.

#### HARRIS' COWBOYS RECORDS

0

Avg. Long TD

60

77

33.0

0.0

19/2	3	40	13.3	23	
1973	2	9	4.5	5	0
1974	3	8	2.7	8	0
TOTALS	12	123	10.3	60	0
K	icko	ff Ret			
Year 1	No.	Yds.	Avg.	Long	TD
1970	1.	22	22.0	22	0
1971	29	823	28.4	77	0
1972	26	615	23.7	44	0
1973	6	148	24.7	33	0

63 1622

Pass Interceptions

66

0

No. Yds.

Year

1970 ..... 2

TOTALS

2

	Opponent	s' l	Fumble	Recov	eries	
Year	8 752 1	No.	Yds.	Avg.	Long	TD
1970	************	. 3	31	10.3	31	0
1971		3	6	-2.0	6	0
1972	***************************************	2	13	6.5	13	0
1974		2	36	18.0	19	0
TOTA	LS	10	74	7.4	31	0

	Punt	Retur	ns		
Year	No.	Yds.	Avg.	Long	TD
1971	17	129	7.6	35	0
1972	19	78	4.1	21	0
1973	3	20	6.7	12	0
1974	26	193	7.4	19	0
TOTALS	65	420	6.5	35	0



### Efren Herrera • 1

KICKER • UCLA • 2nd YEAR HT: 5-9 • WT: 185 • BORN: 7/30/51 • (FA FOR '74)

PRO: The Cowboys signed Herrera after the third game of the '74 season when problems with their kicking game had reached the acute stage. He responded with a steady job the rest of the

way and his soccer-style kicks were the difference in victories over St. Louis (17-14), San Francisco (20-14) and Washington (24-23). "I don't think about the pressure on me," says Herrera, who was drafted in the seventh round by Detroit, then released just before the start of the '74 season. "What I worry about is what my team thinks about me. If they believe I'm doing a good job, then I'm happy." Says Tom Landry, "Efren impressed us very much with his competitiveness." Herrera was 33-for-33 on extra points and 8-for-13 on field goal attempts, including all six from 30 yards and closer. He also KO'd a St. Louis ballcarrier on a kickoff return.

COLLEGE: Herrera led the nation's colleges in kick-scoring in 1973 to cap a three-year varsity career at UCLA.

PERSONAL: Born in Guadalajara, Mexico, Efren (pronounced e-FREN) moved to California as a teen-ager. A bachelor, he spent the past off-season in Volinda, Calif.

### HERRERA'S COWBOYS RECORDS

		coring		
Year	TD	PAT	FG	Pts.
1974	0	33-33	8-13	57



## Bill Houston • 86

WIDE RECEIVER • JACKSON STATE • 2nd YEAR HT: 6-3 • WT: 208 • BORN: 8/22/51 • (FA FOR '74)

PRO: Houston was an unheralded free agent in '74, but after a couple of weeks the coaches were beginning to take notice. "When he gets in there with other people he usually comes out with

the ball," said Mike Ditka. "His effort is tremendous." Bill recalls that period: "A bunch of times I'd be crying on the field, sweat and tears coming out at the same time. I had made up my mind to quit, but I decided I'd stick it out until the next cut and then things started coming around. Here I am, still trying." Seeing limited duty after making the squad, Houston caught six passes for 72 yards but showed enough promise that Tom Landry expected him to be a solid backup man in '75.

COLLEGE: Cowboys scout Red Hickey recommended Bill even though his statistical totals at Jackson State were not overwhelming.

### HOUSTON, Cont.

He played tight end for two years at Northwest Junior College, switching to wide receiver at Jackson.

PERSONAL: Bill's parents preach in Baptist churches in the area around his Oxford, Miss., home town. He and his wife Vanessa spent the past off-season in Jackson, Miss.

#### HOUSTON'S COWBOYS RECORDS

Year No. Yds. Avg. Long TD 1974 6 72 12.0 19 0

## Ron Howard • 87

TIGHT END • SEATTLE • 2nd YEAR HT: 6-4 • WT: 225 • BORN: 3/3/51 • (FA FOR '74)

PRO: "A great competitor," is the way Tom Landry describes Howard. He came to the Cowboys in '74 as a free agent basketball player with no college football experience, but made the

no college football experience, but made the squad and was a valuable and fierce hitter on the specialty teams. "I like Ron's attitude," says Tight Ends and Special Teams Coach Mike Ditka. "He's a good learner and plays hurt without complaining at all. He's also smart enough to ask questions about something he doesn't understand." Says Howard, "I'll work as hard as I can, and we'll see what happens."

COLLEGE: Ron was a two-year starter at forward for the Seattle basketball team, turning down an offer to play pro basketball in

France and signing with the Cowboys.


PERSONAL: A native of Oakland, Calif., Ron was an All-America basketball player and All-Conference football tight end and defensive back at Pasco, Wash., High School. He's a bachelor.

# Ken Hutcherson • 59

LINEBACKER • LIVINGSTON STATE • 2nd YEAR HT: 6-0 • WT: 218 • BORN: 7/14/52 • (D-4 FOR '74)

PRO: Hutcherson was a standout on the Cowboys special teams as a rookie in '74, and he was expected to bid for a starting job at outside linebacker in '75. "Hutch gained five or 10 pounds, is

stronger now, and could develop into a very good football player," said Tom Landry. Ken tore cartilage in his knee during rookie orientation in the spring of '74, but overcame surgery to report to training camp on time. Assessing his own skills, Hutcherson says, "I have the problem of trying too hard. Sometimes I'll try so hard I'll make a mistake, I have to cool myself down."



### HUTCHERSON, Cont.

COLLEGE: Hutcherson was an NAIA All-America choice at Livingston State in Livingston, Ala. A co-captain, he twice was named to the Gulf South Conference all-league team and was Gulf South Defensive Player of the Year as a junior.

PERSONAL: Ken is a native of Anniston, Ala., who moved to Dallas this year to participate in the off-season conditioning program. A bachelor, he is active in working with groups of disadvantaged youngsters.



## Ed Jones • 72

DEFENSIVE END • TENNESSEE STATE • 2nd YEAR
HT: 6-9 • WT: 260 • BORN: 2/23/51 • (D-1 FOR '74)

PRO: "I haven't heard anyone say he won't be a super star," says Tom Landry of the NFL's top draft choice in 1974. Too Tall made the All-Rookie team, despite being used primarily on

passing downs until well into the season. But when he was in there, he was devastating. "I've always been very reluctant to even partially compare anybody to Bob Lilly," says Defensive Coordinator Ernie Stautner, himself a Hall of Famer. "But Too Tall has the potential to be as good as Bob. It's all there within him." Teammate Ralph Neely, after a training camp scrimmage: "Too Tall is something else. One time I tried to block him and he just threw me like I was a tulip." Jones distinguished himself as a conscientious, hard worker who is all business when he pulls on his helmet. "This is serious to me." he says. "I smile and laugh a little, but not around the football field."

COLLEGE: An All-American at Tennessee State, Jones got his nickname from a teammate at the Nashville school. "It got so people we played against wouldn't try to throw to the side of the field he was on," said Tennessee State Coach John Merritt. Ed also played two years of college basketball.

PERSONAL: Ed was strictly a basketball player until his senior year at Merry High School in Jackson, Tenn. He turned to football "when the officials wouldn't let me play my game. I always had four fouls in the first half." A bachelor, Too Tall lived in Jackson during the off-season.

Cowboys on Radio

The Cowboys once again will have one of the largest radio networks in the National Football League. Fifty-thousand-watt clear channel KRLD in Dallas is the flagship station for the 160-station, eight-state Cowboys Radio Network.

# Lee Roy Jordan • 55

LINEBACKER • ALABAMA • 13th YEAR HT: 6-1 • WT: 221 • BORN: 4/27/41 • (D-1 FOR '63)

PRO: Jordan showed no signs of letting up as he prepared for his 13th NFL campaign, the coaches praising the veteran for his leadership in



the Cowboys' off-season conditioning program.

"All men may be created equal," said the league's smallest middle linebacker, "but some are just more equal than others. Extra work can give me an edge out there." Vikings guard Ed White describes Lee Roy this way: "What Jordan lacks in size, he makes up in determination and quickness and strength. He is strong, one of the most difficult middle linebackers for me to block." Jordan intercepted two passes in '74 to run his career total to 26 and move past Chuck Howley into the No. 3 spot on the Cowboys' all-time list of interception leaders. Heading into the '75 season Lee Roy ranked second, behind the Redskins' Dave Robinson, in interceptions among active linebackers. The years have not dimmed Jordan's enthusiasm for the physical aspects of the game. "I'm not a mean player," he said. "I like to think I'm aggressive. If I take a fair shot at a man it reflects my dedication. I try to hit him as hard as I can because he would do the same to me. That's what this game is about — hitting." And, "To me a football game is like a day off. I grew up picking cotton on my daddy's farm, and nobody asked for your autograph or put your name in the paper for that."

COLLEGE: Lee Roy, everybody's All-America at Alabama, was named the nation's outstanding lineman in 1962. He made 31 tackles against Oklahoma in the Orange Bowl following that season.

PERSONAL: A native of Excel, Ala., Lee Roy and his wife Biddy live in Dallas with sons David (12/8/65), Patrick Lee (5/23/68) and Christopher (5/5/73). Lee Roy is associated with the Dallas real estate firm of Williams, Gray, Evans, Sherer & Co.

#### JORDAN'S COWBOYS RECORDS

	Pa	ss In	tercep	tions				Opponent	s' F	umble	Recov	eries	
Year			Yds.		Long	TD	Year		No.	Yds.	Avg.	Long	TD
1963		. 3	41	13.7	23	0	1963		1	0	0.0	0	0
1964		- 1	3	3.0	3	0	1964		1	0	0.0	0	0
1966		. 1	49	49.0	49	1	1966	************	1	28	28.0	28	0
1967		3	85	28.3	40	1	1968		2	9	4.5	9	0
1968		. 3	17	5.7	7	0	1969		2	0	0.0	0	0
1969		2	38	19.0	38	0	1970		1	0	0.0	0	0
1970	**************	- 1	6	6.0	6	0	1971		3	0	0.0	0	0
1971	~~~	2	34	17.0	23	0	1972	****************	1	0	0.0	0	0
1972		2	18	9.0	12	0	1974		1	0	0.0	0	0
1973		6	78	13.0	31	1	TOTA	LS	13	37	2.8	28	0
1974		2	23	11.5	13	0							
TOTA	LS	26	392	15.0	49	3							



## Gene Killian . 60

GUARD • TENNESSEE • 2nd YEAR HT: 6-4 • WT: 250 • BORN: 9/22/52 • (D-16 FOR '74)

PRO: Killian was the only rookie offensive lineman to make the Cowboys squad in '74, added 25 pounds of muscle through diligent weight work and got a start on a promising career. "He has

the physical skills to play center, guard or tackle," says Offensive Coordinator Jim Myers. "We have great hopes for him because he's such a good athlete," says Tom Landry. In the final game of the season, at Oakland, Killian sped across the field to catch Raiders linebacker Phil Villiapiano from behind after a 27-yard run with a Dallas fumble.

COLLEGE: A knee injury sidelined Gene for most of his senior season at Tennessee, but Dallas scouts had seen enough to go for him in the draft. Killian also was a shotputter for the Vols.

PERSONAL: Bachelor Gene made his off-season home in Dallas. He's a native of Tampa, Fla.



## D. D. Lewis • 50

LINEBACKER • MISSISSIPPI STATE • 7th YEAR HT: 6-1 • WT: 218 • BORN: 10/16/45 • (D-6 FOR '68)

PRO: A Cowboys starter for two seasons at weakside linebacker, Lewis made Tom Landry a happy man in June when he secured his release from a World Football League contract. "I'm

delighted," said Landry when he got the news. "I thought D. D. had his best season last year, and I think right now we have as strong an outlook at linebacker as we've ever had." Lewis intercepted two passes in '74, recovered two fumbles and continued to fulfill the promise he'd shown in four seasons as captain of the special teams and backup to All-Pro Chuck Howley. "D. D. doesn't have great size for a linebacker," says Landry, "but when he hits people they think he's bigger than he is. He is a hitter." Linebackers Coach Jerry Tubbs adds, "I'm not just saying he is a steady linebacker. I'm saying he can be a very good one."

COLLEGE: D. D. made All-Southeastern Conference twice at Mississippi State, and as a senior was All-America and conference Defensive Player of the Year. He weighed 210 in college, and one scout described him as "pound for pound maybe the best player in the country."

PERSONAL: D. D. — the initials stand for Dwight Douglas — lives in Dallas with his wife Margaret and their daughter Christi (10/17/69).

#### LEWIS' COWBOYS RECORDS

					00.11	OIS KLOOKD	,				
	Kicko	ff Ret	urns			Орро	nents' F	umble	Recov	eries	
ear	No.	Yds.	Avg.	Long	TD	Year	No.	Yds.	Avg.	Long	TD
771		15	15.0	15	0	1971	2	0	0.0	0	0
U.S. 252	arrest at	.005.01	2 (222)	33470		1973	2	4	2.0	4	0
	Pass In	tercer	tions			1974	2	0	0.0	0	0
ear				Long	TD	TOTALS	6	4	0.7	4	0
771	1	0	0.0	0	0		S	coring			
72	1	15	15.0	15	0	Year	TI	D PA	AT I	FG	PTS
774	2	45	22.5	27	0	1973	1	* 0	Joseph 1	0	6
DTALS	4	60	15.0	27	0	*Recovere	d blocke	d punt	in en	d zone	à.
72	Pass Ir No. I 1 2	Yds. 0 15 45	0.0 15.0 22.5		<b>TD</b> 0 0 0 0	Year 1973	TI	P P/	0.0 0.7	1	0

# Clint Longley • 19

QUARTERBACK • ABILENE CHRISTIAN • 2nd YEAR HT: 6-1 • WT: 193 • BORN: 7/28/52 • (TRADE, CIN., '74)

PRO: On Thanksgiving Day, 1974, Longley came in for the injured Roger Staubach with the Cowboys trailing the Washington Redskins in the third quarter, 16-3. A national television audience



watched Clint complete 11 of 20 passes for 203 yards and two touchdowns, including a last-minute 50-yarder to Drew Pearson that beat the Redskins, 24-23. It was his first NFL game. "Clint has incredible ability," says Tom Landry. "He's too young to read defenses correctly, but he has a special football sense. He's going to be a good one." Safety Cliff Harris describes Longley's unorthodox style: "He looks one way and throws sidearm in another direction. In practice, guys pull muscles trying to go where he's throwing the ball." Said Longley, when asked if the Washington game had changed his lifestyle: "I get a few more phone calls, and I get a few more letters. And I get to shower with the veterans. But that's about all."

COLLEGE: Clint led the nation's small colleges in total offense as a senior at Abilene Christian, completing 195 of 360 passes for 3,167 yards and 28 touchdowns and rushing for another 251 yards. The Cincinnati Bengals picked him in the supplemental draft in the spring of '74 when it was learned he planned to pass up a possible final year of eligibility at ACC. The Cowboys acquired Longley several weeks later for a fifth-round draft choice in '75.

PERSONAL: A bachelor, Clint lives in Dallas but still manages to pursue his favorite hobby — rattlesnake hunting. His nickname, "Mad Bomber", was acquired in his rookie training camp because of incidents like one of his errant passes hitting Tom Landry's coaching tower.

			Passino	1			
Year	Att.	Comp.	Yds.	Pct.	Int.	Avg. Gn.	TD
1974	21	12	209	57.1	0	10.0	2
			Rushine	3	177	1010	
	1	'ear	Att. Yds	Avg. Long	TD		
	1	974	4 -13	-3.2 I	0		



# Bob Lilly • 74

DEFENSIVE TACKLE • TEXAS CHRISTIAN • 15th YEAR HT: 6-5 • WT: 260 • BORN: 7/26/39 • (D-1 FOR '61)

PRO: As the 1975 season neared, Lilly was considering retirement. Tom Landry left the decision up to Bob, adding, "If he decides to play I see no reason why he wouldn't be the starter at

right tackle. He can't play every down any more, but when he's in there he's still among the best." Even though troubled by a series of injuries since 1971, Lilly extended his club record to 196 consecutive regular season games. "Injuries have limited him in the past few seasons," said Defensive Coordinator Ernie Stautner. "But when I regraded films last winter I still saw him do some amazing things. He graded exceptionally high again." Fran Tarkenton, after Lilly spent much of the afternoon in the Vikings' backfield last season, said: "Mr. Lilly sure was good today. I like to see the old-timers play good, and he sure did today." Lilly, who set standards of excellence at defensive tackle that may never be surpassed, took a long look at the situation during the off-season. "The past couple of seasons have left a bad taste in my mouth," he said. "I didn't compete the way I could have or should have. I have to decide if my body's going to hold out and if I'm going to be able to compete the way I should again." When he was able to go at full speed, Bob continued to be an awesome sight. A bear of a man with exceptional quickness and strength, the seven-time All-Pro always has been assigned two or even three blockers. "There won't be another Bob Lilly in my time," says Landry. "You're observing a man who will become a legend."

COLLEGE: Bob was an All-American and two-time All-Southwest Conference choice at Texas Christian. He was the first player ever drafted by the Cowboys.

PERSONAL: Bob, his wife Ann and the newest addition to the family, Mark Edward Lilly (6/2/75) live in Dallas where he has varied business interests. Bob's other children are Bob Jr. (7/19/62), Katharine (4/22/64) and Christienne (7/21/65). Bob is a native of Throckmorton, Tex.

### LILLY'S COWBOYS RECORDS

	Opponen	ts' F	umble	Recov	eries			Pass In	tercen	tions		
Year			Yds.		Long	TD	Year		Yds.		ona	TD
1961	************		0	0.0	0	0	1965	1	17	17.0	17	ī
1963	***********	. 1	42	42.0	42	Ĭ						
1965	************		41	20.5	41	0						
1966	************	2/	0	0.0	0	0						
1969	************	. 2	9	4.5	9	Ĭ						
1973	***************************************	. 2	6	7.0 3.0	6	0						
TOTA	LS		109	0.0	42	0						

# Harvey Martin • 79

DEFENSIVE END • EAST TEXAS STATE • 3rd YEAR HT: 6-5 • WT: 250 • BORN: 11/16/50 • (D-3 FOR '73)

PRO: For the second year in a row, Martin in '74 led the Cowboys in quarterback traps (with 10 for a two-season total of 19), and embellished his reputation as a rough, tough operator. "Har-



vey is a mean guy," says Jethro Pugh, "one of the meanest I've seen. He goes after everybody." Said Fran Tarkenton, "Everybody talks about Too Tall Jones, but that Martin is about as good a pass rusher as I've seen." Martin, an articulate, gregarious type off the field, vividly describes his style of play and his goals. "It's just more fun taking somebody's head off than having them take yours off," he says. "When I get on the field I want everybody to know I'm there. I think some fans are identifying me as a guy who'll go in and club somebody. If that's what they want to see that's what they'll get." Landry, who has called Martin "intimidating," says Harvey and Ed Jones have the potential to give the Cowboys the best pair of defensive ends in football.

COLLEGE: Harvey was an All-Conference selection at East Texas State and for two years was a teammate of the Pittsburgh Steelers' Dwight White.

PERSONAL: A native of Dallas (South Oak Cliff High School), bachelor Harvey lives in his hometown. During the off-season he was with Cullum & Boren Sporting Goods and worked with the Big Brothers of America in the Dallas area.

#### MARTIN'S COWBOYS RECORDS Opponents' Fumble Recoveries

Year	No.	Yds.	Avg.	Long	TD
1973	1	0	0.0	0	0
1974	2	9	4.5	6	0
TOTALS	3	9	3.0	6	0

# Dennis Morgan • 37

KICK RETURNER • WESTERN ILLINOIS • 2nd YEAR
HT: 5-11 • WT: 195 • BORN: 6/26/52 • (D-10 FOR '74)

PRO: Morgan burst on the scene with an NFL record-tying 98-yard punt return against the St. Louis Cardinals, and went on to lead the Cowboys in punt and kickoff returns. He was



second in the NFC and third in the NFL in returning punts. "Morgan showed flashes of great breakaway ability," says Tom Landry. "He has great speed and power and could become a consistently outstanding return man." Nicknamed "Strawberry" because of his bushy red hair, Dennis has the right personality for a kick returner's kamikaze

### MORGAN, Cont.

charges. "Strawberry has his own little knack for doing things," said a fellow rookie. "He likes to have fun and keep things loose around here."

COLLEGE: A running back and return man at Western Illinois, Morgan averaged more than 30 yards a kickoff return as a junior and nearly 20 yards a punt return as a senior.

PERSONAL: A bachelor, Dennis spent the off-season in his hometown of White Plains, N. Y.

MORGAN'S COWBOYS RECORDS

**Punt Returns** Kickoff Returns Year No. Yds. Avg. Long TD Year No. Yds. 35 823 Avg. Long 1974 19 287 15.1 98 1974 23.5 43



# Ralph Neely • 73

TACKLE • OKLAHOMA • 11th YEAR HT: 6-6 • WT: 260 • BORN: 9/12/43 • (TRADE, BALT., '65)

PRO: Offensive Coordinator Jim Myers' statement was especially interesting when you consider he was talking about a 10-year veteran and a four-time All-Pro. "Ralph Neely was our

most improved lineman," Myers said after the '74 season. "I think he played left tackle as well as he used to play right tackle." The last sentence is the key. Neely, an All-Pro on the right side from 1966 through 1969, moved over to left tackle in '70 with the emergence of Rayfield Wright. Ralph missed half the 1971 season with a broken ankle and played all of '72 with a broken hand. With two healthy years at left tackle under his belt, Neely again has hit his stride. "I've been working harder," he admits. "When I first came up it didn't seem like I had to work so hard during the off-season. But the older you get the more injuries you have, and you just have to work harder to make up for it." Neely was a starter from his first day with the Cowboys, prompting teammate Bob Lilly to say: "Ralph is the only player I've seen who was never a rookie. He moved right in and did the job."

COLLEGE: Neely was a two-time All-America tackle at Oklahoma.

PERSONAL: Ralph is a native of Little Rock, Ark., who grew up in Farmington, N.M., and now lives in Dallas with his wife Dianne and children Dale (12/31/66) and Dedra Ann (6/23/69). Ralph is on the board of directors of Camp Sweeney, a north Texas summer camp for diabetic children which is the only camp of its kind in the U.S. He and Dianne also are active in the North Texas Diabetes Association.

NEELY'S COWBOYS RECORDS **Kickoff Returns** Rushing Year No. Yds. Avg. Long TD Year Yds. No. Avg. Long TD 1966 2 18 9.0 13 0 1972 10 1968 3 17 5.7 9 0 TOTALS 5 35 7.0 13 0

# Robert Newhouse • 44

RUNNING BACK • HOUSTON • 4th YEAR HT: 5-10 • WT: 200 • BORN: 1/9/50 • (D-2 FOR '72)

PRO: Newhouse was the Cowboys' secondleading rusher in 1974, totaling most of his 501 yards while filling in when Calvin Hill was hurt. "Robert will challenge Walt Garrison at fullback



this year," said Tom Landry ahead of training camp. "Newhouse has outstanding individual running ability but we've moved him back and forth from tailback to fullback for three seasons. I believe if we keep him at one position he will be much better." Despite the shuttling, Robert averaged 4.5 yards a carry through his first three pro years. "It's rough, waiting your turn," he says. "But that's the way it is here. I'm making progress, and my time will come." Garrison is one of Newhouse's biggest boosters. "When House makes a mistake it's not because he isn't trying as hard as he can," says Walt. "He always goes full speed ahead." Newhouse's biggest day in '74 came against the Philadelphia Eagles when he rushed for 97 yards despite breaking a rib in the game's second series. His 54-yard run against the Eagles in 1973 rates as the Cowboys' longest since Duane Thomas' 56-yarder against New England in 1971.

COLLEGE: Newhouse rushed for 2,961 yards in his career at Houston, averaging 6.4 yards a carry and scoring 19 touchdowns despite a near-fatal auto accident just prior to his junior season.

PERSONAL: Robert, his wife Nancy and son Roddrick Breon (5/21/75) live in Dallas where he spent the past off-season in an officer training program at Texas Bank & Trust. He is a native of Longview, Tex., and was a high school footbastar at Hallsville, Tex.

	R	ushing	HOUS	E 3 CC	WBO13 RECO	Red	ceiving	1		
Year 1972 1973 1974 TOTALS	Att. 28 84 124		19 54 23 54	TD               	Year 1972 1973 1974 TOTALS	No. 1 9 9	Yds. 8 87 67 162	8.0 9.7 7.4 8.5	8 38 21 38	0 0 0 1

Kickoff Returns									
Year	No.	Yds.	Avg.	Long	TD				
1972	18	382	21.2	30	0				
1973	3	62	20.7	26	0				
TOTALS	21	444	21.1	30	0				





### John Niland • 76

GUARD • IOWA • 10th YEAR HT: 6-3 • WT: 250 • BORN: 2/29/44 • (D-1 FOR '66)

PRO: Niland made the Pro Football Weekly All-NFC team in 1974 to keep his impressive string of honors intact. John has appeared in six Pro Bowl games and has been All-Pro three

times, playing a key role in the offensive line Tom Landry calls "the most experienced and strongest element of our team." Niland employs a style of his own in getting the job done. "He doesn't use his hands when he blocks," says Offensive Coordinator Jim Myers. "That's very unusual for an offensive lineman." John does, however, use his 20-inch neck and his helmet to good advantage. "I break my helmets and get a lot of cuts in the forehead and on the nose," he says, "but the butt block is the most effective block for me." Whatever the technique he uses, Niland has been successful in the rough-and-tumble world at the line of scrimmage. "My job is to hit the guy across the line on every play and drive him back as far as I can," John says. "It's that simple." After being the Cowboys' No. 1 draft choice in '66, it took Niland just one season to move into the starting lineup and he's been there ever since. "Nobody can actually reach that 100 per cent performance," he says, "but you have to shoot for it."

COLLEGE: A fullback as a sophomore at Iowa, John moved to guard as a junior and was an All-America choice as a senior.

PERSONAL: John and his wife Iree live in Dallas, where one of his major projects is the John Niland Celebrity Golf Tournament. This year the proceeds benefited the Texas Baptist Children's Home. John is a native of Quincy, Mass., and grew up in Amityville, N. Y.

NILAND'S COWBOYS RECORDS
Scoring
Year TD PAT FG PTS

1972 ...... 1\* 0 0
\*Recovered fumble in end zone.



# Blaine Nye • 61

GUARD • STANFORD • 8th YEAR HT: 6-4 • WT: 255 • BORN: 3/39/46 • (D-5 FOR '68)

PRO: Nye played in his first Pro Bowl following the '74 season after making All-Pro for the first time in '73. "Blaine Nye was probably our best lineman last year," says Tom Landry.


"He performed solidly week in and week out and did a very fine job." Times are changing for Nye. A couple of years ago his daughter Melissa was to take to school an object pertaining to her father's

#### NYE. Cont.

occupation. She went empty-handed. "I don't know what daddy does," Melissa told her teacher, "except he hangs around the house a lot." Melissa, and folks around the NFL, now are well aware what Blaine Nye does for a living. Blaine was the leader of the injury-plagued offensive line in 1974, and the offensive line led the Cowboys to the NFL total offense title. He also retained his dry sense of humor. A writer once asked Nye if he enjoyed the challenge of going against a great defensive lineman like Joe Greene. Blaine replied, "Not me. I'd rather block a dog any day."

**COLLEGE:** After playing offense his sophomore year at Stanford, Blaine was moved to the defensive line for his junior and senior seasons. He had to learn offense all over again when the Cowboys drafted him in the fifth round in '68.

PERSONAL: Blaine, his wife Annabelle and children Melissa (2/6/68) and Blaine (12/21/69) live in Menlo Park, Calif., during the off-season. He owns a Masters Degree in Business Administration from Stanford and a Masters in Physics from the University of Washington. Asked why, with his scholarly credentials, he continues to play football, Blaine said: "I am naturally competitive, which in a way is unfortunate. It builds tensions. But, the thing that makes you want to beat somebody is innate. That's why I'm able to play football for money — because I don't like getting beat."





### Drew Pearson • 88

WIDE RECEIVER • TULSA • 3rd YEAR HT: 6-0 • WT: 180 • BORN: 1/12/51 • (FA FOR '73)

PRO: One of the real highlights of the Cowboys' 1974 season was the performance of Pearson, whose 62 catches for 1,087 yards represented the best year for a Dallas receiver since Bob

Hayes grabbed 64 for 1,232 yards in 1966. "He has that feel," says Tom Landry of the slender flanker, "A few receivers have a feel for daylight working against zone defenses, and Drew has it." Pearson, signed as a free agent in 1973, emerged from obscurity when injuries to regulars forced him into a starting role late in the season. He was No. 1 all the way in '74, established himself as the guy the quarterbacks looked for in the clutch and was the Cowboys' only All-Pro. "Drew is very deceptive," says Roger Staubach. "He comes off his breaks exceptionally fast and runs excellent routes. He's always where he's supposed to be." Pearson, of course, has been asked a hundred times about his transformation from an unknown free agent into one of the NFL's premier receivers. "I don't know if I like to think about where I was," he says now. "I'd rather think of where I am and where I want to go. I know I can improve a lot, and I'll never stop working hard. It makes me terribly mad when I miss a pass, even in practice." The greatest 1974 example of Drew's value to the Cowboys came with 35 seconds to play against Washington when his grab of rookie Clint Longley's 50-yard touchdown pass beat the Redskins.

COLLEGE: Tulsa was a run-oriented team when Drew was there, and although he was a regular his pass-catching skills weren't show-cased for the pro scouts and the Cowboys were able to land him as a free agent. Drew played quarterback as a freshman and sophomore before becoming a wide receiver, and retained enough of his old skills to throw a 46-yard touchdown pass to Golden Richards against the Giants last season.

PERSONAL: Drew, his wife Marsha and daughter Tori Nochole (7/23/74) live in Dallas where he worked in the off-season for Cullum & Boren Sporting Goods. Marsha's father is Harlem Globetrotters star Marques Haynes.

				KSON	'S CO	VBOYS REC					
	Re	ceiving	3				Punt	Retur	ns		
Year 1973 1974	22	Yds. 388	17.6	Long 40	TD 2	Year 1973			Avg. L 6.5	ong 13	TD 0
TOTALS	84	1087 1475	17.5 17.6	50 50	4	Year		f Retu Yds.	rns Avg. L	ona	TD
Year 1974	Att.	ushing Yds.		Long	TD	1973	7 Miscellan	155	22.1	26	0
1774	3	6	2.0	22	0	Year 1974	T I ered fumble	D P.	AT F	F <b>G</b>	Pts.

220			Passing	3			
Year 1974	AH. I	Comp.	Yds. 46	Pct. 100.0	Int. 0	Avg. Gn. 46.00	TD

### Calvin Peterson • 58

LINEBACKER • UCLA • 2nd YEAR HT: 6-3 • WT: 220 • BORN: 10/16/52 • (D-3 FOR '74)

PRO: Training camp was to be a crucial period in 1975 for Peterson, a big, fast athlete who showed promise on the special teams as a rookie. "Peterson has been a better game player

than practice player," said Tom Landry. "This training camp will prove whether he can play." Calvin showed he was a hitter on the special teams, initiating some collisions and displaying first-rate speed and pursuit. "He's the reckless type, a big play maker," said the coaches.

COLLEGE: Calvin played the "loose" defensive end position at UCLA, but the Cowboys were confident he could convert to linebacker and he was the first player at that position they drafted in '74.

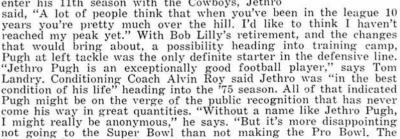
PERSONAL: A bachelor, Calvin lives in his hometown of Los Angeles during the off-season.

### Jethro Pugh • 75

DEFENSIVE TACKLE • ELIZABETH CITY STATE • 11th YEAR HT: 6-6 • WT: 250 • BORN: 7/3/44 • (D-11 FOR '65)

PRO: Pugh again performed well in '74, bolstering his reputation as one of the most solid defensive tackles in the game. As he prepared to enter his 11th season with the Cowboys, Jethro

Super Bowl is our goal."



COLLEGE: Jethro enrolled at Elizabeth City State without a scholarship, but ended up as a two-time All-Conference tackle and was named his team's Most Valuable Lineman as a senior. He was only 20 years old when the Cowboys drafted him on the 11th round in 1965, and the club had to wait until his 21st birthday before signing him.



### PUGH, Cont.

PERSONAL: Jethro, his wife Beverly and children Jethro III (10/20/68) and Jethrolyn Jo (3/3/71) live in Dallas. His non-football time is spent as a manufacturer's representative for M.I.M. Lader, Inc., at the H. L. Nawry showroom in Dallas.

PUGH'S COWBOYS RECORDS

	Charles Index (Page					COW	BO12 KEC	ORDS				
	Opponer	ıts' I	umble	Recov	reries			Inter	ceptio	ns		
Year	3.0	No.	Yds.	Avg.	Long	TD	Year	No.	Yds.		Long	TD
1969		. 1	0	0.0	0	0	1970		0	0.0	0	. 0
1971	************	. 1	0	0.0	0	0						
1972		. 1	0	0.0	0	Ō						
1973		. 4	35	8.8	35	0						
TOTA	LS	. 7	35	5.0	35	0						



### Mel Renfro · 20

OREGON 12th YFAR CORNERBACK HT: 6-0 • WT: 190 • BORN: 12/30/41 • (D-2 FOR '64)

PRO: Despite an injured foot that hampered his play in 1974 (and contributed to keeping him out of the Pro Bowl for the first time in 11 years) Renfro prepared for his 12th season in the



NFL with the enthusiasm of a rookie. The five-time All-Pro was one of the leaders in the Cowbovs' toughest-ever off-season conditioning program. In fact, he caused Conditioning Coach Alvin Rov to remark. "All the players were talking about him. He set a tremendous example." Tom Landry, noting Mel's relatively disappointing '74 season, says, "They've left him alone in the past, but now I imagine teams will throw at him a little more. They want to see if he's slowed down any. They'll find he can still play the position." Defensive Backfield Coach Gene Stallings was even more emphatic. "I hope they do throw at Mel. That would be the best thing that could happen for us." Renfro played safety until 1970, and a year later was All-Pro at right corner. "I don't think I had the attitude or the guts to play cornerback my first few years," says Mel. "I had the ability, but I don't know if I could have stood the pressure right away. At the corner, you have to have nerves of steel." Renfro is the Cowboys' all-time interception and kickoff return leader, and was named Most Valuable Player in the 1971 Pro Bowl game.

COLLEGE: Mel was an All-America halfback and a world-class

trackman at Oregon.

PERSONAL: A native Texan from Houston, Mel grew up in Portland. His children are Mel Jr. (1/25/64), Tony (3/29/65) and Cindy (3/14/68). Mel lives in Dallas where he owns and manages real estate.

#### RENERO'S COWBOYS RECORDS

	Pas	ss I	ntercep	tions			Punt Returns	
Year		No.	Yds.	Avg.	Long	TD	Year No. Yds. Avg. Long T	D
1964		7	110	15.7	39	1	1964 32 418 13.1 69	1
1965		2	92	46.0	90	1	1965 24 145 6.0 35	'n
1966		2	57	28.5	33	0	1011	ň
1967		7	38	5.4	30	n		ŏ
1968	**********	-	5	1.7	5	ň	1967 3 —1 —0.3 7	ŭ
			118		41	ŏ	1969 15 80 5.3 34	U
		10	118	11.8		Ü	1970 13 77 5.9 29	0
		4	- 3	0.8	3	0	1974 1 0 0.0 0	0
		4	1.1	2.8	7	0	TOTALS 109 842 7.7 69	1
		- 1	0	0.0	0	0		
1973	*****	2	65	32.5	35	1	Opponents' Fumble Recoveries	
1974		- 1	6	6.0	6	0	Year No. Yds. Avg. Long T	P
TOTA		42	505	11.7	90	3	1965 2 I 0.5 I	0
			ff Retu				1967 1 0 0.0 0	0
Year			Yds.		Long	TD	1968 1 6 6.0 6	0
			1017	25.4	64		1972 I 3 3.0 3	0
						·	1973 2 0 0.0 0	0
			630	30.0	100	1	1974 1 6 6.0 6	ñ
		19	487	25.6	87	.1	TOTALS 0 1/ 20 /	ň
1967		- 5	112	22.4	30	0		U
TOTAL	LS	85	2246	26.4	100	2	Receiving	
751 T - 257 N - 23	mananan		ushing				Year No. Yds. Avg. Long T	D
Year			Yds.	Avg.	Long	TD	1966 4 65 16.3 42	0
1966		8	52	6.5	27	0		



### Golden Richards • 83

WIDE RECEIVER • HAWAII • 3rd YEAR HT: 6-0 • WT: 183 • BORN: 12/31/50 • (D-2 FOR '73)



PRO: Richards won the starting split end job from Bob Hayes in '74, and responded with 26 catches for 467 yards and five touchdowns. Looking ahead to '75, Golden said, "I know I can't let

down. I've got to go all out on every play. My job is far from secure." Tom Landry liked what he saw of Richards last year. "You can count on him running good patterns and catching the ball, catching it almost any place you throw it to him. He'll go after it." Richards was the Cowboys' big-play man in '74, grabbing touchdown passes of 52, 58, 46 and 43 yards. "He has the Bob Hayes brand of speed," says Landry, "the ability to burst deep behind the secondary."

COLLEGE: After leading the nation in punt returns as a junior at Brigham Young, Richards transferred to Hawaii. His senior season was cut short by a leg injury, but Cowboys Scout Bob Griffin recommended him so highly that he was chosen in the second round of the '73 draft.

**PERSONAL:** Golden and his wife Barbara live in Dallas, where in the off-season he is in sales promotion for RCA/Interstate Electric. He's a native of Salt Lake City, Utah.

			RIC	HARD	P. CC	WROA2 KECOKD	S				
		ishing	_	_			Re	ceiving			
Year 1973	Att.	Yds.	Avg.	Long	ΤĎ	Year	No.	Yds.	Avg.	Long	TD
1974		4	2.0	4	Ŏ	1973	6	91	15.2	53	- 1
TOTALS	1	—5 —3	5.0	<u> </u>	ŭ	1974	. 26	467	18.0	58	5
TOTALS		Retur		2	U	TOTALS	32	558	17.4	58	6
Year			Avq.	Lona	TD		Kicko	ff Retu	rns		
1973	21	139	6.6	46	0	Year	No.	Yds.	Avg.	Long	TD
1974	13	74	5.7	15	0	1973	3	44	14.7	20	D
TOTALS	34	213	6.3	46	0						•

### Other Cowboys With NFL Experience ...

- LEO GASIENIECA, a 6-2, 200-pound quarterback from Rutgers, was in training camp with the Pittsburgh Steelers in 1974.
- TOM ED GOODEN, 6-2, 184-pound quarterback and punter, Harding College. Gooden was drafted in the 11th round by the Cleveland Browns in 1974 and also spent time in the St. Louis Cardinals' training camp.
- HARRY KOKOLUS, a 5-10, 180-pound kicker from Iowa, was signed as a free agent by the Cowboys in 1974 and was injured late in training camp.
- CHARLES NAPPER, 6-1, 195-pound quarterback, Texas Tech, spent the 1972 and 1973 seasons on the Green Bay Packers' taxi squad.

### Roger Staubach • 12

QUARTERBACK • NAVY • 7th YEAR HT: 6-3 • WT: 197 • BORN: 2/5/42 • (D-10, Future, '64)

PRO: The 1974 season was a disappointing one for the Cowboys, so it follows that Staubach was disappointed in his own performance. "I thought 1974 would prove I'd be solid week in



and week out," he says. "But I was sporadic. My best days are ahead, I believe that." Roger had 10 interceptions through the club's first five games, but suffered only five more the rest of the way. The fans elected him their "Favorite Cowboy" in a season-long contest. "I think Roger now has been through most of his problems as a quarter-back," said Tom Landry. "You learn from being in adverse situations, and he will show the kind of maturity that will enable him to come back and be a solid quarterback again." In fairness to Staubach, he never really got untracked in '74. He had ankle surgery in June, a broken rib and a cracked rib in August and spent a couple of days in the hospital during the season with an infected passing elbow. Roger still had his big days, and set club records for most pass attempts and most completions in a single season. He ended the year just two-tenths of a point (80.6 to 80.4) behind Fran Tarkenton among active career passing leaders in the NFC. He is the Cowboys' all-time passing leader and ranks seventh in rushing, averaging 6.8 yards a carry. "Roger is our quarterback," says Landry.

COLLEGE: Staubach won the Heisman Trophy and the Maxwell Award as a junior at Navy, lettered in basketball and baseball, and

captained the 1965 College All-Star team.

6.8 29 3 6.8 31 9

47 320 182 1239

PERSONAL: Roger, a native of Cincinnati, lives in Dallas with his wife Marianne, daughters Jennifer (6/21/66), Michelle (5/23/68), Stephanie Marie (6/25/69) and son Jeffrey Roger (12/28/74). In business, he is associated with the Henry S. Miller Co. (real estate) in Dallas and with Aurora Toy Co. Roger's civic commitments include National Sports Chairman for the Easter Seal Society, National Campaign Chairman for the American Diabetes Association and a close relationship with the Paul Anderson Youth Home near Dallas.

		STA	UBAC		OWBOYS F	RECORDS	5		
Year	AH.	Comp		Yds.	Pct.	Int.	Avg. Gn.	TD	Rating
1969	47	23		421	48.9	2	9.0	1	69.3
1970	82	44		542	53.7	8	6.6	15	44.5
1971	211	126		1882	59.7	4	8.9	15	104.8
1972	20	. 79		98	45.0	1,2	4.9	23	20.4 94.6
1973	286	179		2428	62.6	15	8.5	23	68.5
TOTALS	360	190 571		2552 7923	52.8 56.8	46	7.9	52	80.4
TOTALS	Rush			/123	56.6	40	Receiving		00.4
Year A			Long	TD	Year		No. Yds.	Avg.	Long TD
1969	15 6	50 4.0	19	1	1974		1 —13 -	-13.0	—I3 0
	27 23	21 8.2	25	0					
1971		13 8.4	31	2					
1972	6	15 7.5	20	0					



### Les Strayhorn • 40

RUNNING BACK • EAST CAROLINA • 3rd YEAR HT: 5-10 • WT: 200 • BORN: 9/1/51 • (D-17 FOR '73)

PRO: After two seasons as a reserve running back (in which he averaged 5.8 yards on 22 carries) Strayhorn suddenly loomed very large in the Cowboys' 1975 plans. Walt Garrison's knee

surgery in June left Strayhorn and Robert Newhouse as the only veteran fullbacks heading into training camp. "Les seems to make big plays when he gets in the game," says Tom Landry. "He's explosive, and I think he has potential." Strayhorn's big-play ability was showcased in the 1974 pre-season when he had a 69-yard pass reception against the Rams and a 44-yarder for a touchdown against the Steelers.

COLLEGE: Les played for former Cowboys receiver Sonny Randle at East Carolina, shaking off a severe shoulder injury to catch the scouts' attention in his senior year.

PERSONAL: Bachelor Les, a native of Trenton, N. C., makes his off-season home in Greenville, N. C.

### STRAYHORN'S COWBOYS RECORDS

	R	ushing					3e	ceiving	ė.		
Year 1973 1974	Att.	Yds. 62 66	5.6	Long 24 24	TD I	Year 1974		Yds.	A	Long 10	<b>TD</b> 0
TOTALS	22	128	6.0 5.8	24	Ĭ	Year	Kicko No.	ff Retu Yds.		Long	TD
						1973	2	44	22.0	25	0
						1974	2	19	9.5	18	0
-	STATE OF THE PARTY.					TOTALS	4	63	15 8	25	0



### Louie Walker • 57

LINEBACKER • COLORADO STATE • 2nd YEAR
HT: 6-1 • WT: 218 • BORN: 7/23/52 • (FA FOR '74)

PRO: Walker was one of the last players released by the Cowboys before the 1974 season, and when they needed help after six games they knew who to go after. Louie rejoined the club to

play in the last eight games and make a solid contribution on the special teams.

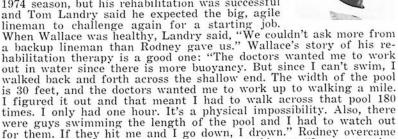
COLLEGE: Louie was a standout linebacker at Colorado State, where his quickness and explosiveness convinced the Cowboys to give him a shot as a free agent.

PERSONAL: A native of Los Angeles, Louie lives in Fort Collins, Colo.

### Rodney Wallace • 71

NEW MEXICO TACKLE-GUARD HT: 6-5 • WT: 250 • BORN: 2/10/49 • (D-10 FOR '71)

PRO: Back surgery sidelined Wallace for the 1974 season, but his rehabilitation was successful



COLLEGE: Rodney was a defensive tackle at New Mexico, making the switch to offense in his rookie training camp.

all that and came to the point where he could say, "I want to play

football. I just have to block the year out of my mind."

PERSONAL: A bachelor who lives in Dallas, Rodney is a native of Pueblo, Colo., where he was an All-State football and basketball player.

> WALLACE'S COWBOYS RECORDS Opponents' Fumble Recoveries No. Yds. Avg. Long TD Year 0 0.0 1971

### Bruce Walton • 78

3rd YEAR TACKLE UCLA HT: 6-6 • WT: 252 • BORN: 6/14/51 • (D-5 FOR '73)

PRO: Walton had his first starting assignment in 1974, stepping in against Houston when Rayfield Wright was injured. Bruce performed well as the Cowboys won, 10-0, and the coaches

felt the experience would give him added confidence heading into the '75 season. Walton appeared in 12 other games, seeing most of his action on the special teams.

COLLEGE: Bruce was a three-year letterman at UCLA.

PERSONAL: Bruce and his wife Kathy make their home in Delmar, Calif. During the spring of '75 he played a football player in a



#### WALTON, Cont.

Walt Disney movie filmed in California. Bruce is a native of San Diego.

### WALTON'S COWBOYS RECORDS

**Kickoff Returns** 

Year No. Yds. Avg. Long TD



### Mark Washington • 46

CORNERBACK • MORGAN STATE • 6th YEAR HT: 5-11 • WT: 186 • BORN: 12/28/47 • (D-13 FOR '70)

PRO: Washington moved in as starting left cornerback at mid-season '74 and held the job until an ankle injury slowed him for the last two games. He showed signs of fulfilling the promise

Cowboys coaches have held for him since he burst on the scene as a 13th-round draft choice in 1970. When he moved into the starting lineup, Mark looked back on his practice week duties of impersonating enemy cornerbacks and said: "I've been Roger Wehrli, Mike Bass, everybody. Now I have a chance to be me." Washington kept a positive attitude over several seasons despite a series of setbacks that would have discouraged most men. He missed most of the '71 season—his second year—with a knee injury, had knee surgery in the summer of '72 and wasn't able to compete at full speed until '73. "I know I can play football," Washington said. "I just feel like I can overcome these things and do what I have to do. I guess most things that are worthwhile don't come easy." One of Mark's biggest plays in '74 was a blocked punt that set up a touchdown against the Redskins.

COLLEGE: Co-captain of the Morgan State football team his senior year, Mark intercepted six passes that season for a career total of 15.

PERSONAL: Mark, his wife Linda and daughter Lisa Joy (3/16/74) live in Dallas. He spent the past off-season working for the Department of Commerce, locating jobs for socially and financially deprived high school students who ranked in the top 10 per cent of their class.

WASHINGTON'S COWBOYS RECORDS

ĝ	Pass In	tercep	tions			Opponents' Fumble Recoveries							
Year	No.	Yds.	Avg.	Long	TD	Year	No.				TD		
1970		0	0.0	0	0	1970		0	0.0	0	. 0		
1973	I	0	0.0	0	0	1972	2	ŏ	0.0	ŏ	ñ		
1974		0	0.0	0	0	1973	I	Ö	0.0	0	ñ		
TOTALS	3	0	0.0	0	0	TOTALS	4	0	0.0	0	Õ		

Kickoff Returns											
Year	No.	Yds.	Avg.	Long	TD						
1970	5	242	48.4	100	1						
1973	- 1	0	0.0	0	0						
TOTALS	6	242	40.3	100	1						

### Rayfield Wright • 70

TACKLE • FORT VALLEY STATE • 9th YEAR HT: 6-6 • WT: 260 • BORN: 8/23/45 • (D-7 FOR '67)

PRO: Wright played in his fourth straight Pro Bowl and made All-NFC in 1974, despite the handicap of nagging injuries and a knee that required post-season cartilage surgery. "An all-



day fight with Rayfield Wright definitely is not my idea of a pleasant Sunday afternoon," says the Vikings' Carl Eller. "Man, that is some football player." Offensive Coordinator Jim Myers says, "Not much was said about it, but Rayfield played all year with a bad foot and arch, and of course there was the knee problem. But he had the same effort and desire he's always had. I still think he's the best offensive tackle in the NFL." That opinion is shared by others. Former teammate Tody Smith, now a defensive end with the Houston Oilers: "Rayfield is the premier offensive tackle in the league. I don't think there are any close to him." Carl Barisich of the Cleveland Browns: "Big, not to mention fast. He's the type of guy, if I had my choice, I would stay home and concede." After drafting Wright seventh in 1967, the Cowboys knew they had a quality athlete on their hands but it took them a while to figure out his best position. He was tried at tight end and defensive end before moving to right tackle to stay in 1970. "Big Cat" made All-Pro for the first time the very next season.

COLLEGE: Rayfield lettered in football, basketball and track (a 50 flat 440) at Fort Valley State in Fort Valley, Ga., earning All-Conference honors in football and basketball. He played several

positions in football, including defensive back.

PERSONAL: Rayfield, his wife Andrea and children LaRay Adrian (3/25/72) and Anitra Joyclyn (4/21/74) live in Dallas. He grew up in Griffin, Ga., where he earned 21 merit badges on his way to becoming an Eagle Scout.

			WE	IGHT'	S COV	WBOYS RECORDS				
	Red	eiving						ushing	044000000000000000000000000000000000000	
Year	No.	Yds.	Avg.	Long	TD	Year	No.	Yds.	Avg. Long	TD
1968	. 1	15	15.0	15	1	1968	- 1	-10 -	-10.0 -	0
1969	. 1	12	12.0	12	0					
TOTALS	. 2	27	13.5	15	1					

### Charlie Waters • 41

SAFETY • CLEMSON • 6th YEAR HT: 6-2 • WT: 193 • BORN: 9/10/48 • (D-3 FOR '70)

PRO: "My feeling about Charlie Waters," said Tom Landry, "is that I'd like to play with 40 like him. Here's a guy who plays hard, gives 100 per cent. I like people like that." Landry said



### WATERS, Cont.

Charlie would compete at strong safety in 1975 with Cornell Green, the 13-year veteran who's never missed a game. Waters-watchers knew he wouldn't back down from the challenge. In his first five years with the club Charlie played all four positions in the defensive backfield, underwent seven operations on various portions of his anatomy and still kept battling back. In fact, his 20 interceptions rank him seventh on the all-time list of Cowboys leaders in that department and in the top 20 among active NFC players. "He's very tough mentally," says Landry. "He can get beat and still come back and make the play." Says Waters, "I won't give up. With Dallas, patience is not only a virtue, but a necessity. Time is the only factor." Charlie ran a close second to Roger Staubach last year in the fans' balloting in the season-long "Favorite Cowboy" contest.

COLLEGE: A quarterback-turned-receiver at Clemson, Charlie caught 68 passes for 1,165 yards in only 15 games as a passcatcher.

PERSONAL: A bachelor, Charlie owns a home on an acreage in north Dallas. He's associated with Frank Parra Chevrolet in Irving

and with Kawasaki Motor Division.

### WATERS' COWBOYS RECORDS

Pass	Inte	rcepti	ions		Opponents' Fumble Recoveries							
Year No. 1970	5 2 6 I	45 37 32	9.0 18.5 22.0	20 30 56	0 0 1		TD 0 0					
	20 3	12 26 52 <b>Retur</b>	13.0 17.6	44 24 56	0	9 109 12.1 42	TD 0					
Year No. 1970	). Y			Long 6 18 18	<b>TD</b> 0 0	1972 9 56 6.2 17 1974 1 8 8.0 8 TOTALS 19 173 9.1 42	0					



### Charles Young • 30

RUNNING BACK • NORTH CAROLINA STATE • 2nd YEAR HT: 6-1 • WT: 210 • BORN: 10/13/52 • (D-1 FOR '74)

PRO: Young, a first-round draft choice in '74, progressed steadily throughout the season and by the end of the year was one of the most explosive elements in the Dallas offense. His 53-

yard run against Houston was the club's longest of the year and he averaged 6.2 yards on 33 carries for the season. Tom Landry said Charles and Doug Dennison would battle for the starting tailback job vacated by Calvin Hill. "This is a guy with a lot of potential," says Landry. "He's a big and strong runner and a solid receiver. He may be the one we're looking for." Young saw most of his duty at fullback in '74, so he was to face a learning process in the switch to tailback.

COLLEGE: Charles rushed for 1,657 yards, averaging nearly six yards a carry, and scored 17 touchdowns in his three-year varsity

#### YOUNG, Cont.

career at North Carolina State. He was the Cowboys' second first-round choice, following Too Tall Jones in the Dallas draft.

PERSONAL: Charles and his wife Valerie live in Dallas. He was a high school star at Enloe High School in Raleigh, across town from N. C. State.

#### YOUNG'S COWBOYS RECORDS

	R	ushing			Receiving							
Year 1974 .		Yds.	Avg. 6.2	TD 0		<b>fear</b> 1974		No.	Yds. 73	Avg. 6.6		TD 0
				Kicko	ff Retu	rns						
		1	Year	No.	Yds.	Avg.	Long	TD				
			1974	 . 8	161	20.Ī	35	0				



### How The Cowboys Were Built

There were 50 players active with the Cowboys in 1974. Here is a look at how they came to Dallas.

### FROM THE DRAFT:

1961—Bob Lilly (1st, Texas Christian).

1963—Lee Roy Jordan (1st, Alabama).

1964—Mel Renfro (2nd, Oregon); \*Bob Hayes (7th, Florida A&M); \*Roger Staubach (10th, Navy).

1965—\*\*Craig Morton (1st, California); Jethro Pugh (11th, Elizabeth City State).

1966—John Niland (1st, Iowa); Walt Garrison (5th, Oklahoma State).

1967—Rayfield Wright (7th, Fort Valley State).

1968—Blaine Nye (5th, Stanford); D. D. Lewis (6th, Mississippi State); Larry Cole (16th, Hawaii).

1969—Calvin Hill (1st, Yale).

1970—Charlie Waters (3rd, Clemson); John Fitzgerald (4th, Boston College); Pat Toomay (6th, Vanderbilt); Mark Washington (13th, Morgan State).

1971—Bill Gregory (3rd, Wisconsin).

1972—Robert Newhouse (2nd, Houston); \*\*\*Marv Bateman (3rd, Utah); Jean Fugett (13th, Amherst).

1973—Billy Joe DuPree (1st, Michigan State); Golden Richards (2nd, Hawaii); Harvey Martin (3rd, East Texas State); Bruce Walton (5th, UCLA); \*\*\*Rodrigo Barnes (7th, Rice); Jim Arneson (12th, Arizona); Les Strayhorn (17th, East Carolina).

1974—Ed Jones (1st, Tennessee State); Charles Young (1st, North Carolina State); Cal Peterson (3rd, UCLA); Ken Hutcherson (4th, Livingston State); Dennis Morgan (10th, Western Illinois); Gene Killian (16th, Tennessee).

### SIGNED AS FREE AGENTS:

1962—Cornell Green (Utah State).

1963—Dave Edwards (Auburn).

1964—Dave Manders (Michigan State).

1970—Cliff Harris (Ouachita Baptist).

1972—Benny Barnes (Stanford).

1973—Drew Pearson (Tulsa).

1974—Duane Carrell (Florida State); Doug Dennison (Kutztown State); Efren Herrera (UCLA); Bill Houston (Jackson State); Ron Howard (Seattle); Louie Walker (Colorado State).

### **OBTAINED IN TRADES:**

1965—Ralph Neely (Oklahoma, from Baltimore Colts).

1974—Clint Longley (Abilene Christian, from Cincinnati Bengals); \*\*\*Mac Percival (Texas Tech, from Chicago Bears).

\*Drafted as future.

\*\*Traded to N. Y. Giants during season. \*\*\*Waived during season.

# THE ROOKIES

(1975 Draftees)





WHITE

HENDERSON

RANDY WHITE • Linebacker • Maryland
Ht: 6-4 • Wt: 245 • Born: 1/15/53 • D-1A for '75

Everybody's All-America as a defensive end at Maryland, White won the Outland Trophy and the Vince Lombardi Award among other honors. And, the Cowboys think he may make an outstanding middle linebacker in the NFL. "He has that kind of ability," said Cowboys Coach Tom Landry. "If he doesn't fit at middle linebacker, there's no question he can play any of the four positions on the defensive line. Fundamentally, he's very sound. You very seldom see White on the ground. He seldom gets knocked off his feet, and if he does he's up again and after the ball right now. This guy can move." "Randy White may have been the strongest man in college football last year," said Cowboys Scout Red Hickey. "He will bench press 450 pounds or better. He is some kind of a physical man. He has all the traits you look for — quickness, balance, toughness, ability, desire, smartness." White was the second player chosen in the draft, following Atlanta's selection of California quarterback Steve Bartkowski. The Cowboys acquired the pick from the New York Giants in the October, '74, Craig Morton trade.

THOMAS HENDERSON • Linebacker • Langston
Ht: 6-2 • Wt: 220 • Born: 3/1/53 • D-1B for '75

Henderson's selection — he was the 18th player picked in the first round — came as somewhat of a surprise because of his small college background. "You're always tempted to take the better-known people," said Coach Landry, "but you have to go with what you think is best. We felt Henderson was the best athlete on the board when our turn came, and we'll always take a gamble if we think a man can be a great player." Red Hickey said, "This guy is one of the tremendous athletes in the country. He's quick, he's agile, he's fast, he blocks punts, he picks 'em up and runs 'em in for touchdowns, he chases people down from behind, he's all over the field. He's smart and dedicated. He fills the bill." Henderson was a two-time Little All-America selection at the small university in Oklahoma, and started 45 straight games in his four-year career. In track, he ran a 9.5 hundred and triple-jumped 49 feet.

### BURTON LAWLESS • Guard • Florida

Ht: 6-4 • Wt: 250 • Born: 11/1/53 • D-2 for '75

NEA All-America Lawless was drafted higher than any Dallas offensive lineman since Bob Asher (now a starter with the Chicago Bears) in 1970. "He came to Florida as a tight end," said Red Hickey of Lawless. "He's a fine athlete. In fact, Lawless was the best pulling guard I saw all year. The Cowboys probably pull their guards more than anybody else, and Lawless will get out there and lead your plays. This man fits the Cowboy offense." "He'll be bigger than any guard we have," said Tom Landry. "He's young and he has great potential. We think this is a good pick."

## BOB BREUNIG • Linebacker • Arizona State Ht: 6-2 • Wt: 227 • Born: 7/4/53 • D-3 for '75

Breunig was an All-America in '74 and a three-time All-Western Athletic Conference selection. "He has size and speed and he's a hitter," said Tom Landry. "He's a definite prospect at middle line-backer." Breunig led Arizona State in defensive stats in all three of his varsity years. He showed a knack for the big play, recovering 10 fumbles, intercepting six passes and scoring two touchdowns. "It gives me satisfaction to beat the ballcarrier to the hole and see what happens," says Breunig. Bob spent vacation time in college playing the guitar and singing in a Phoenix nightspot.

## PAT DONOVAN • Defensive End • Stanford Ht: 6-4 • Wt: 250 • Born: 7/1/53 • D-4A for '75

The Cowboys saw this two-time All-America as a prospect in both the offensive and defensive lines, pointing to the athletic ability he displayed as early as high school. He was a Montana All-Stater in football and basketball and the state champion in the shot put and discus. "Donovan has great potential," said Coach Landry. "He should get bigger and stronger without sacrificing any of his speed." If Donovan, who carried a near-4.0 grade average in mechanical engineering, should make the switch to offense he would be following in the footsteps of another former Stanford defensive lineman — the Cowboys' Pro Bowl guard, Blaine Nye.

# RANDY HUGHES • Defensive Back • Oklahoma Ht: 6-4 • Wt: 200 • Born: 4/3/53 • D-4B for '75

"Hughes is a quality athlete," said Tom Landry. "He's accustomed to playing for a winner (Oklahoma was undefeated in Randy's junior and senior seasons) and he could make a contribution to our team in a hurry." An All-America in "74 and a two-time All-Big Eight choice, Hughes played safety throughout his high school and college careers. He overcame knee surgery following his junior year to intercept five passes in 1974, including three in the fourth quarter against Nebraska. Hughes' career total of 14 interceptions was only one short of the school record held by Darrell Royal. A top student, Randy was named a National Football Foundation and Hall of Fame Scholar-Athlete in '74.

### KYLE DAVIS • Center • Oklahoma

Ht: 6-4 • Wt: 240 • Born: 10/1/52 • D-5 for '75

Davis played behind All-America center Tom Brahaney (now with St. Louis) for two years, became a starter for the first time in '73, and made the Sporting News All-America team in '74. A powerful blocker in Oklahoma's record-setting Wishbone attack, Davis also is a strong and accurate snapper for punts and placements.

## ROLLIE WOOLSEY • Defensive Back • Boise State Ht: 6-1 • Wt: 182 • Born: 8/11/53 • D-6 for '75

An All-Big Sky Conference selection as a senior, Woolsey led his team with six interceptions in '74, led in punt returns and scored a touchdown in each department. Woolsey played eight-man football in high school at Grandview, Idaho, and entered Boise State to concentrate on track. He ran the 100 in 9.6 and the 60 in 6.2 and picked up enough football experience for Cowboys scouts to see him as a definite prospect as a pro cornerback.

# MITCH HOOPES • Punter • Arizona Ht: 6-1 • Wt: 210 • Born: 7/8/53 • D-8 for '75

In just two seasons as a punter at Arizona, Hoopes averaged 43.9 yards a kick in "73 and 41.8 in "74 with a long of 59. "He gets the ball off in a hurry and he kicks it very high," said the scouting report.

## ED JONES • Defensive Back • Rutgers Ht: 6-0 • Wt: 185 • Born: 6/29/52 • D-9 for '75

Because of 1974's top draft pick — Ed "Too Tall" Jones — it was inevitable jokes would be made about this Ed Jones' name. But his size was considered just right for a defensive back and his speed and quickness appeared to be pro caliber. Jones intercepted seven passes in '74 to run his career total to 14, a Rutgers record. He was an All-East selection.

# DENNIS BOOKER • Running Back • Millersville State Ht: 6-2 • Wt: 235 • Born: 4/17/50 • D-10 for '75

Booker, the first running back drafted by Dallas, averaged 6.2 yards a carry in rushing for 1,083 yards as a junior and senior at Millersville State in Millersville, Pennsylvania. Millersville is a member of the Pennsylvania State Colleges Athletic Conference, the same league that sent free agent running back Doug Dennison of Kutztown State to the Cowboys roster in '74.

# GREG KRPALEK • Center • Oregon State Ht: 6-4 • Wt: 250 • Born: 8/15/53 • D-11 for '75

A three-year starter at Oregon State and co-captain as a senior, Krpalek twice was named to the All-Pacific Coast first team. A good all-around athlete, Greg played football, basketball and baseball and was a weight man on the track team in high school at Albany, Oregon. It's pronounced Cur-PAH-lick.

## CHUCK BLAND • Defensive Back • Cincinnati Ht: 5-11 • Wt: 175 • Born: 8/5/53 • D-12 for '75

Bland spent two years as a starting safety for the Bearcats after attending Ferrum, Va., Junior College. He intercepted a total of five passes and also returned punts, including a 67-yarder for a touchdown. Chuck's big game came as a junior when he intercepted three passes in a 52-3 victory over North Texas State.

# HERBERT SCOTT • Guard • Virginia Union Ht: 6-2 • Wt: 250 • Born: 1/18/53 • D-13 for '75

"This player gives a fine winning effort," read the scouting report. "He's a good athlete with excellent quickness and body control. He could develop into a fine NFL guard." Scott played tight end and tackle at Virginia Union, as well as guard, and lettered in the shot put.

# SCOTT LAIDLAW • Running Back • Stanford Ht: 6-0 • Wt: 206 • Born: 2/17/53 • D-14 for '75

Laidlaw rushed for nearly 1,300 yards in two seasons as a starter on a pass-oriented team. His pass-catching and blocking ability also caught the eye of the scouts, who felt he would have no trouble adjusting to a pro offense. "Scott is better prepared for pro football than any other back in our conference," said Stanford offensive backfield coach Dave Currey.

# WILLIE HAMILTON • Running Back • Arizonα Ht: 5-11 • Wt: 185 • Born: 10/8/52 • D-15 for '75

Excellent speed propelled Hamilton to a 5.8 yards per carry average in two seasons at Arizona. He rushed 242 times for 1,412 yards, scored 11 touchdowns on the ground and added one on a pass reception. Willie's major at U of A was Corrections, and he plans to be a social worker or probation officer.

# PETE CLARK • Tight End • Colorado State Ht: 6-4 • Wt: 235 • Born: 4/3/52 • D-16 for '75

Clark played defensive tackle as a junior at Colorado State after transferring from Eastern Utah Junior College. He switched to tight end in 1974 and caught 11 passes for 195 yards and one touchdown. The Cowboys were impressed with Pete's athletic ability, which earned him CSU letters in football, wrestling and the shot put.

# JIM TESTERMAN • Tight End • Dayton Ht: 6-5 • Wt: 225 • Born: 8/9/53 • D-17 for '75

Testerman played no college football, but was an All-State tight end and linebacker in high school at Loveland, Ohio. The Cowboys thought enough of his potential to gamble that he can develop rapidly and play NFL football. "Football is my first love," said Jim, adding that his ambition in life was to play in the pros.

## Cowboys All-Time Draft

### 1961 (Drafted 2nd)

1. (A) NO CHOICE Choice traded along with sixth choice to Washington for EDDIE LeBARON.

1. (B) BOB LILLY T, Texas Christian University, 6-5, 242 — Choice from Cleveland for first round pick in 1962.

2. E. J. HOLUB LB, Texas Tech, 6-4, 218 (went to AFL)

3. STEW BARBER G, Penn State, 6-3, 230 (went to

4. SONNY DAVIS E, Baylor, 6-2, 210.

5. NO CHOICE Choice traded to San Francisco for GENE BABB.

6. NO CHOICE Choice traded, along with first choice, to Washington for Le-RARON

7. ART GILMORE HB, Oregon State, 6-0, 200. 8. DON TALBERT

T, Texas, 6-5, 220.
9. GLENN GREGORY HB. SMU, 6-2, 195.

10. NO CHOICE

Choice traded to Green Bay for FRED CONE. 11. NORRIS STEVENSON

HB, Missouri, 6-1, 205 12. LOWNDES SHINGLER

QB, Clemson, 6-1, 205. 13. DON GOODMAN HB, Florida, 6-0, 200.

14. BILL SHAW T, Georgia Tech, 6-3, 222 (went to AFL).

15. JULIUS VARNADO T. San Francisco State, 6-4, 220 (went to AFL)

16. JERRY STEFFEN HB, Colorado, 6-0, 190. 17. EVERETT CLOUD

HB, Maryland, 6-0, 190.

18. RANDY WILLIAMS HB, Indiana, 6-3, 208.

19. LYNN HOYEM

C, Long Beach State, 6-4, 225. 20. JERRY MORGAN QB, Iowa State, 6-3, 195.

### 1962 (Drafted 4th)

1. NO CHOICE Choice traded to Cleveland for first round pick in 1961 when Cowboys picked BOB LILLY.

2. SONNY GIBBS

QB, TCU, 6-7, 225.

3. (A) NO CHOICE Choice to Chicago for DON MERE- 3. (B) BOBBY PLUMMER G, TCU, 6-2, 235 — Choice from Cleveland for DUANE PUTNAM. 4. NO CHOICE

Choice to San Francisco for BILL HERCHMAN 5. NO CHOICE

Choice to Los Angeles for JIMMY HARRIS

6. (A) DONNIE DAVIS E, Southern University, 6-2, 235.

6. (B) GEORGE ANDRIE E. Marquette, 6-7, 247 — Choice and ALLEN GREEN from New York for FRED DUGAN.

7. NO CHOICE Choice to Los Angeles for JOHN HOUSER.

8. KEN TUREAUD B. Michigan, 6-1, 198.

9. NO CHOICE Choice 10 Baltimore for DON PERKINS

10. JOHN M. LONGMEYER G, Southern Illinois, 6-3, 230.

11. LARRY HUDAS E, Michigan State, 6-4, 208. 12. NO CHOICE

Choice to Green Bay for STEVE MEILINGER

13. ROBERT MOSES E. Texas, 6-3, 211.

14. HAROLD HAYS® G. Southern Mississippi, 6-3, 218. GUY REESE

T, SMU, 6-5, 238 16. ROBERT JOHNSTON

T, Rice, 6-4, 215. 17. RAY JACOBS T, Howard Payne, 6-3, 265 (went to AFL).

18. DAVE CLOUTIER® B, Maine, 6-0, 195 (went to AFL).

19. PAUL HOLMES T, Georgia, 6-5, 220.

20. AMOS BULLOCKS B, Southern Illinois, 6-1, 197.

### 1963 (Drafted 6th)

1. LEE ROY JORDAN LB, Alabama, 6-2, 210,

2. NO CHOICE Choice traded, along with ninth choice, to Chicago for CHUCK HOWLEY.

3. JIM PRICE LB, Auburn, 6-3, 225.

4. WHALEY HALL®

G, Mississippi, 6-3, 230.

5. NO CHOICE Choice traded to New York for DICK NOLAN.

6. NO CHOICE Choice traded to Green Bay for JOHN SUTRO.

7. MARY CLOTHIER G, Kansas, 6-4, 220.

\*Drafted as Future

8. NO CHOICE Choice traded to Green Bay for LEE FOLKINS

9. NO CHOICE Choice traded to Chicago.

10. ROD SCHEYER T, Washington, 6-2, 220. 11. RAY SCHOENKE

C, SMU, 6-3, 225. 12. BILL PERKINS B, Iowa, 6-2, 218.

13. PAUL WICKER® T, Fresno State, 6-5, 248.

14. LOU CIOCI LB, Boston College, 6-2, 225.

15. JERRY OVERTON B. Utah, 6-2, 192.

16. DENNIS GOLDEN T, Holy Cross, 6-4, 235,

17. ERNEST PARKS® G, McMurry, 6-4, 230 (went to AFL).

18. BILL FRANK T, Colorado, 6-4, 250.

19. JIM STIGER B, Washington, 5-11, 195.

20. TOMMY LUCAS E, Texas, 6-3, 218.

### 1964 (Drafted 4th)

1. NO CHOICE Choice traded to Pittsburgh for BUDDY DIAL.

2. MEL RENFRO B, Oregon, 6-0, 195. 3. NO CHOICE

Choice traded to Los Angeles for BOB LONG and JOHN MEYERS.

4. PERRY LEE DUNN B, Mississippi, 6-2, 205.

5. NO CHOICE Choice traded to Green Bay for GARY BARNES.

6. (A) BILLY LOTHRIDGE QB, Georgia Tech, 6-1, 188.

6. (B) JIM CURRY E, Cincinnati, 6-4, 215 - Choice from Cleveland for ANDY CVERC-

6. (C) JIMMY EVANS
E, Texas Western, 6-1, 194—
Choice from Green Bay for JERRY NORTON.

7. BOB HAYES° WR, Florida A & M, 5-11, 189.

8. AL GEVERINK

B, UCLA, 6-2, 190.

9. JAKE KUPP E, Washington, 6-3, 215.

10. ROGER STAUBACH® QB, Navy, 6-2, 190.

11. BOBBY CRENSHAW G. Baylor, 6-3, 230 (went to 12. JOHNNY NORMAN E. Northwestern Louisiana, 6-1,

13. JERRY RHOME QB, Tulsa, 6-0, 185.

185

14. JIM WORDEN LB, Wittenberg, 6-1, 230.

15. BILL VAN BURKLEO B. Tulsa, 5-11, 185.

16. PAUL CERCEL C. Pittsburgh, 6-2, 222.

17. HARRY ABELL E. Missouri, 6-3, 212 (went to

18. NO SELECTION Player chosen not eligible.

19. H. D. MURPHY B, Oregon, 6-0, 190.

20. JOHN HUGHES L3 SMU 6-2, 220.

### 1965 (Drafted 5th)

1. CRAIG MORTON QB, California, 6-4, 215.

2. MALCOLM WALKER

LB, Rice, 6-4, 245. 3. NO CHOICE

Choice traded to Green Bay (who traded it to New York) for JOHN ROACH

4. (A) JIM SIDLE B, -Auburn, 6-2, 215.

4. (B) BOB SVIHUS T, USC, 6-4, 240 (went to AFL)

— Choice from Detroit for SONNY GIBBS.

5. ROGER PETTEE LB, Florida, 6-4, 230.

6. SONNY UTZ RB, VPI, 5-11, 215.

7. BRIG OWENS B, Cincinnati, 5-11, 183.

8. RUSSELL WAYT LB, Rice, 6-4, 235.

9. JIM ZANIOS FB, Texas Tech, 6-0, 215. 10. GAYLON McCOLLOUGH

C, Alabama, 6-3, 215. 11. JETHRO PUGH

T, Elizabeth City State, 6-6, 255.

12. ERNIE KELLERMAN QB, Miami (Ohio), 6-0, 175.

13. JACK SCHRAUB E, California, 6-6, 210. 14. GARRY PORTERFIELD

E, Tulsa, 6-3, 235. 15. GENE FOSTER

B. Arizona State, 6-0, 195 (went to AFL). 16. DOUG McDOUGAL

E, Oregon State, 6-4, 228. 17. MITCH JOHNSON

T, UCLA, 6-4, 245. 18. MARTIN AMSLER

T, Evansville, 6-5, 250. 19. MARY RETTENMUND HB, Ball State, 5-10, 195.

20. RON BARLOW® T, Kansas State, 6-2, 230.

### 1966 (Drafted 5th)

1. IOHN NILAND

G. Iowa, 6-3, 245.

2. WILLIE TOWNES\* DE. Tulsa. 6-5. 265.

3. NO CHOICE Choice to San Francisco for LEON

DONOHUE. 4. NO CHOICE

Choice to Baltimore for RALPH NEELY.

5. (A) NO CHOICE Choice to San Francisco for J. D.

SMITH. 5. (B) WALT GARRISON RB, Oklahoma State, 6-0, 209 — Choice from Baltimore thru Detroit for AMOS MARSH.

6. BOB DUNLEVY E, West Virginia, 6-4, 195.

7. ART ROBINSON E, Florida A & M, 6-0. 208.

8. DON KUNIT RB Penn State 6-2, 200.

9. DARRELL ELAM FL, West Virginia Tech, 6-2, 189.

10. MASON MITCHELL RB, Washington, 6-1, 170.

11. AUSTIN DENNEY® E. Tennessee, 6-2, 225.

12. (A) LES SHY RB. Long Beach State, 6-1, 200

— Choice from Pittsburgh for LEE FOLKINS.

12. (B) CRAIG BAYNHAM® RB, Georgia Tech, 6-1, 200.

B, South Carolina, 6-2, 216.

14. LEWIS TURNER RB, Norfolk State, 6-2, 183.

15. MARK GARTUNG® DT, Oregon State, 6-4, 255. 16. TOM PIGGEE

RB, San Francisco State, 5-11, 200 17. GEORGE ALLEN

T, West Texas State, 6-7, 245 (went to AFL). 18. STEVE ORR

DT, Washington, 6-4, 230.

19. BYRON JOHNSON E. Central Washington State, 6-5.

20. LOU HUDSON FL, Minnesota, 6-5, 220.

### 1967 (Drafted 23rd)

1. NO CHOICE Choice given along with second and two fifths, to Houston for RALPH NEELY.

2. NO CHOICE NEELY trade

3. PHIL CLARK DB. Northwestern, 6-2, 207.

4. CURTIS MARKER G, Northern Michigan, 6-2, 253.

5. (A) NO CHOICE

Choice and JIM STEFFEN from Washington for BRIG OWENS, MITCH JOHNSON & JAKE KUPP: NEELY trade.

5. (B) NO CHOICE Choice from Cleveland for JOE BOB ISBELL: NEELY trade.

5. (C) NO CHOICE Choice to Green Bay for HENRY GREMMINGER.

6. SIMS STOKES

E. Northern Arizona, 6-1, 198. 7. RAYFIELD WRIGHT

T. Ft. Valley State, 6-7, 235. 8. STEVE LAUB

QB, Illinois Wesleyan, 6-1, 190. 9. BYRON MORGAN

DB Findlay (Ohio), 6-3, 212, 10. EUGENE BOWEN

RB, Tennessee A&I, 5-8, 210.

11. PAT RILEY E. Kentucky, 6-2, 205

12. HAROLD DETERS North Carolina State, 6-0, 200

13. AL KERKIAN DE Akron. 6-6. 235.

14. TOM BOYD

G. Tarleton State, 6-3, 250.

15. LEAVIE DAVIS DB, Edward Waters College (Flori-da), 6-4, 210.

16. PAUL BROTHERS

HB, Oregon State, 6-1, 195. 17. GEORGE ADAMS

LB, Morehead State (Kentucky), 6-2, 218.

### 1968 (Drafted Alternately 20th. 19th. 21st)

1. DENNIS HOMAN FL, Alabama, 6-1,

2. DAVID McDANIELS E. Mississippi Valley, 6-4, 200.

3. (A) NO CHOICE Choice to Minnesota for LANCE RENTZEL.

3. (B) ED HARMON LB, Louisville, 6-4, 246 — Choice from Chicago for AUSTIN DEN-NEY and MAC PERCIVAL.

4. (A) NO CHOICE Choice to New Orleans for LARRY STEPHENS.

4. (B) JOHN DOUGLAS

LB, Missouri, 6-2, 215 — Choic from New York for JIM COLVIN.

5. BLAINE NYE G. Stanford, 6-4, 255.

6. D. D. LEWIS LB, Mississippi State, 6-1, 210.

7. BOB TAUCHER T, Nebraska, 6-4, 251.

8. FRANK BROWN DE, Albany (Ga.) State, 6-3, 249.

9. KEN KMIEC DB. Illinois, 6-2, 187.

10. BEN OLISON FL, Kansas, 6-1, 170.

11. RON SHOTTS RB, Oklahoma, 6-0, 206.

12. WILSON WHITTY

LB, Boston University, 6-3, 224.

13. CARTER LORD TE, Harvard, 6-2, 214.

14. RON WILLIAMS

DB, West Virginia, 6-2, 190. 15. TOMMY LUNCEFORD P, Auburn, 6-2, 202.

16. LARRY COLE DE. Hawaii. 6-5. 250.

17. GEORGE NORDGREN RB, Houston, 6-0, 200. 1969

### (Drafted Alternately 24th, 23rd, 22nd)

1. CALVIN HILL RB, Yale, 6-3, 230.

2. RICHMOND FLOWERS

WR, Tennessee, 6-0, 183.
3. (A) TOM STINCIC B. Michigan, 6-2.

3. (B) HALVOR HAGEN DE, Weber State, 6-5, 250— Choice from San Francisco for HAROLD HAYS.

4. NO CHOICE Choice to New Orleans for DAVE SIMMONS.

5. (A) NO CHOICE Choice to Baltimore for ANDY STYNCHULA.

5. (B) CHUCK KYLE LB, Purdue, 6-1, 220 - Choice from Los Angeles for COY BACON. 6. RICH SHAW

FL, Arizona State, 6-4, 205. 7. LARRY BALES

WR, Emory & Henry, 5-11, 185. 8. ELMER BENHARDT

LB, Missouri, 6-2, 200. 9. CLAXTON WELCH RB, Oregon, 5-11, 200. 10. STUART GOTTLIEB

G, Weber State, 6-5, 250.

11. CLARENCE WILLIAMS DT, Prairie View A & M, 6-5,

12. BOB BELDEN QB, Notre Dame, 6-2, 210.

13. RENE MATISON WR, New Mexico, 6-0, 185.

14. GERALD LUTRI , Northern Michigan, 6-4, 256.

15. BILL JUSTUS DB, Tennessee, 6-1, 180.

16. FLOYD KERR DB, Colorado State, 6-3, 195.

17. BILL BAILEY DT, Lewis & Clark, 6-4, 260.

### 1970 (Drafted 23rd)

1. DUANE THOMAS RB, West Texas, 6-1, 220.

2. (A) BOB ASHER T, Vanderbilt, 6-5, 250 — Choice from Chicago for CRAIG BAYN-HAM and PHIL CLARK.

2. (B) MARGENE ADKINS , Henderson J. C., 5-10, 183.

3. (A) CHARLIE WATERS CB, Clemson, 6-1, 193 — Choice from Houston through Cleveland for JERRY RHOME.

3. (B) STEVE KINER LB, Tennessee, 6-1, 220 — Choice from Cleveland for JERRY RHOME

3. (C) DENTON FOX Texas Tech, 6-2, 4. JOHN FITZGERALD

Boston College, 6-4, 265. 5. NO CHOICE

Choice to St. Louis for BOBBY JOE CONRAD.

6. PAT TOOMAY DE, Vanderbilt, 6-5, 230. 7. DON ABBEY

LB. Penn State, 6-2, 252. 8. JERRY DOSSEY

G, Arkansas, 6-4, 244 9. ZENON ANDRUSYSHYN K, UCLA, 6-2, 212.

10. PETE ATHAS S, Dade J. C., 6-0, 186.

11. IVAN SOUTHERLAND DT. Clemson, 12. JOE WILLIAMS

RB, Wyoming, 6-1 13. MARK WASHINGTON

CB, Morgan State, 5-11, 183. 14. JULIAN MARTIN WR, North Carolina Central,

15. KEN DeLONG TE, Tennessee, 6-2, 223.

16. SEABERN HILL CB, Arizona State,

17. GLENN PATTERSON C, Nebraska, 6-3, 220.

#### 1971 (Drafted 25th) 1. TODY SMITH

DE. Southern California, 6-5, 250. 2. ISAAC THOMAS

CB, Bishop, 6-2, 190. 3. (A) SAM SCARBER RB, New Mexico, 6-2, 235 — Choice from St. Louis for JOHN WILBUR.

3. (B) BILL GREGORY Wisconsin, 6-5, 240.

4. (A) JOE CARTER TE, Grambling, 6-3, 219 — Choice from New Orleans for WILLIE TOWNES.

4. (B) BUDDY MITCHELL Mississippi, 6-5, 232.

5. RON KADZIEL LB, Stanford, 6-3, 215.

6. STEVE MAIER WR, Northern Arizona, 6-3, 192.

7. BILL GRIFFIN T-G, Catawba, 6-5, 250.

8. RON JESSIE WR, Kansas, 6-0, 9. HONOR JACKSON

WR. Pacific, 6-2, 190.

10. RODNEY WALLACE

DT, New Mexico, 6-5, 260. 11. ERNEST BONWELL

LB. Lane College, 6-4, 225.

12. STEVE GOEPEL QB, Colgate, 6-11/2, 200. 13. JAMES FORD

RB, Texas Southern, 6-0, 200. 14. TYRONE COUEY DB, Utah State, 6-11/2, 194.

15. BOB YOUNG TE, Delaware, 6-5, 16. JOHN BRENNAN

T, Boston College, 6-21/2, 260.

17. JOHN BOMER C. Memphis State, 6-3, 230.

### 1972 (Drafted 26th)

1. BILL THOMAS

RB, Boston College, 6-2, 225
2. (A) ROBERT NEWHOUSE RB, Houston, 5-10, 202 — Choice from New England for HALVOR HAGEN and HONOR JACKSON. 2. (B) JOHN BABINECZ LB, Villanova, 6-1, 222 — Choice from New Orleans for MARGENE ADKINS.

2. (C) CHARLES MCKEE WR. Arizona, 6-2, 199. 3. (A) MIKE KELLER

LB, Michigan, 6-4, 221 — Choice from New England for HALVOR HAGEN and HONOR JACKSON.

3. (B) MARY BATEMAN

P-K, Utah, 6-4, 213. 4. (A) TIM KEARNEY LB, Northern Michigan, 6-2, 225
— Choice from New Orleans for
JOE WILLIAMS.

4. (B) ROBERT WEST

WR, San Diego State, 6-4, 218

— Choice from New England for STEVE KINER.

4. (C) CHARLES ZAPIEC LB, Penn State, 6-2, 222 — Choice from Detroit for RON JESSIE. 4. (D) NO CHOICE

Choice to New Orleans for DON 5. NO CHOICE

Choice to San Diego for TONY LISCIO. 6. CHARLES BOLDEN

DB. lowa, 6-3, 195. 7. NO CHOICE

Choice to Chicago for LEE ROY CAFFEY.

8. RALPH COLEMAN LB, North Carolina A&T, 6-4, 216.

9. ROY BELL 5-10, 208, 10. RICHARD AMMAN

DE, Florida State, 6-5, 234. 11. LONNIE LEONARD T-G, North Carolina A&T, 6-4,

12. JIMMY HARRIS WR, Ohio State, 5-10, 180.

TE, Amherst, 6-3, 21

14. ALAN THOMPSON

RB. Wisconsin, 6-0, 225.

15. CARLOS ALVAREZ

WR, Florida, 5-10, 16. GORDON LONGMIRE

QB, Utah, 6-1. 17. ALFONSO CAIN DT. Bethune-Cookman, 6-3, 271.

#### 1973 (Drafted Alternately 20th. 22nd and 21st)

1. BILLY JOE Dupree

TE, Michigan State, 6-4, 22
2. (A) GOLDEN RICHARDS WR, Hawaii, 6-0, 172 — Choice from Green Bay for RON WIDBY and IKE THOMAS.

2. (B) NO CHOICE Choice to Chicago as compensa-tion for signing JACK CONCAN-NON.

3. (A) HARVEY MARTIN DT, East Texas State, 6-5, 262

— Choice from Houston through
New Orleans for TOM STINCIC.

3. (B) NO CHOICE Choice to New England for RON SELLERS

4. DRANE SCRIVENER DB, Tulsa, 6-0, 176 5. BRUCE WALTON

T. UCLA, 6-6, 251.

- 6. BOB LEYEN G, Yale, 6-4, 256. 7. RODRIGO BARNES LB, Rice, 6-1, 215. 8. DAN WERNER QB, Michigan State, 6-4, 195.
- 9. MIKE WHITE CB, Minnesota, 6 10. CARL JOHNSON
- Tennessee 6-1 225 11. GERALD CASWELL
- G. Colorado State, 6-4, 250. 12. JIM ARNESON
- G, Arizona, 6-3, 236. 13. JOHN SMITH
- 14. BOB THORNTON
- G-C, North Carolina, 6-3, 234. 15. WALT BAISY
- Grambling, 6-2, 222. 16. JOHN CONLEY TE, Hawali, 6-2, 228. 17. LES STRAYHORN
- RB, East Carolina, 5-10, 205.

### 1974

### (Drafted Alternately 22nd, 21st, 20th and 23rd)

- 1. (A) ED JONES DE, Tennessee State, 6-8, 260
  — Choice from Houston for TODY
  SMITH and BILLY PARKS.
- 1. (B) CHARLEY YOUNG RB, North Carolina State, 6-1,
- 2. NO CHOICE Choice and RON SELLERS to Miami for OTTO STOWE.

  3. (A) DANNY WHITE
- QB, Arizona State, 6-2, 180 Choice from Houston for TODY SMITH and BILLY PARKS.

- 3. (B) CAL PETERSON
- LB, UCLA, 6-3, 218. 4. (A) KEN HUTCHERSON LB, Livingston State, 6-1, 214

  — Choice from Oakland for GLOS-TER RICHARDSON.
- 4. (B) ANDY ANDRADE RB-DB. Northern Michigan, 5-11.
- 5. JOHN KELSEY
- T, Missouri, 6-6, 226. 5. JIM BRIGHT
- UCLA, 6-1 7. RAYMOND NESTER
- LB, Michigan State, 6-2, 224. 8. MIKE HOLT
- DB, Michigan State, 5-11, 176. 9. BILL DULIN
- T, Johnson C. Smith, 6-6, 244. 10. DENNIS MORGAN
- DB, Western Illinois, 5-11, 203. 11. HARVEY McGEE
- WR, Southern Mississippi, 6-2, 12. KEITH BOBO
- QB. Southern Methodist, 6-3, 196.
- 13. FRED LIMA
- 14. DOUG RICHARDS DB. Brigham Young, 6-4, 185. 15. BRUCE CRAFT
- DT, Geneva, Pa., 6-4, 232. 16. GENE KILLIAN
- Tennessee, 6-4 17. LAWRIE SKOLROOD T. North Dakota 6-5, 230,

### 1975

### (Drafted 18th)

1. (A) RANDY WHITE DE, Maryland, 6-4, 250.

— Choice from N. Y. Giants for CRAIG MORTON.

- 1. (B) THOMAS HENDERSON LB, Langston, 6-2, 214.
- 2. BURTON LAWLESS
- G Florida 6-4 253 3. BOB BREUNIG
- LB. Arizona State, 6-2, 236. 4. (A) PAT DONOVAN DE, Stanford, 6-5, 240.

  — Choice from Houston for MIKE MONTGOMERY.
- 4. (B) RANDY HUGHES
- DB, Oklahoma, 6-4, 209. 5. (A) KYLE DAVIS C, Oklahoma, 6-3, 240.

  — Choice from Green Bay for JACK CONCANNON.
- 5. (B) NO CHOICE Choice to Cincinnati for CLINT LONGLEY.
- 6. ROLLIE WOOLSEY DB, Boise State, 6-1, 175.
- 7. MICHAEL HEGMAN LB, Tennessee State, 6-4, 220.
- 8. MITCH HOOPES
- P. Arizona, 6-0, 210. 9. ED JONES
- DB, Rutgers, 6-0, 193. 10. DENNIS BOOKER
- RB, Millersville State, 6-1, 235. 11. GREG KRPALEK
- C, Oregon State, 6-5, 242. 12. CHUCK BLAND
- DB, Cincinnati, 5-11, 188. 13. HERBERT SCOTT
- G, Virginia Union, 6-2, 248.
- 14. SCOTT LAIDLAW RB, Stanford, 6-0, 206
- 15. WILLIE HAMILTON RB, Arizona, 5-11, 182. 16. PETE CLARK
- TE, Colorado State. 6-4, 234.
- 17. JIM TESTERMAN TE, Dayton, 6-5, 225.

RIRTHDATE HOW ACO

### Dallas Cowboys 1975 Rookie Roster COLLEGE

NAME	rus.	п1.	AA 1 .	DIKITIVALE		*** *******
Adzima, Stephen	DT	6-5	250	7/11/53	FA	Wm. Patterson
Barkum, Melvin	WR	6-0	190	6/4/53	FA	Mississippi
Bland, Chuck		5-Ĭ1	175	8/5/53	D-12	Cincinnati
		6-2	235	4/17/50	D-10	Millersville
Booker, Dennis			250	8/22/53	FA	Montana State
Boyle, Jim		6-4			D-3	Arizona State
Breunig, Bob		6-2	227	7/4/53		UCLA
Bright, Jim	DB	6-1	210	6/10/52	D-6-'74	
Burton, Albert	DE	6-5	250	3/30/52	FA	Bethune-Cookman
Busch, Mick	S	5-10	180	8/13/52	FA	Northern Colorado
Chancy, Walter	.WR	6-1	180	1/26/53	FA	Carroll
Childers, Michael	DB-P	6-0	190	5/4/51	FA	Utah State
Christman, Scott		6-2	196	3/17/52	FA	Oklahoma State
Clark, Pete	ŤF	6-4	235	4/3/52	D-16	Colorado State
Davie Kulo	'-	6-4	240	10/1/52	D-5	Oklahoma
Davis, Kyle	WiD		160	1/30/52	FA	West Texas State
Dickson, Tracy		5-10		12/17/52	FÂ	Montana State
Dodds, Steve	08	6-2	190		D-4A	Stanford
Donovan, Pat	<u>. 1</u>	6-4	250	7/1/53		Virginia Union
Dreher, Damon		6-1	218	10/10/50	FA	
Eshbaugh, Bob	Р	6-0	190	2/11/53	FA	Marshall
Ezzo, William	S	5-6	155	10/7/52	FA	Ohio State
Fairley, Leonard	DB	5-11	186	1/2/51	FA	Alcorn A&M
Farmer, Jim		6-0	195	7/11/52	FA	Azuza Pacific
Fish, Daniel		6-3	250	12/31/51	FA	Catawba
1 ion, bunch		0 )		,,		

(Continued on next page)

# Dallas Cowboys 1975 Rookie Roster (Cont. from page 55)

NAME	POS.	HT.	WT.	BIRTHDATE	HOW ACQ	COLLEGE
Fonteno, David	LB	6-2	225	11/4/52	FA	Texas Southern
		6-4	235	7/23/53	FA	Texas A&M
Hamilton, Willie	. WK	5-11	185	10/8/52	D-15	Arizona
Harris Keith	ub	6-0	190	6/27/52	FA	Georgia
Hartshorn, Bob Henderson, Thomas	IE	6-1	205	7/2/51	FA	West Chester State
Henderson, Thomas	LB	6-2	220	3/1/53	D-1B	Langston
Hewitt Scott	DE	6-1	218	9/6/53 4/27/53	FA	North Dakota
Hicks, Andrew	KB	6-0 6-4	200	4/2//55	FA	Morehouse Adams State
Hill, Duane	. WK	6-4	200 225	4/26/51 4/4/54	FA FA	West Chester State
Hinton, Mel	DT	6-4	250	9/3/50	FA	Delta State
Holt Konneth	DB	6-4	195	11/8/52	FA	Florida A&M
Hoones Mitch	٠٠٧٥	6-1	210	7/8/53	D-8	Arizona
Howard Percy	S-WR	6-4	210	1/21/52	FA	Austin Peay
Holt, Kenneth Hoopes, Mitch Howard, Percy Hughes, Randy James, Walter	DB	6-4	200	4/3/53	D-4B	Oklahoma
James, Walter	RB	5-9	195	9/3/51	FA	Florida A&M
Jefferson, Roderick Johnson, Wayne	.WR	5-11	187	11/4/53	FA	Albany State
Johnson, Wayne	.WR	6-1	187	1/22/50	FA	Houston
Jones, Ed Jordan, Edward Jorgensen, Paul Karns, John	DB	6-0	185	6/29/52 10/27/52	D-9	Rutgers
Jordan, Edward	RB	6-0	190	10/27/52	FA	Southern U.
Jorgensen, Paul	. QB	6-3	195	3/9/53	FA	Western Michigan
Karns, John	.K-P	6-1	175	7/26/54	FA	LaVerne College
Repley, Danny	· · rR	6-0	213	9/24/53	FA	East Carolina
Kier, Patrick	٠ي	6-2	250	1/7/53	FA	Miami (Ohio)
Krpalek, Greg		6-4	250 206	8/15/53 2/17/53	D-11	Oregon State Stanford
Kepley, Danny Kief, Patrick Krpalek, Greg Laidlaw, Scott Lantry, Mike	KB	6-0 6-2	200	4/1//33 4/35/40	D-14 FA	Michigan
Lawless, Burton		6-2 6-4	250	6/25/48 11/1/53	D-2	Florida
London, Eddie	ne ne	6-2	184	2/29/52	FA	Norfolk State
McDaniel David	DR	6-0	175	5/1/53	FA	Arkansas College
McGriff, Lee	WR	5-9	170	10/3/53	FA	Florida
McKinney lim	UB	6-i	185	10/3/53 9/8/53	FA	Auburn
Matthews, James	.WR	6-0	181	2/23/51	FA	Tennessee A&I
Matthews, James Merkerson, Harold	.WR	6-0	185	3/6/50	FA	Morris Brown
Nash, Billy Ray	RB	6-0	194	3/5/53	FA	Claremont
Nickerson, Alphonso	LB	6-4	240	8/3/51	FA	Texas A&I
Oknaknu, Joe	K	6-0	205	1/17/49	FA	West Virginia
Page, Wichael	มห	6-0 5-11	181 180	8/7/53 12/12/53	FA	Harvard Wagner College
Parker Paul	٠۶	6-4	250	8/25/53	FA FA	Florida
Okhakhu, Joe Page, Michael Parisi, Anthony Parker, Paul Parks, Terry Porter, Russell	b	6-4	230	5/6/53	FA FA	Drexel
Porter Russell	· i R	6-0	218	1/8/51	FA	Mississippi Valley
		5-11	178	10/9/49	FA	Alcorn A&M
Powell, Curtis Purdy, David Ratliff, Jesse	LB	6-1	224	9/27/53	FÃ	Delaware State
Purdy, David	QB	6-2	190	1/9/53	FA	Ohio State
Ratliff, Jesse	ĎB	6-2	185	2/3/53	FA	Cincinnati
Richards, Doug Roberts, Wayne Sanchez, Alfred	DB	6-2	182	8/16/52	D-14-'74	Brigham Young
Roberts, Wayne	LB	6-2	220	12/15/52	FA	Ball State
Sanchez, Alfred	RB	5-11	190	1/8/53	FA	Southern U.
Schuette, Craig	G	6-3	250	2/21/53	FA	Southern Illinois
Scott, Herbert Scrivener, Drane Shaunessy, Michael Shaw, David	G	6-2	250	1/18/53	D-13 D-4-'73	Virginia Union Tulsa
Sharmery Michael	08	6-0 6-3	176 225	1/28/51 10/10/51	D-4- 73 FA	Whitworth
Shaw David	G	5-10	173	4/11/53	FA	Prairie View A&M
Swainey Tony	DD	6-2	197	4/9/53	FÂ	Guilford
Swainey, Tony Taroli, Raymond	RB	5-11	188	3/11/52	FA	Oregon State
Tactorman lim	TE	6-5	225	8/9/53	D-17	Dayton
Thomas, Ben	. DB	5-11	188	2/1/51	FA	Kentucky
Thomasek, George	T	6-3	250 250	12/4/53	FA	Columbia
Thomas, Ben Thomasek, George Trahan, Warren Turner, Charles	DT	6-3	250	1/31/53	FA	Texas A&M
Turner, Charles	WR	6-0	190	6/23/54	FA	Clark College
Warren, Jerry White, Randy	WR	6-1	190	6/11/52	FA	Lewis & Clark Maryland
Williams Malann	LB	6-4	245	1/15/53	D-1A	Ohio
Williams, Malcom	DR	5-11	185 250	9/29/51 8/2/52	FA FA	Dakota Wesleyan
Withorne, Steven Woolsey, Rollie	u	6-3	182	8/2/52 8/11/53	D-6	Boise State
Young, John	של	6-1 6-3	245	9/29/51	FA	Fayetteville
Zorn, Jim	. QB	6-2	195	5/10/53	FÃ	Cal Poly Pomona

# Dallas Cowboys 1975 Veteran Roster

		•				NFL	
NO.	NAME	POS.	HT.	WT.	BIRTHDATE	YR.	COLLEGE
	Arneson, Jim	C.C	6-3	252	1/7/51	3	Arizona
64	Arriesul, Jill	CB	6-3	205	9/8/50	2	Prairie View
27	Austin, Hise	CD	6-1	185	3/3/51	4	Stanford
31	Barnes, Benny	UD	5-10	185	10/3/49	2	Florida State
10	Carrell, Duane	ne ne	6-5	250	11/15/46	8	Hawaii
63	Cole, Larry	DD.	6-0	195	12/18/51	2	Kutztown State
21	Dennison, Doug	TE	6-4	228	3/7/50	3	Michigan State
89	DuPree, Billy Joe	IE	6-1	225	12/14/39	13	Auburn
52	Edwards, Dave	LD	6-5	255	4/16/48	-š	Boston College
62	Fitzgerald, John	6	5-7	195	7/10/45	4	None
15	Fritsch, Toni	N		226	12/16/51	4	Amherst
84	Fugett, Jean	IE	6-3	205	7/23/44	10	Oklahoma State
32	Garrison, Walt		6-0	200	2/4/51	ĩ	Rutgers
11	Gasienieca, Leo	ay.	6-2	184	12/26/52	ī	Harding
13	Gooden, Tom Ed	QB-P	6-2	212	2/10/40	14	Utah State
34	Green, Cornell	3	6-3			<b>5</b>	Wisconsin
77	Gregory, Bill	וע	6-5	252	12/14/49	6	Ouachita
43	Harris, Cliff	§	6-1	190	11/12/48	2	UCLA
1	Herrera, Efren	K	5-9	185	7/30/51	2	Jackson State
86	Houston, Bill	. WR	6-3	208	8/22/51	2	Seattle
87	Howard, Ron	TE	6-4	225	3/3/51	2	Livingston St.
59	Hutcherson, Ken	LB	6-0	218	7/14/52	2	Tennessee St.
72	Jones, Ed	DE	6-9	260	2/23/51		Alabama
55	Jordan, Lee Roy	LB	6-1	221	12/27/41	13	Tennessee
60	Killian, Gene	G	6-4	250	9/22/52	2	lowa
18	Kokolus, Harry	K	5-10	180	5/25/52	1	
50	Lewis, D. D	LB	6-1	218	10/16/45	7	Mississippi St.
74	Lilly, Bob	DT	6-5	260	7/26/39	15	Texas Christian Abilene Christ.
19	Longley, Clint	QB	6-1	193	7/28/52	2	
79	Martin, Harvey	DE	6-5	250	11/16/50	3	East Texas St. Western Illinois
37	Morgan, Dennis	RB	5-11	195	6/26/52	2	Texas Tech
17	Napper, Charles	QB	6-1	195	11/12/49	.1	
73	Neely, Ralph	T	6-6	260	9/12/43	11	Oklahoma
44	Newhouse, Robert	RB	5-10	200	1/9/50	4	Houston
76	Niland, John	G	6-3	250	2/29/44	10	lowa
61	Nye, Blaine		6-4	255	3/29/46	8	Stanford
88	Pearson, Drew	. WR	6-0	180	1/12/51	3	Tulsa
58	Peterson, Calvin		6-3	220	10/16/52	2	UCLA
75	Pugh, Jethro		6-6	250	7/3/44	11	Eliz, City State
20	Renfro, Mel	CB	6-0	190	12/30/41	12	Oregon
83	Richards, Golden		6-0	183	12/31/50	3	Hawaii
12	Staubach, Roger		6-3	197	2/5/42	7	Navy
40	Strayhorn, Les	ŘB	5-10	200	9/1/51	3	East Carolina
57	Walker, Louie	LIB	6-1	218	7/23/52	2	Colorado State
71	Wallace, Rodney		6-5	250	2/10/49	4	New Mexico
	Walton, Bruce	T	6-6	252	6/14/51	3	UCLA
78 46	Washington, Mark	CR	5-11	186	12/25/47	6	Morgan State
	Waters, Charlie	55	6-2	193	9/10/48	6	Clemson
41	Wright, Rayfield	<del>.</del>	6-6	260	8/23/45	9	Fort Valley St.
70	Wingfit, Rayingia	PR	6-1	210	10/13/52	2	N. Carolina St.
30	Young, Charles	ND	0-Y	210	10/10/02	_	_

## **Cowboys All-Time Roster**

Adderley, Herb, CB, Mich. St., 1970-72 Adkins, Margene, WR, Henderson J.C., 1970-71 1970-71
Alworth, Lance, WR, Arkansas, 1971-72
Andrie, George, DE, Marquette, 1962-72
Arneson, Jim, G-C, Arizona, 1973-74
Asher, Bob, T, Vanderbilt, 1970
Babb, Gene, LB-RB, Austin College, 1960-61
Babinecz, John, LB, Villanova, 1972-73
Baker, Sam, P-K, Oregon State, 1962-63
Barnes, Benny, CB, Stanford, 1972-74
Barnes, Rodrigo, LB, Rice, 1973-74
Bateman, Marv, P, Utah, 1972-74
Bateman, Marv, P, Utah, 1972-74
Bateman, Craig, RB, Georgia Tech, 1967-69 Bateman, Marv, P. Utah, 1972-74
Baynham, Craiq, RB, Georgia Tech, 1967-69
Belden, Bob, QB, Notre Dame, 1969-70
Bercich, Bob, S, Michigan State, 1960-61
Bishop, Dick, TE, Maryland, 1960-61
Bishop, Don, CB, CCLA, 1960-65
Boeke, Jim, T, Heidelberg, 1964-67
Borden, Nate, DE, Indiana, 1960-61
Braatz, Tom, LB, Marquette, 1960
Braatz, Tom, LB, Marquette, 1960-61
Brack, Clyde, DT, Utah State, 1962-63
Brown, Otto, CB-S, Prairie View, 1969
Bullocks, Amos, RB, So. III., 1962-64
Burkett, Jackie, LB, Auburn, 1968-69
Butler, Bill, S, Chattanooga, 1960
Caffey, Lee Roy, LB, Texas A&M, 1971
Carrell, Duane, P, Florida State, 1974
Clark, Mike, K, Texas A&M, 1968-71, 1973 Clark, Mike, K. Texas A&M, 1968-71, 1973 Clark, Monte, T. Southern California, 1962 Clark, Phil, CB-S, Northwestern, 1967-69 Clarke, Frank, TE-WR, Colorado, 1960-67 Clarke, Frank, TE-WR, Colorado, 1980-67
Cole, Larry, DE-DT, Hawaii, 1968-74
Coleman, Ralph, LB, N. Car., A&T, 1972
Colvin, Jim, DT, Houston, 1964-66
Cone, Fred, K, Clemson, 1960
Connelly, Mike, C, Utah State, 1960-67
Conrad, Bobby Joe, WR, Texas A&M, 1969
Cronin, Gene, DE, Pacific, 1960
Cvercko, Andy, G, Northwestern, 1961-62
Daniels, Dick, S, Pacific [Ore.], 1966-68
Davis, Sonny, LB, Baylor, 1961
Dennison, Doug, RB, Kutztown State, 1974
Deters, Harold, K, North Carolina St., 1967
Dial, Buddy, WR, Rice, 1964-66
Dickson, Paul, T, Baylor, 1960 Dickson, Paul, T.T., Baylor, 1960 Diehl, John, DT, Virginia, 1965 Ditka, Mike, TE, Pittsburgh, 1969-72 Doelling, Fred, S. Pennsylvania, 1960 Donohue, Leon, G. San Jose State, 1965-67 Doran, Jim, WR, Iowa State, 1960-61 Douglas, Merrill, RB, Utah, 1961 Dowdle, Mike, RB-LB, Texas, 1960-62 Dugan, Fred, WR, Dayton, 1960 Dunn, Perry Lee, RB, Mississippi, 1964-65 Dupre, L. G., RB, Baylor, 1960-61 DuPree, Billy Joe, TE, Michigan St., 1973-74 East, Ron, DT, Montana State, 1967-70 Edwards, Dave, LB, Auburn, 1963-74 Falls, Mike, G, Minnesota, 1960-61 Fisher, Ray, T, Eastern Illinois, 1960 Fitzgerald, John, G-C, Bost. Coll., 1971-74 Folkins, Lee, TE, Washington, 1962-64 Flowers, Richmond, S. Tennessee, 1969-71 Franckhauser, Tom, CB, Purdue, 1960-61 Frank, Bill, T. Colorado, 1964

Friisch, Toni, K, Vienna, Austria, 1971-73 Frost, Ken, DT, Tennessee, 1961-62 Fry, Bob, T, Kentucky, 1960-64 Fugett, Jean, TE, Amherst, 1972-74 Gaechter, Mike, S, Oregon, 1962-69 Garrison, Walt, RB, Okla, St., 1966-74 Gent, Pete, WR-TE, Mich. St., 1966-74 Gent, Pete, WR-TE, Mich. St., 1964-68 Gibbs, Sonny, QB, Texas Christian, 1963 Gonzaga, John, DE, no college, 1960 Granger, Charlie, T, Southern, 1961 Green, Allen, P-K, Mississippi, 1961 Green, Cornell, CB-S, Utah State, 1962-74 Green, Cornell, CB-S, Utah State, 1962-74
Gregg, Forrest, G-T, SMU, 1971
Gregory, Bill, DT-DE, Wisconsin, 1971-74
Gregory, Glynn, WR-CB-S, SMU, 1961-62
Grottkau, Bob, G, Oregon, 1961
Guy, Buzz, G, Duke, 1960
Hagen, Halvor, C-G, Weber State, 1969-70
Hansen, Wayne, LB, Texas Western, 1960
Harris, Cliff, S, Ouachita, 1970-74
Harris, Jim, S, Oklahoma, 1961
Hayes, Bob, WR, Florida A&M, 1965-74
Hayes, Wendell, RB, Humboldt State, 1963
Hayes, Harold, 1RS, OMIGE, 1963-1963 Hayes, Wendell, RB, Humboldt State, 1963
Hays, Harold, LB, So. Miss., 1963-67
Healy, Don, DT, Maryland, 1960-61
Heinrich, Don, QB, Washington, 1960
Herchman, Bill, DT, Texas Tech, 1960-61
Herrera, Efren, K. UCLA, 1974
Hill, Calvin, RB, Yale, 1969-74
Homan, Dennis, WR, Alabama, 1968-70
Houser, John, C-G, Redlands, 1960-61
Houston, Bill, WR, Jackson State, 1974
Howard, Ron, TE, Seattle, 1974
Howard, Ron, TE, Seattle, 1974
Howery, Chuck, LB, West Virginia, 1961-73
Howley, Chuck, LB, West Virginia, 1962-63
Hoyem, Lynn, C-G, Long Beach, 1962-63
Humphrey, Buddy, OB, Baylor, 1961
Husmann, Ed, DT, Nebraska, 1960
Hutcherson, Ken, LB, Livingston State, 1974
Isbell, Joe Bob, G, Houston, 1962-65
Johnson, Mitch, G, UCLA, 1965
Johnson, Mitch, G, UCLA, 1965
Jones, Ed, DE, Tennessee State, 1974
Koller, Mike, LB, Michigan, 1972
Killian, Gene, G, Tennessee, 1970
Kowalczyk, Walt, RB, Michigan State, 1960
Kupp, Jake, G, Washington, 1964-65
Lewis, Woodley, WR, Oregon, 1960
Lilly, Bob, DE-DT, Texas Christian, 1961-74
Liscio, Tony, T, Tulsa, 1963-64, 1966-71
Livingston, Warren, CB, Arizona, 1961-66 Hays, Harold, LB, So. Miss., 1963-67 Liscio, Tony, T. Tulsa, 1963-64, 1966-71 Listoto, Tony, 1, 1913d, 1763-04, 1766-74 Livingston, Warren, CB, Arizona, 1961-66 Lockett, J. W., RB, Central Okla., 1961-62 Logan, Obert, S, Trinity (Tex.), 1965-66 Long, Bob, LB, UCLA, 1962 Longley, Clint, OB, Abilene Christian, 1974 Lothridge, Billy, P-QB, Georgia Tech, 1964 Maegle, Dick, S, Rice, 1961 Manders, Dave, C. Mich. State, 1964-66. 1968-74 Marsh, Amos, RB, Oregon State, 1961-64 Martin, Harvey, DE, East Texas St., 1973-74 Mathews, Ray, WR, Clemson, 1960 McCreary, Bob, T, Wake Forest, 1961 McDaniels, David, WR, Miss, Val., 1968

McDonald, Tommy, WR, Oklahoma, 1964
McIlhenny, Don, RB, SMU, 1960-61
Memmelaar, Dale, G, Wyoming, 1962-63
Meredith, Don, QB, SMU, 1960-68
Meyers, John, DT, Washington, 1962-63
Montgomery, Mike, RB, Kans. St., 1972-73
Monty, Jim, CB, Arkansas, 1960
Morgan, Dennis, RB, Western Illinois, 1974
Morton, Craig, QB, California, 1965-74
Murchison, Ola Lee, WR, Pacific, 1961
Neely, Ralph, G-T, Oklahoma, 1965-74
Newhouse, Robert, RB, Houston, 1972-74
Niland, John, G, Iowa, 1966-74 Newhouse, Robert, RB, Houston, 1972-74
Niland, John, G, Iowa, 1966-74
Nolan, Dick, S, Maryland, 1962
Norman, Pettis, TE, J. C. Smith, 1962-70
Norton, Jerry, S, Southern Methodist, 1962
Nutting, Ed, T, Georgia Tech, 1963
Nye, Blaine, G, Stanford, 1968-74
Overton, Jerry, S, Utah, 1963
Parks, Billy, WR, Long Beach State, 1972
Patera, Jack, LB, Oregon, 1960-61
Pearson, Drew, WR, Tulsa, 1973-74
Percival, Mac, K, Texas Tech, 1974
Perkins, Don, RB, New Mexico, 1961-68
Peterson, Calvin, LB, UCLA, 1974
Pinder, Cyril, RB, Illinois, 1973
Poimboeuf, Lance, K, SW, La., 1963
Porterfield, Garry, DE, Tulsa, 1965
Pugh, Jethro, DT, Eliz, City St., 1965-74
Putnam, Duane, G, Pacific, 1960 Putnam, Duane, G. Pacific, 1960 Randle, Sonny, WR, Virginia, 1968 Reeses, Guy, DT, SMU, 1962-63 Reeves, Dan, RB-QB, S. Car., 1965-72 Renfro, Mel, CB-S, Oregon, 1964-74 Renfro, Mel, CB-S, Oregon, 1964-74
Rentzel, Lance, WR, Oklahoma, 1967-70
Rhome, Jerry, QB, Tulsa, 1965-68
Richards, Golden, WR, Hawaii, 1973-74
Ridgway, Colin, P-K, Lamar Tech, 1965
Ridlon, Jim, S, Syracuse, 1963-64
Roach, John, QB, Southern Methodist, 1964
Robinson, Larry, RB, Tennessee, 1973
Rucker, Reggie, WR, Boston U., 1970-71
Sandeman, Bill, DT, Pacific, 1966
Schoenke, Ray, T, SMU, 1963-64

Sellers, Ron, WR, Florida State, 1972 Sherer, Dave, P. Southern Methodist, 1960 Shy, Les, RB, Long Beach State, 1966-69 Simmons, Dave, LB, Georgia Tech, 1968 Smith, J. D., RB, N. Car. A&T, 1965-66 Smith, Jim Ray, G-T, Baylor, 1963-64 Smith, Tody, DE-DT, USC, 1971-72 Smith, Tody, DE-DT, USC, 1971-72
Staubach, Roger, QB, Navy, 1969-74
Stephens, Larry, DE, Texas, 1963-67
Stiger, Jim, RB, Washington, 1963-65
Stincic, Tom, LB, Michigan, 1969-71
Stokes, Sims, WR, Northern Arizona, 1967
Stowe, Otto, WR, Iowa State, 1973
Strayhorn, Les, RB, East Carolina, 1973-74
Stynchula, Andy, DE, Penn State, 1968
Talbert, Don, DE-T, Texas, 1962, 1965, 1971
Thomas, Bill, RB, Boston College, 1972
Thomas, Duane, RB, W. Texas St., 1970-71
Thomas, Ike, CB, Bishop, 1971
Toomay, Pat, DE, Vanderbilt, 1970-74
Townes, Willie, DE, Tulsa, 1966-68
Truax, Billy, TE, Louisiana State, 1971-73
Tubbs, Jerry, LB, Oklahoma, 1960-67 Tubbs, Jerry, LB, Oklahoma, 1960-67 Van Raaphorst, Dick, K, Ohio State, 1964 Villanueva, Danny, P-K, New Mex. St., 1965-67

Walker, Louie, LB, Colorado State, 1974
Walker, Malcolm, C, Rice, 1966-69
Wallace. Rodney, G-T, New Mex., 1971-73
Walton, Bruce, G, UCLA, 1973-74
Washington, Mark, CB, Morgan St., 1970-74

1970-74
Waters, Charlie, S-CB, Clemson, 1970-74
Wayt, Russell, LB, Rice, 1965
Welch, Claxton, RB, Oregon, 1969-71
Whitfield, A. D., RB, N. Texas St., 1965
Whittingham, Fred, LB, Cal. Poly, 1969
Widby, Ron, P. Tennessee, 1968-71
Wilbur, John, T, Stanford, 1966-69
Williams, Joe, RB, Wyoming, 1971
Wisener, Gary, WR, Baylor, 1960
Wright, Rayfield, TE-T, Ft. Valley St., 1967-74
Youmans, Maury, DE, Syracuse, 1964-65

Youmans, Maury, DE, Syracuse, 1964-65 Young, Charles, RB, No. Carolina St., 1974

## Honor Roll by Colleges

Abilene Christian I; Alabama 2; Amherst I; Arizona 2; Arkansas 2; Auburn 2; Austin College I; Baylor 6; Bishop I; Boston College 2; Boston U. I; California I; California Poly I; Central, Okla., State I; Chaltanooga I; City College of Los Angeles I; Clemson 4; Colorado 2; Colorado State I; Dayton I; Duke I; East Carolina I; East Texas State I; Eastern Illinois I; Elizabeth City State I; Florida A&M I; Florida State 2; Fort Valley State 1.

Georgia Tech 4; Hawaii 2; Heidelberg 1; Henderson J.C. 1; Houston 3; Humboldt State 1; Illinois 1; Indiana 1; Iowa 1; Iowa State 2; Jackson State 2; Johnson C. Smith 1; Kansas I; Kansas State 1; Kentucky 1; Kuttown State 1; Lamar Tech 1; Livingston State 1; Long Beach State 3; Louisiana State 1; Marquette 2; Maryland 3; Michigan 2; Michigan 5; Minnesota 1; Mississippi 2; Mississippi State 1; Mississippi Valley 1; Montana State 1; Morgan State 1; Naval Academy 1; Nebraska 1; New Mexico 2; New Mexico State

1. North Carolina A&T 2; North Carolina State 2; North Texas State 1; Northern Arizona 1; Northwestern 2; Notre Dame 1; Ohio State 1; Oklahoma 5; Oklahoma State 1; Oregon 6; Oregon State 2; Ouachita Baptist 1; Pacific, Callf. 5; Pacific, Ore. 1; Pennsylvania 1; Penn State 1; Pittsburgh 1; Prairie View 1; Purdue 1; Redlands 1; Rice 6; San Jose State 1; Seattle 1; South Carolina 1; Southern California 2; Southern Illinois 1; Southern Methodist 9; Southern Mississippi 2; Southern U. 2. Southwestern Louisiana 1; Stanford 3; Syracuse 2; Tennessee 6; Tennessee State 1; Texas 3; Texas A&M 3; Texas Christian 2; Texas-El Paso 1; Texas Tech 2; Trinity, Tex. 1; Tulsa 5; UCLA 5; Utah 3; Utah State 3; Yanderbilt 2; Villanova 1; Virginia 2; Wake Forest 1; Wassington 5; Weber State 1; West Texas State 1; West Virginia 1; Western Illinois 1; Wisconsin 1; Wyoming 2; Yale 1.

## Cowboys on the Road

# Team and Publicist's Itinerary (Subject to Slight Changes)

- LOS ANGELES (Saturday, Aug. 9, 7 p.m. PDT). Arrive at Coliseum via bus from Thousand Oaks training camp.

  Publicist Available on request. Will work out of Thousand Oaks.
- KANSAS CITY (Monday, Aug. 18, 8 p.m. CDT). Arrive via American Airlines charter Sunday. Stay at Plaza Inn (816/753-7400). Publicist — Arrives Wednesday at Plaza Inn.
- HOUSTON (Saturday, Aug. 30, 8 p.m. CDT). Arrive via Braniff charter Saturday. Spend day at Marriott Motor Hotel (713/797-9000).
   Publicist Arrives Tuesday at Marriott.
- DETROIT (Monday, Oct. 6, 9 p.m. EDT). Arrive via Braniff charter Sunday. Stay at Somerset Inn (313/643-7800).
   Publicist Arrives Wednesday at Somerset Inn.
- NEW YORK GIANTS (Sunday, Oct. 12, 1 p.m. EDT). Arrive via Braniff charter Saturday. Stay at Marriott's Essex House (212/247-0300). Publicist — Arrives Tuesday at Essex House.
- PHILADELPHIA (Sunday, Oct. 26, 1 p.m. EST). Arrive via Braniff charter Saturday. Stay at Marriott Motor Hotel (215/667-0200).

  Publicist Arrives Tuesday at Marriott.
- WASHINGTON (Sunday, Nov. 2, 4 p.m. EST). Arrive via Braniff charter Saturday. Stay at Crystal City Marriott (703/521-5500).
   Publicist Arrives Tuesday at Crystal City Marriott.
- NEW ENGLAND (Sunday, Nov. 16, 1 p.m. EST). Arrive via Braniff charter Saturday. Stay at Boston Marriott (617/969-1000).

  Publicist Arrives Wednesday at Boston Marriott.
- ST. LOUIS (Sunday, Dec. 7, 1 p.m. CST). Arrive via Braniff charter Saturday. Stay at Chase-Park Plaza Hotel (314/361-2500).
   Publicist Arrives Tuesday at Chase-Park Plaza.
- NEW YORK JETS (Sunday, Dec. 21, 1 p.m. EST). Arrive via Braniff charter Saturday. Stay at Marriott's Essex House (212/247-0300).
  - Publicist Arrives Tuesday at Essex House.

THE OPPONENTS

### LOS ANGELES RAMS

### Sept. 21 at Dallas

10271 West Pico Blvd.
Los Angeles, Calif. 90064
President — Carroll Rosenbloom
Public Relations — Jack Geyer
and Jerry Wilcox
Office Phone — 213/277-4700

Home Phones — Geyer 213/823-3517 Wilcox 714/894-0920

Colors — Royal Blue, Gold and White

# L.A. Memorial Col. — 92,000 Cap. — SERIES HISTORY — (Los Angeles Leads Series 5-3)

	3 Aligeles	Ecdas Selles,	3-37
Year	Site	Winner-Score	Att.
1960	Dallas	L. A., 38-13	16,000
1962	L. A.	Dallas, 27-17	26,907
1967	Dallas	L. A., 35-13	75,229
1969	L. A.	L. A., 24-23	79,105
1969⇒	Miami	L. A., 31-0	31,151
1971	Dallas	Dallas, 28-21	66,595
1973	L. A.	L. A., 37-31	81,428
1973†	Dallas	Dallas, 27-16	64,291
⇒ Plavo	ff Rowl		2014 MARTIN

†Divisional Playoff Game







KNOX

HARRIS

1974 RECORD — Won 10, Lost 4; All-Time Record (37 seasons) — Won 236, Lost 206, Tied 19.

HEAD COACH — Chuck Knox (third season, Won 22, Lost 6); Assistants — Ed Alsman, Lee Bennett, Tom Catlin, Jack Faulkner, Ray Malavasi, Ken Meyer, Elijah Pitts, Ray Prochaska, Jim Wagstaff.

### 1974 TEAM LEADERS RUSHING

	Att.	Yds.	Avg.	TD
Lawrence McCutcheon	236	1109	4.7	3
Jim Bertelsen	127	419	3.3	2
John Cappelletti	55	198	3.6	0

#### PASSING

AH.	Comp.	Yds.	TD	Int.
James Harris198	106	1544	11	8
John Hadl115	53	680	5	6

	No.	Yds.	Avg.	TD
Lawrence McCutcheon	39	408	10.5	2
Harold Jackson	30	514	17.1	5
Jack Snow	24	397	16.5	3

1974 Results (10.4) 17 @ Denver 10 24 New Orleans 0 14 @ N. England 20 16 Detroit 13 6 Green Bay 17 37 San Francisco 14 20 @ N.Y. Jets 13 15 @ S. Fran. 13 21 Atlanta 0 7 @ N. Orleans 20 20 Minnesota 17 30 @ Atlanta 17 17 Washington 23 19 Buffalo 14 263 TOTALS 181	1975 Schedule Sept. 21—@ DAL. Sept. 28—@ S. F. Oct. 5—Baltimore Oct. 12—@ S. Diego Oct. 19—Atlanta Oct. 26—N. Orleans Nov. 3—@ Phila. Nov. 9—S. Francisco Nov. 16—@ Atlanta Nov. 23—Chicago Nov. 27—@ Detroit Dec. 7—@ N. Orlns. Dec. 14—Green Bay Dec. 20—Pittsburgh
---	---

#### COWROYS OPPONENTS:

# ST. LOUIS CARDINALS

Sept. 28 at Dallas Dec. 7 at St. Louis

200 Stadium Plaza
St. Louis, Mo. 63102

Managing General Partner —
William V. Bidwell

Public Relations — Joe Rhein

Office Phone — 314/421-0777

Home Phone — 618/233-1431

Colors — Cardinal Red,
White and Black

Busch Stadium — 51,392 Capacity
— SERIES HISTORY —
(Dallas Leads Series 14,11,1)

(Dallas Ledas Series, 14-11-1)						
Year	Site	Winner-Score	Att.			
1960	St. Louis	St. Louis, 12-10	23,128			
1961	Dallas	St. Louis, 31-17	20,500			
1961	St. Louis	St. Louis, 31-13	15,384			
1962	Dallas	St. Louis, 28-24	16,027			
1962	St. Louis	St. Louis, 52-20	14,201			
1963	Dallas	St. Louis, 34-7	36,432			
1963	St. Louis	Dallas, 28-24	12,695			
1964	Dallas	St. Louis, 16-6	36,605			
1964	St. Louis	Dallas, 31-13	28,253			
1965	St. Louis	St. Louis, 20-13	32,034			
1965	Dallas	Dallas, 27-13	38,499			
1966	St. Louis	Tie, 10-10	50,673			
1966	Dallas	Dallas, 31-17	76,965			
1967	Dallas	Dallas, 46-21	68,787			
1968	St. Louis	Dallas, 27-10	48,296			
1969	Dallas	Dallas, 24-3	62,134			
1970	St. Louis	St. Louis, 20-7	50,780			
1970	Dallas	St. Louis, 38-0	69,323			
1971	St. Louis	Dallas, 16-13	50,486			
1971	Dallas	Dallas, 31-12	66,672			
1972	Dallas	Dallas, 33-24	65,218			
1972	St. Louis	Dallas, 27-6	49,787			
1973	Dallas	Dallas, 45-10	64,729			
1973	St. Louis	Dallas, 30-3	43,946			
1974	St. Louis	St. Louis, 31-28	49,885			
1974	Dallas	Dallas, 17-14	64,146			





CORYELL

HART

1974 RECORD — Won 10, Lost 4; All-Time Record (53 seasons) — Won 257, Lost 345, Tied 36.

**HEAD COACH** — Don Coryell (third season, Won 14, Lost 13, Tied 1); Assistants — Jim Champion, Joe Gibbs, Harry Gilmer, Sid Hall, Jim Hanifan, Wayne Sevier, Ray Willsey.

### 1974 TEAM LEADERS RUSHING

A	TT.	ras.	Avg.	ID	
Terry Metcalf	52	718	4.7	6	
Jim Otis	58	664	4.2	1	
Donny Anderson	90	316	3.5	3	

### PASSING

		Att.	Comp.	Yds.	TD	Int.
Jim	Hart	388	200	2411	20	8

	No.	Tas.	Avg.	עו
Terry Metcalf	.50	377	7.5	1
Mel Gray	39	770	19.7	6
Earl Thomas	.34	513	15.1	5
Jackie Smith	. 25	413	16.5	3

1974 Results (10-4) 7 Philadelphia 3 17 @ Wash. 10 29 Cleveland 7 34 @ S. Fran. 9 31 DALLAS 28 31 @ Houston 27 23 Washington 20 14 @ DALLAS 17 24 Mingesota 28	1975 Schedule Sept. 21—Atlanta Sept. 28—@ DAL. Oct. 5—N.Y. Giants Oct. 13—@ Wash. Oct. 19—Philadelphia Oct. 25—@ Giants Nov. 2—N. England Nov. 9—@ Phila.
285 TOTALS 218	Dec. 21—@ Detroit

### DETROIT LIONS

### Oct. 6 at Detroit

1401 Michigan Avenue Detroit, Mich. 48216

President — William Clay Ford Public Relations — Elliott Trumbull Office Phone — 313/858-2690

Home Phone — 313/962-2300 Ext. 209

Colors — Honolulu Blue and Silver Pontiac Met. Stad. — 80,399 Cap.

### — SERIES HISTORY — (Dallas Leads Series, 4-1)

Year	Site	Winner-Score	Att.
1960	Detroit	Detroit, 23-14	43.272
1963	Dallas	Dallas, 17-14	27.264
1968	Dallas	Dallas, 59-13	61,382
1970*	Dallas	Dallas, 5-0	73.167
1972	Dallas	Dallas, 28-24	65,378
* Divisi	ional Play	off Game	0.







**FORZANO** 

MANN

1974 RECORD — Won 7, Lost 7; All-Time Record (41 seasons) — Won 252, Lost 232, Tied 24.

HEAD COACH — Rick Forzano (second season, Won 7, Lost 7); Assistants — Bruce Beatty, Raymond Berry, Joe Bugel, Wally English, Jim Carr, Jerry Glanville, Fritz Shurmur, Roy Dempsey, Floyd Reese.

### 1974 TEAM LEADERS RUSHING

4	۱#.	Yds.	Avg.	TD
Altie Taylor	150	532	3.5	5
Steve Owens	97	374	3.9	3
Jimmie Jones	32	147	4.6	1

#### PASSING

	Att.	Comp.	Yds.	TD	Int.	
Bill Munson	292	166	1874	8	7	
Greg Landry	. 82	49	572	3	3	

#### RECEIVING

	No.	Yds.	Avg.	TD
Ron Jessie	.54	761	14.1	3
Charlie Sanders	42	532	12.7	3
Larry Walton	31	404	13.0	3

#### 1974 Results 1975 Schedule (7-7)Sept. 21-GB @ Mil. @ Chicago 17 Sept. 28-@ Atlanta Minnesota Oct. 6-DALLAS 19 @ Green Bay 21 Oct. 12-Chicago 13 @ L. Angeles 16 17 San Francisco 13 Oct. 19-@ Minn. 20 @ Minnesota 16 Oct. 26-@ Houston Green Bay Nov. 2-@ S. Fran. 14 New Orleans Nov. 9-Cleveland 13 @ Oakland 35 Nov. 16-Green Bay 20 N.Y. Giants 19 Nov. 23-@ K. City 34 Chicago 17 27 Denver 31 Nov. 27-Los Angeles 23 @ Cincinnati Dec. 7-@ Chicago 19 17 @ Phila. 28 Dec. 14-Minnesota 256 TOTALS 270 Dec. 21-St. Louis

# NEW YORK GIANTS

Oct. 12 at New York Nov. 30 at Dallas

10 Columbus Circle
New York, N. Y. 10019
President — Wellington T. Mara
Public Relations — Ed Croke
Office Phone — 212/582-2010
Home Phone — 914/631-1631
Colors — Red, White and Blue

# Shea Stadium — 60,000 Capacity — SERIES HISTORY — (Dallas Leads Series, 16-9-2)

Year	Site	Winner-Score	Att.
1960	New York	Tie. 31-31	55,033
1961	Dallas	New York, 31-10	41,500
1961	New York	Dallas, 17-16	60,254
1962	Dallas	New York, 41-10	45,668
1962	New York	New York, 41-31	62,694
1963	New York	New York, 37-21	62,889
1963	Dallas		29,635
1964	Dallas	Tie, 13-13	33,225
1964	New York	Dallas, 31-21	63,031
1965	Dallas	Dallas, 31-2	59,366
1965	New York	Dallas, 38-20	62,871
1966	Dallas	Dallas, 52-7	60,010
1966	New York	Dallas, 17-7	62,735
1967	Dallas	Dallas, 38-24	66,209
1968	Dallas	New York, 27-21	72.163
1968	New York	Dallas, 28-10	62,617
1969	Dallas	Dallas, 25-3	58,964
1970	Dallas	Dallas, 28-10	57,236
1970	New York	New York, 23-20	62,938
1971	Dallas	Dallas, 20-13	68,378
1971	New York	Dallas, 42-14	62,815
1972	New York	Dallas, 23-14	62,725
1972	Dallas	New York, 23-3	64,602
1973	Dallas	Dallas, 45-28	64,898
1973	N. Haven	Dallas, 23-10	70,128
1974	Dallas	New York, 14-6	46,353
1974	N. Haven	Dallas, 21-7	61,191





ARNSPARGER

MORTON

1974 RECORD — Won 2, Lost 12; All-Time Record (50 seasons) — Won 337, Lost 249, Tied 30.

HEAD COACH — Bill Arnsparger (second season, Won 2, Lost 12); Assistants — Floyd Peters, John Symank, Ray Wietecha, Marty Schottenheimer, Ted Plumb, Allan Webb, Ed Rutledge.

### 1974 TEAM LEADERS RUSHING

	Att.	Yds.	Avg.	TD
Joe Dawkins	156	561	3.6	2
Doug Kotar	106	396	3.7	4
Leon McQuay	55	240	4.4	1
D.A	SSING			

#### PASSING

Att.	Comp.	Yds.	TD	Int.	
239	124	1522	9	13	
32	12	165	0	3	
	239	239 124	239 124 1522	239 124 1522 9	

	No.	Tas.	Avg.	ID
Joe Dawkins	46	332	7.2	3
Bob Tucker	41	496	12.1	2
Walker Gillette	29	466	16.1	3

1974 Results (2-12) 10 Washington 13 20 New England 28 14 @ DALLAS 6 7 Atlanta 14 7 @ Phila. 35 3 @ Wash. 24 7 DALLAS 21 33 @ Kan. City 27 20 N.Y. Jets 26 19 @ Detroit 20 21 St. Louis 23 13 @ Chicago 16 7 Philadelphia 20 14 @ St. Louis 26 195 TOTALS 299	1975 Schedule Sept. 21—@ Phila. Sept. 28—@ Wash. Oct. 5—@ St. Louis Oct. 12—DALLAS Oct. 20—@ Buffalo Oct. 25—St. Louis Nov. 1—San Diego Nov. 9—Washington Nov. 16—Phila. Nov. 23—@ Gr. Bay Nov. 30—@ DALLAS Dec. 7—Baltimore Dec. 14—New Orlns. Dec. 21—@ S. Fran.

# GREEN BAY PACKERS

### Oct. 19 at Dallas

1265 Lombardi Ave. Green Bay, Wis. 54303


President — Dominic Olejncizak Public Relations — Chuck Lane Office Phone — 414/494-2351 Home Phone — 414/866-2545

Colors — Green and Gold Lambeau Field (Green Bay) — 56,267 Capacity

Milwaukee County Stadium
— 47,823 Capacity

### — SERIES HISTORY — (Green Bay Leads Series, 7-1)

Year	Site	Winner-Score	Att.
1960	Green Bay	Gr. Bay, 41-7	32,294
1964	Dallas	Gr. Bay, 45-21	44,975
1965	Milw.	Gr. Bay, 13-3	48,311
1966*	Dallas	Gr. Bay, 34-27	75,504
1967	Green Bay	Gr. Bay, 21-17	50,861
1968	Dallas	Gr. Bay, 28-17	74,604
1970	Dallas	Dallas, 16-3	67,182
1972	Milw.	Gr. Bay, 16-14	47,103
⇒NFL	Championsh	ip Game	







STARR

MARCOL

1974 RECORD — Won 6, Lost 8; All-Time Record (56 seasons) — Won 407, Lost 254. Tied 34.

HEAD COACH — Bart Starr (first season); Assistants — Paul Roach, Zeke Bratkowski, Lew Carpenter, Leon McLaughlin, Dave Hanner, Jim Colbert, John Meyer, Bob Lord, Billy Kinard.

### 1974 TEAM LEADERS

	Att.	Yds.	Avg.	TD
John Brockington	266	883	3.3	5
MacArthur Lane	137	362	2.6	3
Les Goodman	20	101	5.0	0

#### PASSING

		Att.	Comp.	Yds.	TD	Int.
John	Hadl	183	89	1072	3	8
Jerry	Tagge	146	70	719	1	10
lack	Concannon	54	28	381	1	3

	No.	Yds.	Avg.	TD
John Brockington	.43	314	7.3	0
Jon Staggers	32	460	14.4	0
MacArthur Lane	. 34	315	9.3	3

1974 Results (6-8) 17 Minnesota 32 20 @ Baltimore 13 21 Detroit 19 7 Buffalo 27 17 Los Angeles 6 9 @ Chicago 10 17 @ Detroit 19 6 Washington 17	1975 Schedule Sept. 21—Detroit Sept. 29—@ Denver Oct. 5—Miami Oct. 12—@ N. O. Oct. 19—@ DALLAS Oct. 26—Pittsburgh Nov. 2—Minnesota Nov. 9—@ Chicago
20 Chicago 3 19 @ Minnesota 7 34 San Diego 0 14 @ Phila. 36 6 @ S. Fran. 7 3 @ Atlanta 10 210 TOTALS 206	Nov. 16—@ Detroit Nov. 23—N.Y. Giants Nov. 30—Chicago Dec. 7—@ Minn. Dec. 14—@ L. A. Dec. 21—Atlanta

### PHILADELPHIA EAGLES

### Oct. 26 at Philadelphia Nov. 23 at Dallas

Veterans Stadium
Philadelphia, Pa. 19148
President — Leonard H. Tose
Public Relations — Jim Gallagher
Office Phone — 215/463-2500
Home Phone — 215/279-7989
Colors — Kelly Green,
White and Silver
Veterans Stadium — 66,052 Cap.
— SERIES HISTORY —
(Dallas Leads Series 17-12)

	(Dallas Leads Series, 17-12)							
Year	Site	Winner-Score	Att.					
1960	Dallas	Phil., 27-25	18,500					
1961	Dallas	Phil., 43-7	25,000					
1961	Phil.	Phil., 35-13	60,127					
1962	Dallas	Dallas, 41-19	18,645					
1962	Phil.	Phil., 28-14	58,070					
1963	Phil.	Phil., 24-21	60,671					
1963	Dallas	Dallas, 27-20	23,694					
1964	Dallas	Phil., 17-14	55,972					
1964	Phil.	Phil., 24-14	60,671					
1965	Dallas	Phil., 35-24	56,249					
1965	Phil.	Dallas, 21-19	54,714					
1966	Dallas	Dallas, 56-7	69,372					
1966	Phil.	Phil., 24-23	60,658					
1967	Phil.	Phil., 21-14	60,740					
1967	Dallas	Dallas, 38-17	55,834					
1968	Phil.	Dallas, 45-13	60,858					
1968	Dallas	Dallas, 34-14	72,083					
1969	Phil.	Dallas, 38-7	60,658					
1969	Dallas	Dallas, 49-14	71,509					
1970	Phil.	Dallas, 17-7	59,728					
1970	Dallas	Dallas, 21-17	55,736					
1971	Phil.	Dallas, 42-7	65,358					
1971	Dallas	Dallas, 20-7	60,178					
1972	Dallas	Dallas, 28-6	55,850					
1972	Phil.	Dallas, 28-7	65,720					
1973	C102-12-22-22-22-2	Phil., 30-16	65,954					
1973	Dallas	Dallas, 31-10	61,985					
1974	Phil.	Phil., 13-10	64,088					
1974	Dallas	Dallas, 31-24	43,586					





McCORMACK

YOUNG

1974 RECORD — Won 7, Lost 7; All-Time Record (42 seasons) — Won 211, Lost 288, Tied 22.

**HEAD COACH** — Mike McCormack (third season, Won 12, Lost 15, Tied 1); Assistants — Boyd Dowler, John Idzik, Dick Le-Beau, John Mazur, Walt Michaels, John Sandusky, Jerry Wampfler.

### 1974 TEAM LEADERS RUSHING

	ATT.	ras.	AVG	. 10	
Tom Sullivan	244	760	3.1	11	
Po James	67	276			
Norm Bulaich	50	152	3.0	0	
PA:	SING				
		V-1-	TD	1-1	

# Att. Comp. Yds. TD Int. Roman Gabriel 338 193 1867 9 12 Mike Boryla 102 60 580 5 3 RECEIVING

# No. Yds. Avg. TD Charles Young 63 696 11.0 3 Harold Carmichael 56 649 11.6 8 Tom Sullivan 39 312 8.0 1

1074 PU	1075 5-1-1-1
1974 Results (7-7) 3 @ St. Louis 7 13 DALLAS 10 30 Baltimore 10 13 @ San Diego 7 35 N.Y. Giants 7 24 @ DALLAS 31 10 @ N. Orleans 14 0 @ Pittsburgh 27 20 Washington 27 3 St. Louis 13 7 @ Wash. 26 36 Green Bay 14 20 @ Giants 7 28 Detroit 17 242 TOTALS 217	1975 Schedule Sept. 21—Giants Sept. 28—@ Chicago Oct. 5—Washington Oct. 12—@ Miami Oct. 19—@ St. L. Oct. 26—DALLAS Nov. 3—Los Angeles Nov. 9—St. Louis Nov. 16—@ Giants Nov. 23—@ DAL. Nov. 30—S. Fran. Dec. 7—Cincinnati Dec. 14—@ Denver Dec. 21—@ Wash.

### WASHINGTON **REDSKINS**

### Nov. 2 at Washington Dec. 13 at Dallas

P. O. Box 17247 **Dulles International Airport** Washington, D. C. 20041 Pres. — Edward Bennett Williams Public Relations — Mike Menchel Office Phone — 703/471-9100 Home Phone - 301/881-2249 Colors — Burgundy and Gold RFK Mem. Stad. — 54,398 Capacity — SERIES HISTORY —

(Dallas Leads Series, 16-12-2)

		us series, 10-1	2-21
Year	Site	Winner-Score	Att.
1960	Wash.	Wash., 26-14	21,142
1961	Dallas	Tie, 28-28	17,500
1961	Wash.	Wash., 34-24	21,451
1962	Dallas	Tie, 35-35	15,730
1962	Wash.	Dallas, 38-10	49,888
1963	Wash.	Wash., 21-17	40,101
1963	Dallas	Dallas, 35-20	18,838
1964	Dallas	Dallas, 24-18	25,158
1964	Wash.	Wash., 28-16	49,219
1965	Dallas	Dallas, 27-7	61,577
1965	Wash.	Wash., 34-31	50,205
1966	Wash.	Dallas, 31-30	50,927
1966	Dallas	Wash., 34-31	64,198
1967	Wash.	Dallas, 17-14	50,566
1967	Dallas	Wash., 27-20	75,538
1968	Wash.	Dallas, 44-24	50,816
1968	Dallas	Dallas, 29-20	66,076
1969	Wash.	Dallas, 41-28	50,474
1969	Dallas	Dallas, 20-10	56,924
1970	Wash.	Dallas, 45-21	50,415
1970	Dallas	Dallas, 34-0	57,936
1971	Dallas	Wash., 20-16	72,000
1971	Wash.	Dallas, 13-0	53,041
1972	Wash.	Wash., 24-20	53,039
1972	Dallas	Dallas, 34-24	65,136
1972*	Wash.	Wash., 26-3	53,129
1973	Wash.	Wash., 14-7	54,314
1973	Dallas	Dallas, 27-7	64,458
1974	Wash.	Wash., 28-21	54,395
1974	Dallas	Dallas, 24-23	63,243
*NFC	Champions		55,245





ALLEN

TALBERT

1974 RECORD - Won 10, Lost 4; All-Time Record (38 seasons) — Won 227, Lost 220. Tied 21

HEAD COACH - George Allen (fifth season, Won 40, Lost 15, Tied 1): Assistants - Charlie Waller, Bill Austin, Dick Bielski, Joe Walton, LaVern Torgeson, Ralph Hawkins, Jim Hilver, Kirk Mee, Paul Lanham,

### 1974 TEAM LEADERS RUSHING

		AH	t. Yds.	Avg.	TD
Larry	Brown	16	3 430	2.6	3
Moses	Denson .	10	3 391	3.8	0
Duane	Thomas	9	5 347	3.7	5
		PASSING			

	Att.	Comp.	Yds.	TD	Int.
Billy Kilmer	234	137	1632	10	6
Sonny Jurgensen		107	1185	11	5
Joe Theismann	11	9	145	1	0

	No.	Yds.	Avg.	TD
Charley Taylor	54	738	13.7	5
Jerry Smith	44	554	12.6	3
Roy Jefferson	.43	654	15.2	4

	1974 Results	1975 Schedule
2.2	(10-4)	Sept. 21-N. Orlns.
13	@ Giants 10	Sept. 28-Giants
10 30	St. Louis 17 Denver 3	Oct. 5-@ Phila.
17	@ Cincinnati 28	Oct. 13-St. Louis
20	Miami 17	Oct. 19-@ Houston
24	N.Y. Giants 3	Oct. 26-@ Cleve
20	@ St. Louis 23	Nov. 2—DALLAS
17	@ Green Bay 6	Nov. 9—@ Giants
27	@ Phila. 20	Nov. 16-@ St. L
28	DALLAS 21	Nov. 23—Oakland
26 23	Philadelphia 7 @ DALLAS 24	Nov. 30—Minnesota
23	@ L. Angeles 17	Dec. 7—@ Atlanta
42	Chicago 0	
-		Dec. 13—@ DALLAS
320	TOTALS 196	Dec. 21—Phila.

### KANSAS CITY CHIEFS

### Nov. 10 at Dallas

One Arrowhead Drive
Kansas City, Mo. 64129
President — Lamar Hunt
Public Relations — Bob Sprenger
Office Phone — 816/924-9300
Home Phone — 816/942-8199
Colors — Red and Gold
Arrowhead — 78,097 Capacity

— SERIES HISTORY — (Dallas Leads Series, 1-0)

Year Site Winner-Score Att. 1970 Kan. City Dallas, 27-16 51,158







WIGGIN

LANIER

1974 RECORD — Won 5, Lost 9; All-Time Record (15 seasons) — Won 124, Lost 76, Tied 10.

**HEAD COACH** — Paul Wiggin (first season); Assistants — Chet Franklin, Bob Schnelker, Joe Spencer, Vince Costello, Tom Pratt, Tom Bettis, Steve Ortmayer.

### 1974 TEAM LEADERS

	Att.	Yds.	Avg.	TD	
Woody Green	135	509	3.8	3	
Ed Podolak	101	386	3.8	2	
Jeff Kinney	63	249	4.0	0	
PA	SSING				

Att. Comp. Yds. TD Int. Len Dawson 235 138 1573 7 13 Mike Livingston 141 66 732 4 10

	No.	Yds.	Avg.	TD
Ed Podolak	43	306	7.1	1
Barry Pearson	27	387	14.3	1
Woody Green	26	247	9.5	1

1974 Results	1975 Schedule
(5-9) N.Y. Jets 16 @ Oakland 27 @ Houston 7 Denver 17 Pittsburgh 34 @ Miami 9 @ San Diego 14 N.Y. Giants 33 San Diego 14 @ Denver 34 @ Cincinnati 31 Oakland 7 Minnesota 35 TOTALS 293	Sept. 21—@ Denver Sept. 28—N.Y. Jets Oct. 5—S. Francisco Oct. 12—@ Oakland Oct. 19—@ S. Diego Oct. 26—Denver Nov. 2—Houston Nov. 10—@ DALLAS Nov. 16—@ Pitts. Nov. 23—Detroit Nov. 30—@ Balt. Dec. 7—San Diego Dec. 14—@ Cleve. Dec. 21—Oakland

### NEW ENGLAND PATRIOTS

### Nov. 16 at New England

Schaefer Stadium
Foxboro, Mass. 02035
President — Robert L. Marr
Public Relations — Pat Horne
Office Phone — 617/543-7911
Home Phone — 617/528-6262
Colors — Red, Blue and White
Schaefer Stadium — 61,279 Cap.

— SERIES HISTORY — (Dallas Leads Series, 1-0)

Year Site 1971 Dallas Winner-Score Dallas, 44-21 Att. 65.708







FAIRBANKS

PLUNKETT

1974 RECORD — Won 7, Lost 7; All-Time Record (15 seasons) — Won 86, Lost 115, Tied 9.

HEAD COACH — Chuck Fairbanks (third season, Won 12, Lost 16, Tied 0); Assistants — Hank Bullough, Red Miller, Jim Valek, Rollie Dotsch, Ron Erhardt, Ray Perkins, John Polonchek, Charlie Sumner, Larrye Weaver.

## 1974 TEAM LEADERS RUSHING

	Att.	Yds.	Avg.	ID
Mack Herron	231	824	3.6	7
Sam Cunningham	166	811	4.9	9
Jim Plunkett	30	161	5.4	2

### PASSING

	Att.	Comp.	Yds.	TD	Int.
	352	173	2457	19	22
Dick Shiner	. 6	3	37	0	1

	No.	ras.	Avg.	עו	
Mack Herron	38	474	12.5	5	
Randy Vataha	. 25	561	22.4	3	
Reggie Rucker	22	436	16.1	4	

1974 Results	1975 Schedule Sept. 21—Houston Sept. 28—Miami Oct. 5—@ N.Y. Jets Oct. 12—@ Cinn. Oct. 19—Baltimore Oct. 26—San Fran. Nov. 2—@ St. Louis Nov. 9—@ S. Diego Nov. 16—DALLAS Nov. 23—@ Buffalo Dec. 1—@ Miami Dec. 7—N.Y. Jets Dec. 14—Buffalo Dec. 21—@ Balt.

#### COWROYS OPPONENTS -

# NEW YORK JETS

# Dec. 21 at New York

595 Madison Ave.
New York, N. Y. 10022
President — Philip H. Iselin
General Manager — Al Ward
Public Relations — Frank Ramos
Office Phone — 212/421-6600
Home Phone — 212/831-8919
Colors — Kelly Green and White
Shea Stadium — 60,000 Capacity

— SERIES HISTORY — (Dallas Leads Series, 1-0)

Year Site Winner-Score Att. 1971 Dallas Dallas, 52-10 66,689







WINNER

RIGGINS

1974 RECORD — Won 7, Lost 7; All-Time Record (15 seasons) — Won 97, Lost 107, Tied 6.

HEAD COACH — Charley Winner (second season, Won 7, Lost 7); Assistants — Dick Voris, Buddy Ryan, Sam Rutigliano, Ken Shipp, Bob Fry, Jim Spavital, Carroll Huntress, Jim Royer, Ed Buckley.

#### 1974 TEAM LEADERS

#### RUSHING

	Att.	Yds.	Avg.	TD
John Riggins	169	680	4.0	5
Emerson Boozer	153	563	3.7	4
PAS	SING			

Att. Comp. Yds. TD Int.
Joe Namath 361 191 2616 20 22
Al Woodall 8 3 15 0 2

#### RECEIVING

	No.	Yds.	Avg.	TD
Jerome Barkum	.41	524	12.8	3
David Knight	40	579	14.5	4
Richard Caster	38	745	19.6	7

1974 Results (7-7)  16 @ Kan. City 24  23 @ Chicago 21  12 @ Buffalo 16  17 @ Miami 21  0 New England 24  20 Baltimore 35  13 Los Angeles 20  24 Houston 27  26 @ NYG (0T) 20  21 @ N. England 16  17 Miami 14  27 San Diego 14  20 Buffalo 10  45 @ Baltimore 38  279 TOTALS 300	1975 Schedule Sept. 21—@ Buffalo Sept. 28—@ K. City Oct. 5—New England Oct. 12—@ Minn. Oct. 19—Miami Oct. 26—Baltimore Nov. 2—Buffalo Nov. 9—@ Miami Nov. 16—@ Balt. Nov. 23—St. Louis Nov. 30—Pittsburgh Dec. 7—@ New Eng. Dec. 15—@ S. Diego Dec. 21—DALLAS

# The 1974 Season At A Glance

# Cowboys 24, Falcons 0 At Atlanta, September 15

DALLAS	7	10	0	7 —	24
ATLANTA	0	0	0	0	0
Cowboys—Staubach 9	run	(Per	rcival	kick)	•
Cowboys—FG Percival	1 33				
Cowboys—Richards 52	pa	ss fro	om St	aubac	:h
(Percival kick)					
Cowboys—Newhouse	l rui	n (Pe	rciva	ıl kick	)
Attendance—52 3	22.				•

#### **Team Statistics**

Cowboys	Falcons
21	7
411	108
205	64
206	44
	8-28
2	ŏ
7-33.3	11-37.5
4-2	3-3
7-84	3-26
	21 411 205 206 15-29 2 7-33.3 4-2 7-84

#### Rushing

Cowboys—Hill, 11 for 58; Newhouse, 14 for 53, 1 touchdown; Strayhorn, 5 for 43; Garrison, 8 for 30; Staubach, 4 for 24, 1 touchdown; Young, 2 for minus-3.

Falcons—Ray, 12 for 36; Lee, 2 for 11; Malone, 2 for 9; McGee, 3 for 8.

#### Passing

Cowboys—Staubach, 13 of 27 for 252 yards, 1 touchdown; Morton, 2 of 2 for 12 yards.

Falcons—Sullivan, 4 of 6 for 44 yards, I interception; Lee, 4 of 22 for 28 yards, I interception.

#### Receiving

Cowboys—Pearson, 5 for 95; Richards, 3 for 84, 1 touchdown; Garrison, 3 for 16; Hill, 2 for 56; Newhouse, I for 10; Young, I for 3.

Falcons—Ray, 2 for 10; J. Mitchell, 1 for 15; Stanback, 1 for 14; Kendrick, 1 for 12; Burrow, 1 for 12; Malone, 1 for 6; Neal, 1 for 3.

# Eagles 13, Cowboys 10 At Philadelphia, September 23

DALLAS	0	7	0	3 —	10
PHILADELPHIA	0	0	7	6	13
Cowboys—Dennison	3 run	l Per	cival	kick)	
Eagles—Lavender 9					
(Dempsey kick)				•	
Eagles—FG Dempse	v 33				
Cowboys—FG Perci	val 26				
Eagles—FG Demose	v 45				
Attendance—6	4,088.				

#### Team Statistics

	Cowboys	Eagles
First Downs	20	5
Net Yards Gained	385	165
Net Yards Rushing	168	98
Net Yards Passing		67
Passes		6-14
Passes Intercepted By.		2
Punts-Average	5-36.0	8-35.8
Fumbles-Lost	4-1	3-2
Penalties-Yards	5-35	2-8

#### Rushing

Cowboys—Newhouse, 22 for 97; Garrison, II for 31; Staubach, 2 for 15; Dennison, 4 for 11, I touchdown; Hill, I for 8; Pearson, I for 6.

Eagles—Sullivan, 16 for 57; Bulaich, 7 for 17; James, 3 for 15; Gabriel, 3 for 9.

#### Passina

Cowboys—Staubach, 19 of 33 for 217 yards, 2 interceptions.

Eagles—Gabriel, 6 of 14 for 92 yards, 1

#### Receiving

interception.

Cowboys—Pearson, 10 for 161; Garrison, 3 for 14; Richards, 2 for 19; DuPree, 2 for 2; Hayes, 1 for 16; Newhouse, 1 for 5. Eagles—Carmichael, 2 for 45; Bulaich, 2 for 7; James, 1 for 34; Sullivan, 1 for 6.

# Giants 14, Cowboys 6

## At Dallas, September 29

NEW YORK GIANTS ... 0 14 0 0 — 14
DALLAS ................... 0 0 0 6 — 6
Giants—Kotar 2 run (Gogolak kick)
Giants—Dawkins 14 pass from Snead
(Gogolak kick)

Cowboys—Hayes 35 pass from Staubach (kick failed)

Attendance-45.841.

#### **Team Statistics**

	Giants	Cowboys
First Downs		18
Net Yards Gained	307	333
Net Yards Rushing		112
Net Yards Passing	128	221
Passes	11-17	20-37
Passes Intercepted By	3	0
Punts-Average		4-42.7
Fumbles-Lost	1-1	3-2
Penalties-Yards	7-60	9-54

#### Rushing

Giants-Dawkins, 9 for 51; Kotar, 13 for 42, 1 touchdown; Crosby, 8 for 37; Mc-Quay, 6 for 26; Johnson, 8 for 19; Snead, 3 for 4. Cowboys—Newhouse, 12 for 47; Stray-horn, 4 for 24; Pearson, 1 for 22; Staubach, 3 for 16; Young, I for 2; Garrison, 2 for 1.

#### Passina

Giants-Snead, 11 of 17 for 128 yards, 1 touchdown.

Cowboys—Staubach, 20 of 37 for 256 yards, I touchdown, 3 interceptions.

#### Receiving

Giants—Herrmann, 4 for 28; Tucker, 3 for 26; Johnson, 2 for 10; Grim, I for 50; Dawkins, I for 14, I touchdown.

Cowboys—Pearson, 6 for 116; Garrison, 5 for 26; Young, 3 for 22; Hayes, 2 for 52, 1 touchdown; Richards, 2 for 28; Strayhorn, 2 for 12.

## Vikings 23, Cowboys 21 At Dallas, October 6

MINNESOTA ...... 3 10 DALLAS ..... 7 0 0 14 - 21 Cowboys-Richards 58 pass from Staubach (Herrera kick)

Vikings—FG Cox 46 Vikings—Foreman 66 pass from Tarkenton

(Cox kick)
Vikings—FG Cox 30
Vikings—Foreman 13 pass from Tarkenton

(Cox kick) Cowboys—Garrison 5 pass from Staubach

(Herrera kick)
Cowboys—Hill 8 run (Herrera kick)
Vikings—FG Cox 27

Attendance-57,847.

#### **Team Statistics**

	Vikings	Cowboys
First Downs	Ī8	16
Net Yards Gained	376	273
Net Yards Rushing	111	144
Net Yards Passing	265	129
Passes		9-20
Passes Intercepted By	4	0
Punts-Average		3-46.6
Fumbles-Lost		1-0
Penalties-Yards		3-20

#### Rushing

Vikings—Foreman, 23 for 72; Osborn, 8 for 20; Tarkenton, 2 for 12; Marinaro, 2 for

Cowboys—Hill, 21 for 95, I touchdown; Garrison, 7 for 22; DuPree, I for 20; Stau-bach, I for 7.

#### Passing

Vikings-Tarkenton, 17 of 27 for 283 yards, 2 touchdowns.

Cowboys—Staubach, 9 of 20 for 144 yards, 2 touchdowns, 4 interceptions.

#### Receiving

Vikings-Foreman, 5 for 131, 2 touch-

downs; Holland, 3 for 55; Lash, 3 for 38; Marinaro, 2 for 27; Voigt, 2 for 25; Osborn, I for 7; Gilliam, I for 0.

Cowboys—Hill, 2 for 18; DuPree, 2 for 16; Garrison, 2 for 14, 1 touchdown; Richards, I for 58, 1 touchdown; Pearson, I for 28; Dennison, 1 for 10.

# Cardinals 31, Cowboys 28

### At St. Louis, October 13

DALLAS ..... 7 ST. LOUIS ...... 0 21 7 3 - 31 Cowboys-Morgan 98 punt return

(Herrera kick)

Cardinals—Anderson I run (Bakken kick) Cardinals-Gray 80 pass from Hart (Bakken kick)

Cowboys-Fugett 24 pass from Staubach (Herrera kick)

Cardinals-Smith 19 pass from Hart (Bakken kick)

Cardinals—Metcalf 8 run (Bakken kick) Cowbovs-Garrison I run (Herrera kick) Cowboys-Staubach I run (Herrera kick) Cardinals-FG Bakken 31

Attendance-49.885.

#### **Team Statistics**

	Cowboys	Cardinals
First Downs	24	17
Net Yards Gained	370	374
Net Yards Rushing	146	138
Net Yards Passing	224	236
Passes	19-29	9-21
Passes Intercepted By	0	ı
Punts-Average	5-41.2	6-40.8
Fumbles-Lost	0-0	1-0
Penalties-Yards	6-53	6-54

#### Rushing

Cowboys—Hill, 19 for 92; Garrison, 8 for 36, I touchdown; Staubach, 4 for 32, 1 touchdown; Newhouse, 2 for 8; Pearson, I for minus-22.

Cardinals—Metcalf, 16 for 57, 1 touch-down; Otis, 11 for 52; Anderson, 7 for 29, I touchdown.

#### Passing

Cowboys—Staubach, 19 of 29 for 236 yards, I touchdown, I interception.

Cardinals—Hart, 8 of 20 for 155 yards, 2 touchdowns; Hammond, I of I for 81 yards.

#### Receiving

Cowboys—Pearson, 8 for 118; Garrison, 3 for 10; Fugett, 2 for 31, 1 touchdown; Houston, 2 for 28; Hill, 2 for 25; Richards, 2 for 24.

Cardinals—Smith, 3 for 110, 1 touch-down; Gray, 2 for 92, 1 touchdown; Ander-son, 2 for 15; Thomas, 1 for 12; Metcalf, I for 7.

# Cowboys 31, Eagles 24

2
3

Cowboys-Staubach I run (Herrera kick) Attendance—43,586.

#### Team Statistics

<b></b>	Eagles	Cowboys
First Downs	20	29
Net Yards Gained	301	420
Net Yards Rushing	51	230
Net Yards Passing	250	190
Passes	21-36	18-27
Passes Intercepted By	0	1
Punts-Average	5-30.2	5-30.8
Fumbles-Lost	5-2	1-0
Penalties-Yards	6-66	12-80

#### Rushing

Eagles—James, 6 for 24, 1 touchdown; Sullivan, 7 for 17; Bulaich, 2 for 6; Gabriel, 2 for 3.

Cowboys—Hill, 26 for 140, 3 touchdowns; Garrison, 14 for 62; Staubach, 7 for 22, 1 touchdown; Newhouse, 3 for 6.

#### Passing

Eagles—Gabriel, 21 of 36 for 285 yards, 2 touchdowns, 1 interception.

Cowboys-Staubach, 18 of 27 for 224 yards.

#### Receiving

Eagles—Young, 6 for 64; Carmichael, 5 for 85, 1 touchdown; James, 5 for 64; Sullivan, 3 for 11; Zimmerman, 2 for 66, 1 touchdown.

Cowboys—Pearson, 5 for 77; Hill, 5 for 27; Garrison, 3 for 33; DuPree, 2 for 51; Fugett, 1 for 23; Hayes, 1 for 7; Richards, I for 6.

## Cowboys 21, Giants 7 At New Haven, October 27

	-,				
DALLAS	0	14	7	0 —	21
NEW YORK GIANTS	0	0	7	0	7
Cowboys—Garrison i	run	(Her	гега	kick)	
Cowboys—Pearson 32	pas	s from	n St	aubaci	h

(Herrera kick) Giants-Hill 71 fumble recovery (Gogolak kick)

Cowboys-Richards 46 pass from Pearson (Herrera kick) Attendance-61.918.

#### **Team Statistics**

	Cowboys	Giants
First Downs		13
Net Yards Gained	344	227
Net Yards Rushing	184	62
Net Yards Passing	160	165
Passes		13-26
Passes Intercepted By	3	2
Punts-Average	4-33.5	4-39.3
Fumbles-Lost	2-1	6-1
Penalties-Yards		4-30

#### Rushing

Cowboys—Hill, 23 for 73; Newhouse, 10 for 43; Garrison, 10 for 25, 1 touchdown; DuPree, 3 for 23; Staubach, 3 for 16; Young, 1 for 4.

Giants—Dawkins, II for 40; McQuay, 2 for 8; Kotar, 6 for 8; Del Gaizo, 1 for 5; Johnson, 3 for 1.

#### Passing

Cowboys—Staubach, 10 of 19 for 121 yards, I touchdown, 2 interceptions; Pearson, I of I for 46 yards, I touchdown. Giants—Del Gaito, 2 of 4 for 12 yards; Morton, II of 22 for 185 yards, 3 intercep-

tions.

#### Receiving

Cowboys—Pearson, 3 for 49, 1 touchdown; DuPree, 3 for 37; Richards, 1 for 46, 1 touchdown; Dennison, 1 for 13; Garrison, 1 for 9; Newhouse, 1 for 7; Hayes, 1 for 6. Giants—Grim, 3 for 54; Tucker, 3 for 35; Dawkins, 2 for 19; Johnson, 2 for 12; Kotar, 2 for 5; Gillette, 1 for 72.

# Cowboys 17, Cardinals 14

### At Dallas, November 3

ST. LOUIS ..... 7 0 10 - 17 (Bakken kick)

Cowboys—Newhouse 2 run (Herrera kick) Cardinals—Gray 10 pass from Hart (Bakken kick)

Cowboys—Hill 2 run (Herrera kick)
Cowboys—FG Herrera 20
Attendance—64,146.

#### **Team Statistics**

Cardinals	Cowboys
First Downs19	22
Net Yards Gained216	278
Net Yards Rushing 134	132
Net Yards Passing82	146
Passes11-28	15-27
Passes Intercepted By	0
Punts-Average8-38.1	8-41.0
Fumbles-Lost1-0	0-0
Penalties-Yards9-62	8-69

#### Rushing

Cardinals—Otis, 17 for 69; Metcalf, 5 for 37; Anderson, 11 for 28.

Cowboys—Garrison, 10 for 52; Hill, 14 for 51, 1 touchdown; Staubach, 6 for 29; Newhouse, 1 for 2, 1 touchdown; Strayhorn, 1 for 2; Young, 1 for 1; Richards, 1 for minus-5.

#### **Passing**

Cardinals—Hart, 11 of 28 for 116 yards, 2 touchdowns.

Cowboys—Staubach, 15 of 27 for 154 yards.

#### Receiving

Cardinals—Gray, 3 for 52, 1 touchdown; Smith, 3 for 36, 1 touchdown; Thomas, 2 for minus-2; Cain, 1 for 13; Otis, 1 for 12; Metcalf, 1 for 5.

Cowboys—Pearson, 4 for 61; Richards, 4 for 60; Garrison, 3 for 18; Newhouse, 2 for 7; DuPree, 1 for 5; Young, 1 for 3.

## Cowboys 20, 49ers 14

### At Dallas, November 10

SAN FRANCISCO DALLAS				
Cowboys—Hill I run	Her			
Cowboys—FG Herrer	a 30			
49ers-Kwalick 4 pass	s fron	n Sne	ead	
(Gossett kick)				
Cowbovs—FG Herrer	a 27			
49ers—Washington I	2 pas	s fro	m O	wen
(Gossett kick)				
Cowboys—Hill 6 run	(Heri	rera	kick)	
Attendance-50,	018.			

#### **Team Statistics**

	49ers	Cowbovs
First Downs	20	ŽI
Net Yards Gained	326	379
Net Yards Rushing		221
Net Yards Passing	262	158
Passes	21-35	9-14
Passes Intercepted By		
Punts-Average		3-42.6
Fumbles-Lost		4-3
Penalties-Yards		5-55

#### Rushing

49ers—Schreiber, 14 for 33; Jackson, 13 for 29; Owen, 2 for 2.

Cowboys—Hill, 32 for 153, 2 touchdowns; Staubach, 4 for 36; Garrison, 7 for 32; Newhouse, 2 for 3; Strayhorn, 1 for minus-3.

#### Passing

49ers—Owen, 10 of 18 for 159 yards, 1 touchdown; Snead, 11 of 17 for 118 yards, 1 touchdown.

Cowboys—Staubach, 9 of 14 for 177 yards.

#### Receiving

49ers—Washington, 7 for 121, 1 touch-down; Schreiber, 4 for 30; Jackson, 3 for 13; Abramowicz, 2 for 45; Mitchell, 2 for

38; Beasley, 2 for 26; Kwalick, 1 for 4, 1 touchdown.

Cowboys—Pearson, 4 for 100; Garrison, 2 for 30; Richards, 2 for 15; DuPree, 1 for 32.

# Redskins 28, Cowboys 21

### At Washington, November 17

DALLAS				14 21
WASHINGTON				0 28
Redskins—Theismann 3	run	Mc	sele	v kick)
Redskins-Evans 6 run				
Redskins-Houston 58 r				

(Moseley kick)
Redskins—Jefferson 31 pass from Kilmer

(Moseley kick)
Cowboys—DuPree 10 pass from Staubach

(Herrera kick)
Cowboys—Newhouse 3 run (Herrera kick)
Cowboys—DuPree 4 pass from Staubach
(Herrera kick)

Attendance—54,395.

#### **Team Statistics**

	Cowboys	Redskins
First Downs		13
Net Yards Gained		252
Net Yards Rushing	152	100
Net Yards Passing	144	152
Passes	16-38	11-19
Passes Intercepted By	0	1
Punts-Average	8-39.3	9-35.0
Fumbles-Lost	1-0	2-1
Penalties-Yards	7-55	4-20

#### Rushing

Cowboys—Hill, 16 for 67; Garrison, 7 for 41; Staubach, 5 for 40; Newhouse, 3 for 4, 1 touchdown.

Redskins—Evans, 15 for 42, 1 touchdown; Brown, 14 for 32; Denson, 6 for 14; Kilmer, 1 for 9; Theismann, 1 for 3, 1 touchdown.

#### Passing

Cowboys—Staubach, 16 of 38 for 174 yards, 2 touchdowns, 1 interception.

Redskins—Kilmer, 11 of 19 for 161 yards,

I touchdown.

#### Receiving

Cowboys—DuPree, 6 for 92, 2 touch-downs; Pearson, 4 for 62; Garrison, 3 for 23; Richards, 2 for 10; Staubach, 1 for minus-13.

Redskins—Jefferson, 4 for 87, 1 touch-down; Taylor, 3 for 34; J. Smith, 2 for 26; Brown, 2 for 14.

# Cowboys 10, Oilers 0 At Houston, November 24

DALLAS 7 0 3 0 — 10
HOUSTON 0 0 0 0 — 0
Cowboys—Dennison I run (Herrera kick)
Cowboys—FG Herrera 25

Attendance—49,775.

#### Team Statistics

	Cowboys	Oilers
First Downs		6
Net Yards Gained		81
Net Yards Rushing	214	26
Net Yards Passing	38	55
Passes	8-15	13-27
Passes Intercepted By	1	0
Punts-Average	8-40.9	9-49.7
Fumbles-Lost	3-1	0-0
Penalties-Yards		4-30

#### Rushina

Cowboys—Newhouse, 19 for 75; Young, 8 for 73; Garrison, 10 for 44; Hill, 3 for 16; Waters, 1 for 6; Staubach, 2 for 1; Dennison, 4 for minus-1, 1 touchdown.

Oilers—V. Washington, 6 for 12; Rodgers, 9 for 12; Beverly, 1 for 4; Pastorini, 1 for 0; Amundson, 1 for minus-2.

#### Passina

Cowboys-Staubach, 8 of 15 for 69 yards. Oilers—Pastorini, 7 of 18 for 46 yards; Dickey, 6 of 9 for 84 yards, 1 interception.

#### Receiving

Cowboys—DuPree, 2 for 18; Newhouse, 2 for 13; Richards, 1 for 16; Houston, 1 for 14; Young, 1 for 12; Garrison, 1 for minus-

Oilers-V. Washington, 4 for 21; Rodgers. 3 for 15; Parks, 2 for 64; Burrough, 2 for 24; B. Johnson, 2 for 6.

# Cowboys 24, Redskins 23

At Dailas, November 28				
WASHINGTON	3	6	7	7 — 23
DALLAS	3	0	14	7 — 24
Cowboys—FG Herr				
Redskins—FG Mose	ley 45			
Redskins-FG Mose	lev 34			
Redskins—FG Mose				
Redskins—Thomas 9 (Moseley kick)		rom	Kilm	er
Cowboys—DuPree 3 (Herrera kick)	35 pass	fro	n Loi	ngley
Cowboys-Garrison	1 run	(He	rrera	kick)
Redskins-Thomas I	9 run (	Mo:	eley	kick)
Cowbovs—Pearson				

#### Attendance-63.243.

(Herrera kick)

#### **Team Statistics**

		Cowboys
First Downs	11	23
Net Yards Gained	207	373
Net Yards Rushing	105	134
Net Yards Passing	102	239
Passes	8-17	15-32
Passes Intercepted By .	1	0
Punts-Average	5-42.2	3-40.0
Fumbles-Lost	1-1	4-4
Penalties-Yards	5-38	6-26

#### Rushina

Redskins—Thomas, 18 for 55, 1 touchdown; Denson, 15 for 50.
Cowboys—Newhouse, 16 for 66; Garrison, 9 for 32, 1 touchdown; Staubach, 3 for 27; Young, 6 for 22; Longley, 4 for minus-

#### Passing

Redskins-Kilmer, 8 of 17 for 112 yards, I touchdown. Cowboys—Longley, II of 20 for 203 yards, 2 touchdowns; Carrell, I of I for 37 yards; Staubach, 3 of II for 32 yards, I interception.

#### Receiving

Redskins—Thomas, 3 for 24, 1 touchdown; Jefferson, 2 for 49; Smith, 1 for 16; Taylor, 1 for 13; Denson, 1 for 10. Cowboys—Pearson, 5 for 108, 1 touchdown; DuPree, 3 for 65, 1 touchdown; Young, 2 for 23; Barnes, 1 for 37; Newhouse, 1 for 21; Garrison, 1 for 10; Hayes, 1 for 6; Richards, 1 for 2.

## Cowboys 41, Browns 17 At Dallas, December 7

0 ]	10	7	0 - 17
4	6	21	0 - 41
pass	fго	m Sta	ubach
pass	fro	m Sta	ubach
fron	n Ph	ipps	
	4 pass pass	4 6 pass fro pass fro	0 10 7 4 6 21 pass from Sta pass from Sta from Phipps

(Cockroft kick) Cowboys—FG Herrera 39 Browns—FG Cockroft 28 Cowboys—FG Herrera 19 Cowboys—FG Fierra 17
Browns—K. Brown 12 run (Cockroft kick)
Cowboys—Garrison 3 run (Herrera kick)
Cowboys—DuPree 42 pass from Staubach

(Herrera kick) Cowboys—Garrison I run (Herrera kick) Attendance—48,754.

#### **Team Statistics**

First Downs	Browns	Cowboys
rirsi Downs		25
Net Yards Gained		465
Net Yards Rushing	87	248
Net Yards Passing	170	217
Passes	I E-20	
		15-25
Passes Intercepted By		4
Punts-Average		5-40.8
Fumbles-Lost	1-1	1-0
Penalties-Yards		8-86

#### Rushing

Browns—McKinnis, 10 for 32; K. Brown, 8 for 28, 1 touchdown; Phipps, 4 for 27; Pruitt, 5 for 0.

Cowboys-Newhouse, 12 for 69; Hill, 14 for 66; Young, 6 for 46; Dennison, 4 for 31; Staubach, 3 for 18; Garrison, 7 for 18, 2 touchdowns.

#### Passing

Browns—Phipps, 15 of 29 for 195 yards, 1 touchdown, 4 interceptions.

Cowboys—Staubach, 14 of 24 for 230 yards, 3 touchdowns, 1 interception; Longley, I of I for 6 yards.

#### Receiving

Browns—Holden, 5 for 87, I touchdown; McKinnis, 3 for 32; Pruitt, 2 for 36; Morin, 2 for 25; K. Brown, 2 for 10; Hooker, I for 5.

Cowboys—Richards, 3 for 92, 2 touchdowns; DuPree, 3 for 74, 1 touchdown; Pearson, 3 for 40; Garrison, 2 for 9; Hill, 1 for 8; Rugett, 1 for 6; Newhouse, 1 for 4; Young, 1 for 3.

# Raiders 27, Cowboys 23 At Oakland, December 14

DALLAS	9	0	7	7 — 23
OAKLAND	3	14	7	3 27
Cowboys-Pearson rec	OVE	ered f	lumb	le in end
zone (Herrera kick)				
Raiders—FG Blanda 31				
Cowboys—Safety Guy	fun	nbled	out	of end
zone		_	٠.	
Cowboys—Safety Guy				

Raiders—Biletnikoff 9 pass from Stabler (Blanda kick) Raiders—C. Smith 14 pass from Stabler

(Blanda kick)
Raiders—Branch 28 pass from Blanda

(Blanda kick)
Cowboys—Dennison 1 run (Herrera kick)
Raiders—FG Blanda 34
Cowboys—Dennison 2 run (Herrera kick)
Attendance—45,850.

#### **Team Statistics**

	Cowboys	Raiders
First Downs	21	15
Net Yards Gained	400	267
Net Yards Rushing	144	126
Net Yards Passing		141
Passes	17-39	14-25
Passes Intercepted By	<i>,</i> 1	0
Punts-Average		6-47.7
Fumbles-Lost		2-0
Penalties-Yards	4-35	5-98

### Rushing

Cowboys—Young, 8 for 60; Newhouse, 8 for 28; Hill, 5 for 25; Staubach, 2 for 17; Dennison, 4 for 11, 2 touchdowns; Garrison, 1 for 3.

Raiders—Hubbard, 7 for 27; C. Smith, 6 for 26; Davis, 7 for 26; Banaszak, 10 for 25; Lawrence, 1 for 12; Hart, 2 for 6; Van Eeghen, 1 for 4; Guy, 1 for minus-7.

#### Passina

Cowboys—Staubach, 17 of 93 for 266 yards.
Raiders—Stabler, 11 of 17 for 131 yards,

2 touchdowns; Blanda, I of 4 for 28 yards, I touchdown; Lawrence, 2 of 4 for 8 yards, I interception.

#### Receiving

Cowboys—DuPree, 4 for 74; Pearson, 4 for 72; Houston, 3 for 30; Garrison, 2 for 45; Young, 2 for 7; Hayes, I for 31; Richards, I for 7.

Raiders—Biletnikoff, 4 for 60, 1 touch-down; Branch, 3 for 50, 1 touchdown; Banszak, 3 for 17; Davis, 2 for 15; C. Smith, 1 for 14, 1 touchdown; Moore, 1 for 11.



# 1974 Team Statistics

	DALLAS	OPP.
TOTAL FIRST DOWNS .	295	199
By Rushing	147	63
By Passing	129	110
By Penalty	19	26
Third-Down Efficiency	84/205	69/207
TOTAL NET YARDS	4983	3463
Total Offensive Plays .	974	803
Avg. Gain per Play	5.1	4.3
Avg. Gain per Game	355.9	247.4
NET YARDS RUSHING .	2454	1344
Total Rushing Plays	542	417
Avg. Gain per Rush		3.2
Avg. Gain per Game	175.3	96.0
NET YARDS PASSING	2529	2119
Lost Att to Pass	47/327	37/332
Gross Yards Passing		2451
Attempts/Completions		349/178
Percent Completed		51.0
Had Intercepted	15	13
Avg. Net Pass per Gar	ne180.6	151.4
PUNTS/AVERAGE	73/38.5	93/39.9
PUNT RETURNS/AVG	62/9.2	31/11.1
KICKOFF RETURNS/AVG	3 49/21.9	61/19.6
MISC. RETURNS/YARDS	0/0	1/1
INTERCEPTS/AVG RET	13/8.5	15/6.2
PENALTIES/YARDS	86/703	69/657
FUMBLES/BALL LOST	31/16	31/13
TOTAL POINTS	297	235
Ava. Points per Game		16.8
Touchdowns	38	28
By Rushing	22	8
By Passing	14	17
By Returns		3
Field Goals		13/21
Conversions		28/28
Safeties	1	1

# Dallas Cowboys Final 1974 Statistics

RESULTS AND ATTENDANCE (8-6)	
	RECEIVING Player No. Yds. Avg. Lg. TD
(W) 24 At Atlanta (52,322) 0	Player No. Yds. Avg. Lg. TD Pearson 62 1087 17.5 501 2
(L) 10 At Philadelphia (64,088) 13 (L) 6 N. Y. GIANTS (45,841) 14	Garrison (rb) 34 253 7.4 30 1
	DuPree . 29 466 16.1 42† 4
	Richards 26 467 18.0 58† 5
(W) 31 PHILADELPHIA (43.586) 24	Hill (rb) 12 134 11.2 39 0 Young (rb) 11 73 6.6 14 0 Newhouse (rb) 9 47 7.4 21 0
(W) 21 At N. Y. Giants (61.918) 7	Young (rb) 11 73 6.6 14 0 Newhouse (rb) 9 67 7.4 21 0
	Hayes 7 118 16.9 35† 1
(W) 20 SAN FRANCISCO [50,018) 14 (L) 21 At Washington (54,395) 28	Houston 6 72 12.0 19 0
(L) 21 At Washington (54,395) 28 (W) 10 At Houston (49,775) 0	Fugett 4 60 15.0 24† 1
(W) 24 WASHINGTON (63,243) 23	Dennison (rb) 2 23 11.5 13 0
(W) 41 CLEVELAND (48,754) 17	Strayhorn (rb) 2 12 6.0 10 0 Barnes 37 37.0 37 0
(L) 23 At Oakland (45,850) 27	Staubach 1 -13 -13.0 -13 0
SCORE BY QUARTERS	Totals 206 2856 13.9 58† 14
COWBOYS 64 65 72 96-297	Opp. Totals 178 2451 13.8 81 17
OPPONENTS 23 120 63 29-235	PUNTING Player No. Yds. Aya. La. Bik.
PUNT RETURNS	Player No. Yds. Avg. Lg. Blk. Carrell
Player No. FC Yds. Avg. Lg. TD	Others
Morgan	Totals 73 2809 385 59 0
Harris 26 2 193 7.4 19 0	Opp. Totals 93 3713 39.9 69 1
Richards	INTERCEPTIONS
Waters 1 0 8 8.0 8 0	Player No. Yds. Avg. Lg. TD
Hayes 2 0 11 5.5 6 0	Harris 3 8 2.7 8 0 Lewis 2 45 22.5 27 0
Renfro I I 0 0.0 0 0 Totals 62 7 573 9.2 98† 1	Waters 2 26 13.0 24 0
Opp. Totals 31 10 343 11.1 58† 1	Jordan 2 23 11.5 13 0
	Green 2 2 1.0 2 0
KICKOFF RETURNS	Renfro 1 6 6.0 6 0
Player No. Yds. Avg. Lg. TD	Washington 1 0 0.0 0 0 Totals 13 110 8.5 27 0
Morgan	Opp. Totals 15 93 6.2 29 0
Young	FIELD GOALS
Harris 1 14 14.0 14 0	Player 1-19 20-29 30-39 40-49 50+
Strayhorn 2 19 9.5 18 0	Herrerai-l 5-5 2-4 0-2 0-1
Totals	Others0-0 1-1 1-4 0-3 0-0
Opp. Totals 61 1194 19.6 58 0	Opponents 0-0 2-5 8-11 3-4 0-1
RUSHING	SCORING Player TDR TDP TDR† PAT FG TP
Player Att. Yds. Avg. Lg. TD	
Hill	11111
Newhouse124 501 4.0 23 3	Hill
Newhouse 124 501 4.0 23 3 Garrison 113 429 3.8 18 5	Hill
Newhouse 124 501 4.0 23 3 Garrison 113 429 3.8 18 5 Staubach 47 320 6.8 29 3	Hill 7 0 0 0-0 0-0 42 Garrison 5 1 0 0-0 0-0 36 Richards 0 5 0 0-0 0-0 36 DuPree 0 4 0 0-0 0-0 24
Newhouse         124         501         4.0         23         3           Garrison         113         429         3.8         18         5           Staubach         47         320         6.8         29         3           Young         33         205         6.2         53         0	Hill 7 0 0 0-0 0-0 42 Garrison 5 1 0 0-0 0-0 38 Richards 0 5 0 0-0 0-0 30 DuPree 0 4 0 0-0 0-0 24 Dennison 4 0 0 0-0 0-0 24
Newhouse         124         501         4.0         23         3           Garrison         113         429         3.8         18         5           Staubach         47         320         6.8         29         3           Young         33         205         6.2         53         0           Strayhorn         11         66         6.0         24         0	Hill 7 0 0 0-0 0-0 42 Garrison 5 1 0 0-0 0-0 36 Richards 0 5 0 0-0 0-0 30 DuPree 0 4 0 0-0 0-0 24 Dennison .4 0 0 0-0 0-0 24 Staubach 3 0 0 0-0 0-0 18
Newhouse         124         501         4.0         23         3           Garrison         113         429         3.8         18         5           Staubach         47         320         6.8         29         3           Young         33         205         6.2         53         0           Strayhorn         11         66         6.0         24         0           Dennison         16         52         3.3         14         4           DuPree         4         43         10.8         20         0	Hill 7 0 0 0-0 0-0 42 Garrison 5 1 0 0-0 0-0 36 Richards 0 5 0 0-0 0-0 30 DuPree 0 4 0 0-0 0-0 24 Dennison .4 0 0 0-0 0-0 24 Staubach 3 0 0 0-0 0-0 18 Newhouse 3 0 0 0-0 0-0 18 Pearson 0 2 1 0-0 0-0 18
Newhouse         124         501         4.0         23         3           Garrison         113         429         3.8         18         5           Staubach         47         320         6.8         29         3           Young         33         205         6.2         53         0           Strayhorn         11         66         6.0         24         0           Dennison         16         52         3.3         14         4           DuPree         4         43         10.8         20         0	Hill 7 0 0 0-0 0-0 42 Garrison 5 1 0 0-0 0-0 36 Richards 0 5 0 0-0 0-0 30 DuPree 0 4 0 0-0 0-0 24 Dennison 4 0 0 0-0 0-0 24 Staubach 3 0 0 0-0 0-0 18 Newhouse 3 0 0 0-0 0-0 18 Pearson 0 2 1 0-0 0-0 18 Hayes 0 1 0 0-0 0-0 18
Newhouse         124         501         4.0         23         3           Garrison         113         429         3.8         18         5           Staubach         47         320         6.8         29         3           Young         33         205         6.2         53         0           Strayhorn         11         66         6.0         24         0           Dennison         16         52         3.3         14         4           DuPree         4         43         10.8         20         0           Waters         1         6         6.0         6         0           Pearson         3         6         2.0         22         0	Hill 7 0 0 0 0 0 0 0 0 42 Garrison 5 1 0 0 0 0 0 0 0 36 Richards 0 5 0 0 0 0 0 0 36 DuPree 0 4 0 0 0 0 0 24 Dennison 4 0 0 0 0 0 0 0 24 Staubach 3 0 0 0 0 0 0 0 18 Newhouse 3 0 0 0 0 0 0 0 18 Pearson 0 2 1 0 0 0 0 18 Hayes 0 1 0 0 0 0 0 0 6 Morgan 0 0 0 0 0 0 0 0 6 Morgan 0 0 0 0 0 0 0 0 0
Newhouse         124         501         4.0         23         3           Garrison         113         429         3.8         18         5           Staubach         47         320         6.8         29         3           Young         33         205         6.2         53         0           Strayhorn         11         66         6.0         24         0           Dennison         16         52         3.3         14         4           DuPree         4         43         10.8         20         0           Waters         1         6         6.0         6         0           Pearson         3         6         2.0         22         0           Richards         1         -5         -5.0         -5         0	Hill 7 0 0 0-0 0-0 42 Garrison 5 1 0 0-0 0-0 36 Richards 0 5 0 0-0 0-0 30 DuPree 0 4 0 0-0 0-0 24 Dennison 4 0 0 0-0 0-0 24 Staubach 3 0 0 0-0 0-0 18 Newhouse 3 0 0 0-0 0-0 18 Pearson 0 2 1 0-0 0-0 18 Hayes 0 1 0 0-0 0-0 6 Morgan 0 1 0-0 0-0 6 Fugett 0 1 0 0-0 0-0 6
Newhouse         124         501         4.0         23         3           Garrison         113         429         3.8         18         5           Staubach         47         320         6.8         29         3           Young         33         205         6.2         53         0           Strayhorn         11         66         6.0         24         0           Dennison         16         52         3.3         14         4           DuPree         4         43         10.8         20         0           Waters         1         6         6.0         6         0           Pearson         3         6         2.0         22         0           Richards         1         -5         -5.0         -5         0           Longley         4         -13         -3         2         1         0	Hill 7 0 0 0 0 0 0 0 0 42 Garrison 5 1 0 0 0 0 0 0 36 Richards 0 5 0 0 0 0 0 0 36 DuPree 0 4 0 0 0 0 0 0 24 Dennison 4 0 0 0 0 0 0 0 24 Staubach 3 0 0 0 0 0 0 0 0 18 Newhouse 3 0 0 0 0 0 0 0 18 Pearson 0 2 1 0 0 0 0 18 Hayes 0 1 0 0 0 0 0 6 Morgan 0 0 1 0 0 0 0 6 Fugett 0 1 0 0 0 0 0 6 Others 0 0 0 4 5 2 8 10 Totals 22 14 2 37-38 10 21 297
Newhouse         124         501         4.0         23         3           Garrison         113         429         3.8         18         5           Staubach         47         320         6.8         29         3           Young         33         205         6.2         53         0           Strayhorn         11         66         6.0         24         0           Dennison         16         52         3.3         14         4           DuPree         4         43         10.8         20         0           Waters         1         6         6.0         6         0           Pearson         3         6         2.0         22         0           Richards         1         -5         -5.0         -5         0           Longley         4         -13         -3.2         1         0           Totals         542         2454         4.5         53         22           Opp. Totals         417         1344         3.2         22         8	Hill 7 0 0 0 0 0 0 0 42 Garrison 5 1 0 0 0 0 0 0 36 Richards 0 5 0 0 0 0 0 0 30 DuPree 0 4 0 0 0 0 0 24 Dennison 4 0 0 0 0 0 0 24 Staubach 3 0 0 0 0 0 0 0 24 Staubach 3 0 0 0 0 0 0 0 18 Newhouse 3 0 0 0 0 0 0 18 Hayes 0 1 0 0 0 0 0 18 Hayes 0 1 0 0 0 0 0 18 Hugett 0 1 0 0 0 0 0 6 Others 0 0 0 45 2-8 10 Totals 22 14 2 37-38 10-21 297 Opp. Tot. 8 17 3 28-28 13-21 235
Newhouse         124         501         4.0         23         3           Garrison         113         429         3.8         18         5           Staubach         47         320         6.8         29         3           Young         33         205         6.2         53         0           Strayhorn         11         66         6.0         24         0           Dennison         16         52         3.3         14         4           DuPree         4         43         10.8         20         0           Waters         1         6         0.0         6         0           Pearson         3         6         2.0         22         0           Richards         1         -5         -5.0         -5         0           Longley         4         -13         -3.2         1         0           Totals         542         2454         4.5         53         22           Opp. Totals         417         1344         3.2         22         8	Hill 7 0 0 0 0 0 0 0 42 Garrison 5 1 0 0 0 0 0 0 36 Richards 0 5 0 0 0 0 0 0 36 Richards 0 5 0 0 0 0 0 0 36 DuPree 0 4 0 0 0 0 0 24 Dennison 4 0 0 0 0 0 0 0 24 Staubach 3 0 0 0 0 0 0 0 18 Newhouse 3 0 0 0 0 0 0 0 18 Pearson 0 2 1 0 0 0 0 18 Hayes 0 1 0 0 0 0 0 18 Hayes 0 1 0 0 0 0 0 6 Fugett 0 1 0 0 0 0 6 Fugett 0 1 0 0 0 0 6 Cythers 0 0 0 45 2 8 10 Totals 22 14 2 37-38 10-21 297 Opp. Tot. 8 17 3 28-28 13-21 235
Newhouse 124 501 4.0 23 3 Garrison 113 429 3.8 18 5 Staubach 47 320 6.8 29 3 Young 33 205 6.2 53 0 Strayhorn 11 66 6.0 24 0 Dennison 16 52 3.3 14 4 DuPree 4 43 10.8 20 0 Waters 1 6 6.0 6 0 Waters 1 6 6.0 6 0 Pearson 3 6 2.0 22 0 Richards 1 -5 -5.0 -5 0 Longley 4 -13 -3.2 1 0 Totals 542 2454 4.5 53 22 Opp. Totals 417 1344 3.2 22 8 PASS Avg.	Hill 7 0 0 0 0 0 0 0 42  Garrison 5 1 0 0 0 0 0 36  Richards 0 5 0 0 0 0 0 0 30  DuPree 0 4 0 0 0 0 0 24  Dennison 4 0 0 0 0 0 0 0 24  Staubach 3 0 0 0 0 0 0 0 0 18  Newhouse 3 0 0 0 0 0 0 0 18  Pearson 0 2 1 0 0 0 0 18  Hayes 0 1 0 0 0 0 0 0 6  Morgan 0 0 1 0 0 0 0 6  Morgan 0 0 1 0 0 0 0 6  Others 0 0 0 45 2-8 10  Totals 22 14 2 37-38 10 21 275  SING  Pct. Pct.
Newhouse         124         501         4.0         23         3           Garrison         113         429         3.8         18         5           Staubach         47         320         6.8         29         3           Young         33         205         6.2         53         0           Strayhorn         11         66         6.0         24         0           Dennison         16         52         3.3         14         4           DuPree         4         43         10.8         20         0           Waters         1         6         6.0         6         0           Pearson         3         6         2.0         22         0           Richards         1         -5         -50         -5         0           Longley         4         -13         -3.2         1         0           Opp. Totals         417         1344         3.2         22         8           Player         Att.         Comp.         Pct.         Yds.         Att.	Hill 7 0 0 0 0 0 0 0 42  Garrison 5 I 0 0 0 0 0 0 36  Richards 0 5 0 0 0 0 0 0 36  Richards 0 5 0 0 0 0 0 0 36  DuPree 0 4 0 0 0 0 0 0 24  Dennison 4 0 0 0 0 0 0 0 24  Staubach 3 0 0 0 0 0 0 0 0 18  Newhouse 3 0 0 0 0 0 0 0 18  Pearson 0 2 I 0 0 0 0 18  Hayes 0 I 0 0 0 0 0 18  Hayes 0 I 0 0 0 0 0 6  Fugett 0 I 0 0 0 0 0 6  Fugett 0 I 0 0 0 0 0 6  Others 0 0 0 45 2-8 10  Totals 22 14 2 37-38 10-21 297  Opp. Tot. 8 17 3 28-28 13-21 235  ING  Pct.  TD TD Lg. Int. Int. TT/Lost Rating
Newhouse	Hill 7 0 0 0 0 0 0 0 42  Garrison 5 1 0 0 0 0 0 36  Richards 0 5 0 0 0 0 0 0 30  DuPree 0 4 0 0 0 0 0 24  Dennison 4 0 0 0 0 0 0 0 24  Staubach 3 0 0 0 0 0 0 0 0 18  Newhouse 3 0 0 0 0 0 0 0 18  Pearson 0 2 1 0 0 0 0 18  Hayes 0 1 0 0 0 0 0 0 6  Morgan 0 0 1 0 0 0 0 6  Morgan 0 0 1 0 0 0 0 6  Others 0 0 0 45 2-8 10  Totals 22 14 2 37-38 10 21 275  SING  Pct. Pct.
Newhouse         124         501         4.0         23         3           Garrison         113         429         3.8         18         5           Staubach         47         320         6.8         29         3           Young         33         205         6.2         53         0           Strayhorn         11         66         6.0         24         0           Dennison         16         52         3.3         14         4           DuPree         4         43         10.8         20         0           Waters         1         6         6.0         6         0           Pearson         3         6         2.0         22         0           Richards         1         -5         -5.0         -5         0           Longley         4         -13         -3.2         1         0           Totals         542         2454         4.5         53         22           Opp. Totals         417         1344         3.2         22         8           PASS         Avg.         1         52         2552         7.09	Hill 7 0 0 0 0 0 0 0 42  Garrison 5 1 0 0 0 0 0 0 36  Richards 0 5 0 0 0 0 0 0 36  Richards 0 5 0 0 0 0 0 0 36  DuPree 0 4 0 0 0 0 0 0 24  Dennison 4 0 0 0 0 0 0 0 24  Staubach 3 0 0 0 0 0 0 0 0 18  Newhouse 3 0 0 0 0 0 0 0 18  Pearson 0 2 1 0 0 0 0 18  Hayes 0 1 0 0 0 0 0 18  Hayes 0 1 0 0 0 0 0 18  Fugett 0 1 0 0 0 0 0 6  Fugett 0 1 0 0 0 0 6  Cothers 0 0 0 45 2-8 10  Totals 22 14 2 37-38 10-21 297  Opp. Tot. 8 17 3 28-28 13-21 235  SING  Pct.  TD TD Lg. Int. Int. TT/Lost Rating  11 3.1 58† 15 4.2 45/309 68.5  2 9.5 50† 0 0.0 2/18 —
Newhouse         124         501         4.0         23         3           Garrison         113         429         3.8         18         5           Staubach         47         320         6.8         29         3           Young         33         205         6.2         53         0           Strayhorn         11         66         6.0         24         0           Dennison         16         52         3.3         14         4           DuPree         4         43         10.8         20         0           Waters         1         6         6.0         6         0           Pearson         3         6         2.0         22         0           Richards         1         -5         -5.0         -5         0           Longley         4         -13         -3.2         1         0           Totals         542         2454         4.5         53         22           Opp. Totals         417         1344         3.2         22         8           PASS         Avg.         1         52         2552         7.09	Hill 7 0 0 0 0 0 0 0 42  Garrison 5 1 0 0 0 0 0 36  Richards 0 5 0 0 0 0 0 0 36  Richards 0 5 0 0 0 0 0 0 36  DuPree 0 4 0 0 0 0 0 24  Dennison 4 0 0 0 0 0 0 0 24  Staubach 3 0 0 0 0 0 0 0 0 18  Newhouse 3 0 0 0 0 0 0 0 0 18  Pearson 0 2 1 0 0 0 0 0 18  Hayes 0 1 0 0 0 0 0 0 18  Hayes 0 1 0 0 0 0 0 0 6  Morgan 0 0 1 0 0 0 0 0 6  Gothers 0 0 0 4-5 2-8 10  Totals 22 14 2 37-38 10-21 297  Opp. Tot. 8 17 3 28-28 13-21 235  ING  Pet.  TD TD Lg. Int. Int. TT/Lost Ruting  II 3.1 58† 15 4.2 45/309 68.5  2 9.5 50† 0 0.0 2/18 —  1 100.0 46† 0 0.0 0/0 —
Newhouse         124         501         4.0         23         3           Garrison         113         429         3.8         18         5           Staubach         47         320         6.8         29         3           Young         33         205         6.2         53         0           Strayhorn         11         66         6.0         24         0           Dennison         16         52         3.3         14         4           DuPree         4         43         10.8         20         0           Waters         1         6         0         6         0         Pearson         3         6         2.0         22         0           Richards         1         -5         -5.0         -5         0         -5         0         50         22         0           Totals         542         2454         4.5         53         22         20         Pass         Avg.         PASS         Avg.           Player         Att.         Comp.         Pct.         Yds.         Att.         Staubach         360         190         52.8         2552	Hill 7 0 0 0 0 0 0 0 42  Garrison 5 1 0 0 0 0 0 0 36  Richards 0 5 0 0 0 0 0 0 36  DuPree 0 4 0 0 0 0 0 24  Dennison 4 0 0 0 0 0 0 24  Staubach 3 0 0 0 0 0 0 0 0 18  Newhouse 3 0 0 0 0 0 0 0 18  Pearson 0 2 1 0 0 0 0 18  Pearson 0 1 0 0 0 0 0 18  Hayes 0 1 0 0 0 0 0 18  Hayes 0 1 0 0 0 0 0 0 18  Fugett 0 1 0 0 0 0 0 6  Totals 22 14 2 37:38 10 21 297  Opp. Tot. 8 17 3 28:28 13-21 235  ING  Pet.  TD TD Lg. Int. Int. TT/Lost Rating  11 3.1 58† 15 4.2 45/309 68.5  2 9.5 50† 0 0.0 2/18  1 100.0 46† 0 0.0 0/0 —  1 100.0 46† 0 0.0 0/0 —  0 0.0 37 0 0.0 0/0 —
Newhouse         124         501         4.0         23         3           Garrison         113         429         3.8         18         5           Staubach         47         320         6.8         29         3           Young         33         205         6.2         53         0           Strayhorn         11         66         6.0         24         0           Dennison         16         52         3.3         14         4           DuPree         4         43         10.8         20         0           Waters         1         6         6.0         6         0           Pearson         3         6         2.0         22         0           Richards         1         -5         -5.0         -5         0           Longley         4         -13         -3.2         1         0           Totals         542         2454         4.5         53         22           Opp. Totals         417         1344         3.2         22         8           PASS         Avg.         1         52         2552         7.09	Hill 7 0 0 0 0 0 0 0 42  Garrison 5 1 0 0 0 0 0 36  Richards 0 5 0 0 0 0 0 0 36  Richards 0 5 0 0 0 0 0 0 36  DuPree 0 4 0 0 0 0 0 24  Dennison 4 0 0 0 0 0 0 0 24  Staubach 3 0 0 0 0 0 0 0 0 18  Newhouse 3 0 0 0 0 0 0 0 0 18  Pearson 0 2 1 0 0 0 0 0 18  Hayes 0 1 0 0 0 0 0 0 18  Hayes 0 1 0 0 0 0 0 0 6  Morgan 0 0 1 0 0 0 0 0 6  Gothers 0 0 0 4-5 2-8 10  Totals 22 14 2 37-38 10-21 297  Opp. Tot. 8 17 3 28-28 13-21 235  ING  Pet.  TD TD Lg. Int. Int. TT/Lost Ruting  II 3.1 58† 15 4.2 45/309 68.5  2 9.5 50† 0 0.0 2/18 —  1 100.0 46† 0 0.0 0/0 —



# **Cowboys Leaders By Years**

		•				•			
			RU	SHING	,				NFL/ NFC
Year	Plaver			Att.	Yds.	Avg.	Lor	q TD	Rank
1960	Dupre, L. G.				362	3.5	18		20
1961			· · · · · · · · · · · · · · · · · · ·						
1962					815	4.1	47		6
	Perkins, Don		• • • • • • • • • • • • • • • • • • • •		945	4.3	35		5
1963	Perkins, Don				614	4.1	19		10
1964	Perkins, Don				768	4.4	59	6	5
1965	Perkins, Don			177	690	3.9	43	0	7
1966	Reeves, Dan			175	757	4.3	67	8	6
1967	Perkins, Don			201	823	4.1	30		6
1968	Perkins, Don				836	4.4	28		6
1969	*Hill, Calvin				942	4.6	55		2
1970	*Thomas, Duar				803	5.3			
1971	Thomas, Dua				793		47		8/5
1972						4.5	56		11/7
					1,036	4.2	26	_	7/3
1973				273	1,142	4.2	21		3/2
1974	Hill, Calvin			185	844	4.6	27	7	8/3
									NFL/
			PA	SSING					NFC
Year	Player	Att.	Comp.	Pct.	Yds.	TD	Int.	Rating	Rank
1960	LeBaron, E.	225	111	49.3	1.736	12	25	53.4	8
1961	LeBaron, E.	236	120	50.8	1,741	i 4	16	66.5	9
1962	LeBaron, E.	166	95	57.2	1,436	16	9	95.3	
1963	Meredith, D.	310	167	53.9	2,381	17			3
1964							18	73.2	10
	Meredith, D.	323	158	48.9	2,143	9	16	67.3	15
1965	Meredith, D.	305	141	46.2	2,415	22	13	79.7	8
1966	Meredith, D.	344	177	51.5	2,805	24	12	87.7	4
1967	Meredith, D.	255	128	50.2	1,834	16	16	68.6	8
1968	Meredith, D.	309	171	55.3	2,500	2 i	12	88.3	2
1969	Morton, C.	302	162	53.6	2,619	21	15	85.4	5
1970	Morton, C.	207	102	49.3	1,819	15	7	89.7	5/4
1971	Staubach, R.	211	126	59.7	1,882	15	4	104.8	1/1
1972	Morton, C.	339	185	54.6	2,396	15	21	65.9	15/7
1973	Staubach, R.	286	179	62.6	2,428	23	15	94.6	1/1
1974	Staubach, R.	360	190	52.8	2,552	ĪĬ	15	68.5	14/7
1774	Sidabacii, K.	300	.,.	52.0	1,551	• •	13	00.5	14//
									NFL/
				EIVING					NFC
Year	Player		No		ds.	Avg.	Long		Rank
1960	Doran, Jim				554	17.9	75	3	21
1961	Howton, Billy	,			785	14.0	53	4	6
1962	Howton, Billy		49		706	14.4	69	6	15
1963	Clarke, Frank	<b>.</b>	43		833	19.4	75	10	3
1964	Clarke, Franl				973	15.0	49	5	3
1965	*Hayes, Bob				003	21.8	82	12	13
1966	Hayes, Bob				232	19.3	95	13	4
1967	Rentzel, Land				996	17.2	74	8	6
					009	18.7		_	
1968	Rentzel, Lanc						65	.6	3
1969	Rentzel, Land				960	22.3	75	12	. 20
1970	Hayes, Bob				889	26.1	89		45/26
1971	Garrison, Wa				396	9.9	36	i	23/10
1972	Hill, Calvin		43		364	8.5	33	3	18/9
1973	Hill, Calvin		32	:	290	9.1	29	Õ	36/21
1974	Pearson, Dre	w	62	1.0	087	17.9	50	2	3/2

		PUNTING			Had	NFL/ NFC
Year	Player	No.	Avg.	Long	Blocked	
1960	Sherer, Dave		42.5	67	ı	7
1961	*Green, Allen		36.7	53	i	14
1962	Baker, Sam		45.4	72	ò	3
1963	Baker, Sam		44.2	64	ŏ	7
1964	*Lothridge, Billy	62	40.3	75	ĭ	15
1965	Villanueva, Danny	60	41.8	58	ò	10
1966	Villanueva, Danny	65	39.2	58	ĭ	13
1967	Villanueva, Danny		40.4	57	Ó	9
1968	Widby, Ron		40.9	84	Ó	5
1969	Widby, Ron	63	43.3	62	0	2
1970	Widby, Ron	69	41.3	59	1	10/2
1971	Widby, Ron	56	41.6	59	1	8/3
1972	*Bateman, Marv		38.2	61		24/13
1973	Bateman, Marv	55	41.6	62	2	11/7
1974	*Carrell, Duane	40	39.8	59	0	11/5
		SCORING				NFL/
Year		TD	PAT	FG	Tot.	NFC Rank
1960	Player		21			
1961	Cone, Fred Clarke, Frank	U	0	6 0	39 54	27 22
1962	Paker Cam		50	14	92	6
1963	Baker, Sam Baker, Sam	ő	38	9	65	14
1964	*VanRaaphorst, Dick	0	28	14	70	13
1965	Villanueva, Danny		37	16	85	10
1966	Villanueva, Danny		56	17	107	. 2
1967	Hayes, Bob	11	ő	0	66	16
1968	Clark, Mike	0	54	17	105	2
1969	Clark, Mike Clark, Mike	0	43	20	103	2
1970	Clark, Mike	0	35	8 1	89	12/8
1971	Clark, Mike	. 0	47	13	86	13/7
1972	Fritsch, Ioni	0	36	21	99	7/3
1973	Fritsch, Toni	0	43	18	97	11/7
1974	*Herrera, Efren	0	33	8	57	26/9
	VIC.V	OFF RETU	DNE			NFL/
Year	Player No				TD	NFC Rank
1960			Avg.	Long	TD	
1961	Franckhauser, Tom 26 *Marsh, Amos 26	526	20.2	46	0	19 13
1962	Marsh, Amos 29	667 725	25.7 25.0	79 101	0	10
1963	*Stiger, Jim 18	432		66	ò	12
1964	*Renfro, Mel 40	1,017	24.0 25.4	65	0	7
1965	Renfro, Mel 21	630	30.0	100	ĭ	4
1966	Renfro, Mel 19	487	25.6	87	j	9
1967	Garrison, Walt 20	366	18.3	36	ò	23
1968	Baynham, Craig 23	590	25.7	40	ő	7
1969	*Flowers, Richmond. 11	283	25.7	30	ŏ	29
1970	*Flowers, Richmond 11 *Thomas, Duane 19	416	21.9	33		13/10
1971	Harris, Cliff 29	823	28.4	77	0	4/4
1972	Harris, Cliff 26	615	23.7	44		23/11
1973	**Montgomery, Mike 6	175	29.2	63	0	DNQ
1974	*Morgan, Dennis 35	823	23.5	43	0 2	11/11
	*Rookie					
	*******		_			

<sup>\*\*</sup>Did Not Qualify (Minimum 14 returns required).

					NFL/
v		GOALS			NFC
Year		tt. Made		Long	Rank
1960	Cone, Fred		.462	45	12
1961		9 6	.667	42	13
1962	Baker, Sam		.519	53	3
1963	Baker, Sam	20 9	.450	53	12
1964	*VanRaaphorst, Dick 2		.483	43	8
1965	Villanueva, Danny	27 16	.593	41	7
1966	Villanueva, Danny	31 17	.548	37	8
1967	Villanueva, Danny	23 9	.391	34	14
1968	Clark, Mike		.586	50	7
1969	Clark, Mike		.555	47	5
1970	Clark, Mike		.667	43	7/4
1971	Clark, Mike		.520	48	19/9
1972	Fritsch, Toni		.583	54	18/8
1973	Fritsch, Toni		.643	37	12/4
1974		13 8	.615	37	11/5
. , , ,	rioriera, Erien	15 0	.015	37	NFL/
	DIINT	RETURNS			NFC
Year	Player No.	Yds.	A 1	TD	
1960	Butler, Bill 13	131		ong TD	Rank
1961				6 0	. 2
	*Marsh, Amos 14	71		9 0	14
1962	Lockett, J. W 8	.45		7 0	14
1963	*Stiger, Jim 14	141		15 0	6
1964	*Renfro, Mel 32	418		59 I	3
1965	Renfro, Mel 24	145		35 0	9
1966	Hayes, Bob 17	106		18 0	7
1967	Hayes, Bob 24	276		59 !	2
1968	Hayes, Bob 15	312		70 2	i
1969	Hayes, Bob 18	179	9.9	50 0	3
1970	Hayes, Bob 15	116		34 0	20/7
1971	Harris, Cliff 17 Harris, Cliff 19	129	7.6	35 0	11/4
1972	Harris, Cliff 19	78	4.1	21 0	21/11
1973	*Richards, Golden 21	139	6.6	16 0	23/10
1974	*Morgan, Dennis 19	287	15.1	78 1	3/2
					NFL/
	INTER	CEPTIONS			NFC
Year	Player No.	Yds.	Avg. L	ong TD	Rank
1960	Bishop, Don 3	13		13 0	25
	Franckhauser, Tom 3	11	3.7	9 0	25
1961	Bishop, Don 8	172	21.5	57 0	2
1962	Bishop, Don 6	134	22.3	14 0	9
1963	Green, Cornell 7	211	30.1	55 0	6
1964	*Renfro, Mel	110	15.7	39	4
1965	Green, Cornell 3	49	16.3	13 0	27
.,,,	Livingston, Warren 3	5	1.7	5 0	27
	*Logan, Obert 3	5	1.7	3 0	27
1966	Green, Cornell 4	88	22.0	41 1	21
1967	Green, Cornell 7	52		28 0	7
.,,,	Renfro, Mel 7	38		30 0	9
1968	Howley, Chuck 6	115		58 I	ıί
1969	Renfro, Mel10	118		41 0	1
1970	*Waters, Charlie 5	45		20 0	16/9
1970		182		46 0	
					9/4
1972	Waters, Charlie 6	132		56	7/3
1973	Jordan, Lee Roy 6	78		31 1	4/2
1974	Harris, Cliff	8	2.7	8 0	42/20
	*Rookie				

# **Cowboys Statistical History**

(ALL FIGURES ARE PER GAME AVERAGE)

			_			OF.	FENS	E							
	1960	1961	1962	1963	1964	1965	1966	1967	1968	1969	1970	1971	1972	1973	1974
No. Rushes	25 8	29.6	31.0	30.0	31.1	29.7	33.6	34.1	34.3	38.0	37.3	36.6	35.6	38.7	38.7
Yards Rushing	87 4	103 0	145.7	128.2	120.8	114.9	151.6	135.7	149.3	162.6	164.3	160.6	151.7	172.7	175.3
Yards Passing	175.3	1.0.1	205.1	176.3	143.8	170.5	215.9	199.9	216.1	203.3	174.6	199.0	167.3	166.6	180.6
Total Yards	262.8	320.0	350.9	304.5	264.6	285.4	367.5	335.6	365.5	345.8	338.9	359.6	319.0	339.4	355.9
Pass Attempts	29.5	30.1	27.1	26.8	28.9	25.9	29.5	29.8	28.5	25.4	21.2	25.8	26.2	22.9	27.5
Pass Comp.	13 6	15.4	14.3	14.3	13.7	12.0	15.3	15.0	15.5	13.5	10.6	14.7	14.0	13.7	14.7
Had Int.	2.8	1.9	1.2	1.5	1.7	1.3	1.0	2.0	1.3	1.3	1.1	1.0	1.6	1.1	1.1
Pct. Comp.	46.0	50.9	52.6	53.3	47.5	46.4	51.8	50.4	54.4	53.2	50.2	57.1	53.4	59.8	53.5
TD Passes	. 1,4	1.6	2.2	1.4	0.7	1.8	1.9	2.0	8.1	1.5	1.3	1.6	1.1	1.9	1.0
First Downs	15.0	17.1	17.6	17.7	16.4	15.1	20.5	18.6	21.2	19.6	16.4	20.6	18.3	20.1	21.1
Points Scored	14.8	16.9	28.4	21.8	17.9	23.2	31.8	24.4	30.8	26.4	21.4	29.0	22.8	27.3	21.2
Touchdowns	1.9	2.1	3.6	2.9	2.1	2.9	4.0	3.2	3.9	3.1	2.5	3.6	2.6	3.3	2.7
FG Attempts	1.1	1.7	1.9	1.4	2.1	1.9	2.2	1.6	2.0	2.6	1.9	2.4	2.6	2.1	1.5 0.7
FGs Made	0.5	0.6	1.0	0.6	1.0	1.1	1.2	0.6	1.2	1.4	1.3	1.3	1.5	1.4	
No. Punts	5.0	4.4	4.1	5.1	5.6	5.2	4.6	4.8	4.2	4.5	4.9	4.0	3.6	4.2 41.5	5.2 38.5
Punting Avg.	41.3	36.7	45.4	44.2	38.9	41.3	39.2	40.4	40.9	43.3	41.3	41.6	38.2		
Fumbles	1.8	3.3	2.3	2.1	2.8	2.2	1.5	1.9	1.5	2.0	2.1	2.1	1.9	1.B 0.9	2.2
Fumbles Lost	1.4	15	1.4	1.1	1.4	1.2	0.7	1.0	1.0	0.9	0.9	1.5	1.1		1.1
Penalties	5.2	3.4	4.4	4.8	6.9	5.6	5.9	5.8	5.5	5.8	6.2	6.7	6.4	5.9	6.1 50.2
Yards Penalized Yds, Lost Att.	50.0	30.5	45.6	44.8	68.0	50.7	58.9	56.1	53.6	60.0	66.7	0.83	40.1	54.4	30.2
to Pass	. 23.7	18.4	17.4	23.6	35.9	26.4	22.0	21.0	17.8	26.1	21.1	17.2	17.0	19.2	23.4
Times Trapped				3.1	4.9	3.9	3.0	3.0	2.4	3.1	2.8	2.3	2.2	3.1	3.4
						_ DE	FENS	E		_					_
	1960	1961	1962	1963	1964	1965	1966	1967	1968	1969	1970	1971	1972	1973	1974
No. Rushes	37.3	32 4	27.6	32.5	31.3	30.1	25.4	24.2	26.4	22.4	29.6	25.2	30.6	31.1	29.8
Yds, Rushing	186.8	154.4	107.9	149.6	107.4	103.1	84.0	77.2	85.3	75.0	118.3	81.7	108.2	105.1	96.0
Yds. Passing	177 5	173.6	262.4	230.8	160.4	196.3	170.1	199.3	174.1	189.B	159.0	166.0	0.031	142.5	151.4
Total Yards	364.3	328.0	370.3	380.4	267.9	299.4	254.1	276.5	259.5	265.5	277.3	247.7	268.2	247.6	247.4
Pass Att.	32.8	23.3	31.2	28.8	26.9	30.3	32.6	34.4	30.8	32.7	28.5	30.1	27.3	25.1	24.9
Passes Comp.	13.3	12.0	16.6	14.4	12.3	14.6	15.1	18.6	15.7	16.8	13.8	14.9	13.4	13.4	12.7
Opp. Had Int.	1.3	1.8	1.4	1.9	1.7	1.3	1.2	2.1	1.9	1.8	1.7	1.9	1.1	1.3	0.9 51.0
Pct. Comp.	49.8	51.5	53.4	50.1	45.6	48.4	46.4	53.9	51.4	51.3	48.4	49.6	49.0 1.3	53.1 1.1	1.2
TD Passes	1.8	1.5	2.4	2.2	1.6	1.2	1.2	1.5	1.4	1.6	0.7 14.6	1.1	15.5	14.9	14.2
First Downs	18.0	18.1	19.6	19.0	15.1	17.1	15.8	16.9	14.4	14.5	15.8	15.9	17.1	14.5	16.8
Points	30.8	27.1	28.7	27.0	20.6	20.0	17.1	19.1	13.3			1.8	2.0	1.6	2.0
Touchdowns	3.8	3.5	3.7	3.4	2.4	2.4	2.1	2.5 1.6	1.6	2.0 1.7	1.7	8.1	2.4	2.1	1.5
FG Attempts	2.1	2.0	1.6	2.3 1.1	1.9	2.0 1.2	2.2 0.9	0.6	0.6	0.6	1.2	1.1	1.1	1.0	0.9
FGs Made No. Punts	. 1.4 4.2	1.0 3.1	4.5	3.7	5.7	5.1	5.6	5.1	5.5	5.8	5.3	4.6	4.6	5.0	6.6
Punting Avg.	41.3	45.5	40.6	41.5	43.5	42.9	42.4	42.5	40.5	42.2	41.1	41.5	40.6	39.4	39.9
Fumbles	1.8	2.1	2.4	1.6	1.9	2.6	1.6	1.9	1.5	1.6	1.8	2.9	2.9	3.1	2.2
Fumbles Lost	0.9	1 3	1,1	0.8	1.4	1.4	1.0	1.4	1.0	0.8	1.0	1.8	1.2	1.6	0.9
Penalties	6.0	2.7	4.0	3.7	5.4	3.6	4.5	4.6	3.9	4.1	5.0	4.4	4.2	3.7	4.9
Yds, Penalized Yds, Lost Att.	56.0	25 9	40.6	34.2	55.8	34.5	55.6	50.5	46.9	48.6	52.3	46.2	41.9	36.9	46.9
to Pass	. 14.6	14.6	16.4	11.5	23.2	22.5	30.0	26.2	28.5	32.3	22.4	24.0	19.1	21.9	23.7

# **Cowboys All-Time Leaders**

### RUSHING

Player	Att.	Yds.	Avg.	Long	TD
1. Perkins, Don (1961-68)	500	6,217	4.1	59	42
2. Hill, Calvin (1969-74)		5,009	4.3	55	39
3. Garrison, Walt (1966-74)		3,886	4.3	41	30
4. Marsh, Amos (1961-64)		2,065	4.8	71	14
5. Reeves, Dan (1965-72)		1,990	3.7	67	25
6. Thomas, Duane (1970-71)		1,596	4.9	56	16
7. Staubach, Roger (1969-74)	182	1,239	6.8	3 1	9

#### **PASSING**

Player	Att.	Comp.	Pct.	Yds.	TD	int.	Rating
1. Staubach, Roger (1969	-74)1,006	571	56.8	7.923	52	46	80.4
2. Morton, Craig (1965-)	74)1,308	685	52.4	10.279	80	73	75.5
3. Meredith, Don (1960-6	58)2,308	1,170	50.7	17.199	135	111	74 7
4. LeBaron, Eddie (1960-	63) 692	359	51.9	5,331	45	52	67.8

#### RECEIVING

Player No.	Yds.	Avg.	Long	TD
I. Hayes, Bob (1965-74)365	7,295	20.0	95	71
2. Clarke, Frank (1960-67)281	5,214	18.6	80	50
3. Rentzel, Lance (1967-70)183	3,521	19.2	86	31
4. Garrison, Walt (1966-74)182	1,794	9.9	53	9
5. Howton, Billy (1960-63)	2,368	14.7	69	17
6. Perkins, Don (1961-68)146	1,310	9.0	39	3
7. Hill, Calvin (1969-74)139	1,359	9.8	39	6
8. Reeves, Dan (1965-72)129	1,693	13.1	60	17
9. Norman, Pettis (1963-70)124	1,672	13.5	49	14

#### SCORING

Player TD	PAT	FG	Total
I. Hayes, Bob (1965-74)76	_	_	456
2. Clark, Mike (1968-71, 1973)	180	69	387
3. Clarke, Frank (1960-67)51		_	306
4. Perkins, Don (1961-68)45		_	270
4. Hill, Calvin (1969-74)45	_		270
6. Villanueva, Danny (1965-67)	134	42	260
7. Reeves, Dan (1965-72)42	I (ru	n) —	253

# PUNTING

1 01111	.,,				
Player	No.	Avg.	Lo	nq	Blk.
1. Baker, Sam (1962-63)	128	45.1		2	0
2. Sherer. Dave (1960)		42.5	6		ĭ
			_	-	
3. Widby, Ron (1968-71)	247	41.8	_	4	2
4. Lothridge, Billy (1964)	62	40.3	7	5	1
5. Villanueva, Danny (1965-67)	192	40.3	5	8	ı
6. Carrell, Duane (1974)		39.8	5	9	0
7. Bateman, Mary (1972-74)		39.3	6	2	2
8. Green, Allen (1961)		36.7		3	ī
o. Oleen, Anen (1701)	01	30.7	,	•	•
INTERCE	TIONS				
<b></b>	N1 -	Yds.	A		TD
Player	No.		Avg.	Long	
1. Renfro, Mel (1964-74)		505	11.7	90	3
2. Green, Cornell (1962-74)	34	552	16.2	59	2
3. Jordan, Lee Roy (1963-74)	26	386	14.8	49	3
4. Howley, Chuck (1961-73)	24	395	16.5	58	2
5. Bishop, Don (1960-65)		364	16.5	57	0
6. Gaechter, Mike (1962-69)		420	20.0	100	ĭ
					Ó
7. Waters, Charlie (1970-74)		352	17.6	56	
8. Tubbs, Jerry (1960-67)	15	176	11.7	44	0
PUNT RETURNS (M	Ain. 20	Returns)			
Player	No.	Yds.	Avg.	Long	TD
1. Hayes, Bob (1965-74)		1.158	11.1	90	3
2. Renfro, Mel (1964-74)		842	7.7	69	Ī
		420	6.5	35	Ö
3. Harris, Cliff (1970-74)					
4. Rentzel, Lance (1967-70)		152	6.3	27	0
4. Richards, Golden (1973-74)	34	213	6.3	46	0
KICKOFF RETURNS	(Min. 4	0 Returns)	)		
Player	No.	Yds.	Avg.	Long	TD
		2,246	26.4	100	2
1. Renfro, Mel (1964-74)		-		77	0
2. Harris, Cliff (1970-74)		1,622	25.7		-
3. Marsh, Amos (1961-64)		1,561	24.0	101	1
4. Garrison, Walt (1966-74)	.41	813	19.8	36	0
FIELD G	OALS				
Player	Att.	Made	Pct.		Long
		69	.580		50
I. Clark, Mike (1968-71, 1973)					54
2. Fritsch, Toni (1971-73)		44	.611		-
3. Villanueva, Danny (1965-67)		42	.519		41
4. Baker, Sam (1962-63)	47	23	.489		53
5. Van Raaphorst, Dick (1964)	. 29	14	.483		43
6. Herrera, Efren (1974)		8	.615		39
7. Cone, Fred (1960)		6	.462		45
8. Bielski, Dick (1961)		6	.667		42
		2	.250		33
9. Percival, Mac (1974)	. •	4	.250		,,

# **COWBOYS RECORDS**

# **Team Season Records**

	MOST POINTS SCORED			
Cowboys	445 in 1966 — Opponents .	402	in	1962
	FEWEST POINTS SCORED			
Cowboys.	177* in 1960 — Opponents	186	in	1968
Cowboys	236 in 1961			
·	MOST TOUCHDOWNS SCORED			
Cowboys	56 in 1966 — Opponents	. 52	in	1962
•	FEWEST TOUCHDOWNS SCORED			
Cowboys	22* := 1040	in 1968	&	1973
Cowboys	29 in 1961		_	
•	MOST FIRST DOWNS			
Cowbovs	297 in 1968 — Opponents	274	in	1962
	FEWEST FIRST DOWNS		•••	. , 02
Cowbovs	180* in 1960 — Opponents	199	in	1974
Cowboys			•••	1777
	MACT FIRST BOWLE BUSINES			
Cowboys		122	in	1961
0020,0	FEWEST FIRST DOWNS RUSHING		•••	.,01
Cowhovs	57* in 1960 — Opponents	52	in	0401
Cowboys	87 in 1965		•••	.,,,
	MOST FIRST DOWNS PASSING			
Cowboys	144 in 1971 — Opponents	166	in	1962
	.144 in 1971 — Opponents			. , , ,
	95 in 1970 — Opponents		in	1940
	— Opponents			
	MOST FIRST DOWNS BY PENALTIES			
Cowboys		27	in	1967
	FEWEST FIRST DOWNS BY PENALTIES		•••	.,,,
Cowboys	9 in 1961, 1962 & 1971 — Opponents		in	1969
00110075	MOST NET YARDS OFFENSE		•••	1707
Cowhove	5,145 in 1966 — Opponents	5,325	in	1042
Cowboys	FEWEST NET YARDS OFFENSE	,	•••	1703
Cowboys		3,463	in	1074
Cowboys		-,	•••	1777
COMBOYS	MOST NET YARDS RUSHING			
Campane	2,454 in 1974 — Opponents	2,242*	in	1040
Cowboys	FEWEST NET YARDS RUSHING	-,		1700
Cambana	1,049* in 1960 — Opponents	1.050	:_	10/0
Cowboys	1,608 in 1965	, 0 3 0	111	1404
Cowboys	MOST NET YARDS PASSING			
C	3,026 in 1968 — Opponents	2 / 7 /		
Cowboys	JUZO IN 1700 — Opponents	.3,674	ın	1962
<b>~</b> 1	FEWEST NET YARDS PASSING			
Cowboys	2,013 in 1964 — Opponents	1,913	in	1970
	*12 Games			

	MOST TOTAL YARDS PASSING					
Cowboys	3,331 in 1966 — Opponents			3,904	in	1962
	FEWEST TOTAL YARDS PASSING					
Cowboys			- 2	2,226	in	1970
Cowboys						
Cowboys	MOST TIMES TACKLED PASSER					
Cowboys	60 in 1966 — Opponents  MOST YARDS LOST ATTEMPTING TO F			68	ın	1964
Cowboys	503 in 1964 — Opponents	A2:	•	420	•-	1966
00,,,,	FEWEST YARDS LOST ATTEMPTING TO	DA	CC	420	т	1700
Cowboys	238 in 1972 — Opponents	FA	.33	141	in	1963
	MOST FUMBLES			101	***	1703
Cowboys	46 in 1961 — Opponents			44	in	1973
	MOST FUMBLES LOST			77	***	1773
Cowboys	21 in 1961 & 1971 — Opponents			25	in	1971
	FEWEST FUMBLES				•••	
Cowboys	21* in 1960 — Opponents			21*	in	1960
Cowboys	21* in 1960 — Opponents 21 in 1968 — Opponents					1968
•	FEWEST FUMBLES LOST				•••	
Cowboys	10 in 1966 — Opponents			*וו	in	1960
	— Opponents	11	in	1963		
	MOST PASS ATTEMPTS		•••		_	
Cowboys	422 in 1961 — Opponents			482	in	1967
•	FEWEST PASS ATTEMPTS				•••	
Cowboys			•	293*	in	1960
•	— Opponents			326		1961
	MOST PASS COMPLETIONS					
Cowboys	217 in 1968 — Opponents			260	in	1967
	FEWEST PASS COMPLETIONS					
Cowboys	149 in 1970 — Opponents			146*	in	1960
	— Opponents		1	861	in	1961
	MOST PASSES INTERCEPTED					
Cowboys	29 in 1967 — Opponents			33*	in	1960
	FEWEST PASSES INTERCEPTED					
Cowboys	15* in 1960 Opponents	14	in	1966	&	1971
Cowboys	13 in 1974					
	MOST PENALTIES					
Cowboys	97 in 1964 — Opponents			.75	in	1964
	FEWEST PENALTIES					
Cowboys	47 in 1961 — Opponents			38	in	1961
	MOST YARDS PENALIZED					
Cowboys	952 in 1964 and 1971 — Opponents			78 I	in	1964
	FEWEST YARDS PENALIZED					
Cowboys	427 in 1961 — Opponents			362	in	1961
	MOST PUNTS					
Cowboys.	78 in 1964 — Opponents			93	in	1974
	FEWEST PUNTS					
Cowboys	51 in 1972 — Opponents			.43	in	1961
	*12 Games					

# Team Single Game Records

		MOST POINTS	
Cowboys	59	vs. Detroit (59-13)	September 15, 1968
Opp.	54	Minnesota (54-13)	Öctober 18, 1970
Combined	86	vs. Buffalo (49-37)	September 19, 1971
		MOST FIRST DOWNS	•
Cowboys	32	vs. Philadelphia	October 9, 1966
Opp.	29	Pittsburgh	October 22, 1967
		FEWEST FIRST DOWNS	
Cowboys	8	vs. Cleveland	October 16, 1960
		vs. Pittsburgh	November 12, 1961
		vs. St. Louis	December 10, 1961
		vs. Green Bay	November 29, 1964
		vs. Philadelphia	
Орр.	5	Philadelphia	November 6, 1966
		Philadelphia	October 20, 1974
		MOST FIRST DOWNS RUSHI	NG
Cowboys	16	vs. Washington	November 16, 1969
		vs. Washington	December 6, 1970
		*vs. San Francisco	January 3, 1971
Орр.	15	Cleveland	December 3, 1961
		Pittsburgh	September 23, 1962
		FEWEST FIRST DOWNS RUSH	IING
Cowboys	0	vs. Philadelphia	November 1, 1970
Opp.	0	Philadelphia	October 9, 1966
		Pittsburgh	October 30, 1966
		MOST FIRST DOWNS PASSI	NG
Cowboys	23	vs. San Francisco	November 10, 1963
Орр.	21	Chicago	
	_	FEWEST FIRST DOWNS PASS	
Cowboys	3	vs. Cleveland	October 16, 1960
		vs. St. Louis	
		vs. Washington	
		vs. St. Louis	December 4, 1966
		vs. Minnesota	October 20, 1968
		vs. Atlanta	October 11, 1970
		*vs. Detroit	December 26, 1970
_		vs. Washington Chicago	December 9, 1972
Орр.	j	Chicago	September 16, 1973
	_	MOST FIRST DOWNS BY PEN	
Cowboys	5	vs. Detroit	December II, 1960
		vs. Philadelphia	Name L 2 1967
_	_	vs. St. Louis	November 3, 1974
Орр.	5	Cleveland	
		Cleveland	December /, 19/4
- 1		MOST NET YARDS TOTAL OF vs. Philadelphia	Cataban G 10//
Cowboys	652	St. Louis	December 9, 1966
Орр.	527	St. Louis	EFENCE December 4, 1962
<b>~</b> .		FEWEST NET YARDS TOTAL O	Premier IO 10/1
Cowboys	126	vs. St. Louis	O-t-b 24 10/5
Орр.	63	Green Bay	
C I	201	MOST NET YARDS RUSHII	November 10 1000
Cowboys	286	vs. Philadelphia	
Opp.	289	Philadelphia	October 22, 1961
		*Playoff Game.	

		FEWEST NET YARDS RUSHING	<b>;</b>	
Cowboys	41	vs. San Francisco	November 7, 1	965
Opp.	7	Pittsburgh	October 30, 1	966
• •		MOST NET YARDS PASSING		
Cowboys	440	vs. Philadelphia	October 9, i	966
Opp.	437	Chicago	November 18, I	962
• •		FEWEST NET YARDS PASSING	;	
Cowboys	<u>—10</u>	vs. Green Bay	October 24, 1	965
Opp.	<u>—</u> і	Green Bay	October 24, 1	965
		MOST GROSS YARDS PASSING	5	
Cowboys	460	vs. San Francisco	November 10, 1	963
Орр.	466	Chicago	November 18, 1	962
		FEWEST GROSS YARDS PASSIN		
Cowboys	42	vs. Green Bay	October 24, 1	1965
Орр.	27	New York Jets	December 4, 1	1971
		OST YARDS LOST ATTEMPTING TO		
Cowboys	66	vs. San Francisco	November 23,	1972
Орр.	79	Philadelphia	November 19,	1972
		MOST TIMES TACKLING PASSI		
Cowboys	12	vs. Pittsburgh	November 22,	1966
Opp.	9	Green Bay	October 24,	1965
• •		San Francisco	November 23,	1972
		MOST INTERCEPTIONS		
Cowboys	7	vs. Philadelphia	September 30,	1960
•		vs. Philadelphia	September 26,	1971
Opp.	5	St. Louis	November 5,	1961
- 66.		MOST FUMBLES		
Cowboys	7	vs. New York Giants	October 11,	1971
Opp.	7	Washington	November 28,	1965
• •		St. Louis	December 3,	1972
		MOST FUMBLES LOST		
Cowboys	5	vs. New Orleans	November 3,	1968
•		vs. New York Giants	October 11.	1971
Opp.	5	New York Giants	October II,	1971
• •		Chicago	September 16,	1973
		MOST PENALTIES		
Cowboys	13	vs. Philadelphia		
		vs. Washington	November 28,	1965
		vs. Buffalo	September 19,	1971
Орр.	11	Chicago	November 1,	1964
- , , .		FEWEST PENALTIES		
Cowboys	0	vs. St. Louis	December 10,	1961
Opp.	0	Pittsburgh	October 21,	1962
		Philadelphia	December 5,	1965
		Detroit	December 26.	1970
		*Miami	January 16,	1972
		MOST YARDS LOST ON PENALT	TIES	
Cowboys	161	vs. Washington	November 22,	1970
Орр.	149	Los Angeles	November 6,	1960
• •		MOST PUNTS		
Cowboys	10	vs. Pittsburgh	November 12,	1961
•		vs. Detroit	October 13,	1963
		vs. Cleveland	October 17,	1965
Орр.	11	Los Angeles	September 30,	1962
• •		Atlanta	September 15,	1974
		*Playoff Game.		
		•		

# Miscellaneous Records

#### INDIVIDUAL

- Most Consecutive Passes Completed Don Meredith, 10 vs. Philadelphia. Nov. 17, 1963; Craig Morton, 10 vs. Philadelphia, Oct. 19, 1969, and 10 vs. Baltimore, Oct. 15, 1972; Roger Staubach, 10 (last 7 vs. Denver, Dec. 2, 1973, and first 3 vs. Washington, Dec. 9, 1973).
- Most Consecutive Passes Without an Interception Don Meredith, 166; (began vs. Phila., Dec. 5, 1965, ended vs. St. Louis, Oct. 16, 1966).
- Most Consecutive Games to Rush for TD Dan Reeves, 4 in 1966; Walt Garrison, 4 in 1973.
- Most Consecutive Games to Catch TD Passes Frank Clarke, 7 (final game of 1961 season, first six games in '62); Bob Hayes, 7 (final three games of 1965 season, first four games in 1966).
- Most Consecutive Games Intercept Pass Don Bishop, 5 in 1961.
- Most Consecutive PATs Mike Clark, 99 (last 17 in 1969, all 35 in 1970 and all 47 in 1971).
- Most Consecutive Games at Least One Pass Catch—Lance Rentzel, 36 (final six games of 1967 season, all of 1968 and 1969, first two games of 1970).
- Most Consecutive Games Kick FG—Mike Clark, 10 (Final nine games of 1969 season, first game in 1970); Toni Fritsch, 10 (Final seven games of 1972 season, first three games in 1973).
- Most Consecutive Games Played Bob Lilly, all 196 from 1961 through 1974.

#### TEAM

Most Consecutive Games Intercept Pass - 28 (every game in '62 and '63).

Most Consecutive PATs — 162 ('69, '70, '71, '72, '73).

Most Consecutive Games Without Losing Fumble — 3 in '73 and '74.

PAT record - 21 of 23 in '60 - last 17 straight.

29 of 29 in '61 - all 29.

50 of 51 in '62 - first 33, last 17.

38 of 40 in '63 - first 32.

28 of 30 in '64 - last 23.

37 of 38 in '65 - last 24.

56 of 56 in '66 -- all 56.

41 of 44 in '67 - first 8, last 1.

54 of 54 in '68 - all 54.

43 of 44 in '69 - first 26, last 17.

35 of 35 in '70 - all 35.

50 of 50 in '71 - all 50.

36 of 36 in '72 - all 36.

45 of 46 in '73 - first 24, last 21.

37 of 38 in '74 - first 4, last 33.

# **Individual Season Records**

RUSHING Most Yards Gained 1,142 — Calvin Hill 1973 Most Carries Best Avg. (Min. 50 carries)...... 5.6 — Amos Marsh 1962 11 — Duane Thomas 1971 Most Touchdowns PASSING 360 - Roger Staubach ...... 1974 Most Attempts Most Completions..... Most Yards Gained 2,805 — Don Meredith 1966 Most Touchdowns Best Percentage Best Avg. Gain Per Attempt...... 8.9 — Roger Staubach ...... 1971 Most Interceptions Poorest Percentage..... 37.7 — Don Heinrich 1960 RECEIVING Most Receptions Most Yards Gained 1,232 — Bob Haves 1966 14 — Frank Clarke 1962 Most Touchdowns Best Avg. (Min. 14 receptions).. 26.1 — Bob Hayes (34 receptions)... 1970 SCORING Most Points Most Touchdowns Most PATs Most Field Goals 21 — Toni Fritsch 1972 Most PAT Attempts..... Most FG Attempts..... Toni Fritsch 1972 **DEFENSE** Most Unassisted Tackles 97 -- Lee Roy Jordan ...... 1968 Most Assisted Tackles..... 101 --- Jerry Tubbs ...... 1960 Most Tackles, Combined..... 163 - Lee Roy Jordan 1973 Most Intercepted Passes..... 10 — Mel Renfro 1969 Most Yds. Ret. Int. Passes 211 — Cornell Green (seven int.) 1963 Most Kickoff Returns Most Yds. on Kickoff Returns 1,017 — Mel Renfro 1964

Most Punt Returns
Most Yards Punt Returns

# **Individual Single-Game Records**

		MOST YARDS GAINED RUSHING	
Cowboys	153	Calvin Hill vs. San Francisco	Nov. 10, 1974
Орр.	232	Jimmy Brown, Cleveland	Sept. 22, 1963
		MOST CARRIES	
Cowboys	32	Calvin Hill vs. San Francisco	Nov. 10, 1974
Opp.	27	Dick James, Washington	Dec. 17, 1961
		LONGEST RUN FROM SCRIMMAGE	
Cowboys	73	Amos Bullocks vs. Chicago	Nov. 18, 1962
Opp.	75	Ed Sutton, N. Y. Giants	Dec. 4, 1960
		MOST PASSES ATTEMPTED	
Cowboys	48	Don Meredith vs. San Francisco	Nov. 10. 1963
Орр.	46	Bill Wade, Chicago	Nov 18 1062
		Sonny Jurgensen, Washington	Nov 13 1044
		Tarkenton, (43) Wood (3), Giants	Dec. 15, 1968
		MOST PASSES COMPLETED	
Cowboys	30	Don Meredith vs. N. Y. Giants	Sept. 18, 1966
Орр.	28	Bill Wade, Chicago	Nov. 18, 1962
		Kent Nix, Pittsburgh	Oct. 22, 1967
		MOST YARDS GAINED PASSING	
Cowboys	460 466	Don Meredith vs. San Francisco	Nov. 10, 1963
Орр.	700	Bill Wade, Chicago	Nov. 18, 1962
•	_	MOST TOUCHDOWN PASSES	
Cowboys	5	Eddie LeBaron vs. Pittsburgh	Oct. 21, 1962
		Don Meredith vs. N. Y. Giants	Sept. 18, 1966
		Don Meredith vs. Philadelphia	Oct. 9, 1966
		Don Meredith vs. Philadelphia	Sept. 29, 1968
		Craig Morton vs. Philadelphia	Oct. 19, 1969
Орр.	6	Craig Morton vs. Houston Y. A. Tittle, N. Y. Giants	Dec. 20, 1970
Орр.	Ū	LONGEST COMPLETION	Dec. 16, 1962
C . I			
Cowboys	95	Don Meredith to Bob Hayes vs. Washington	M. 18 45.
Opp.	94	Norm Snead to Rich Houston,	140v. 13, 1966
- 64.	• •	N. Y. Giants	Sept. 24, 1972
		MOST PASSES HAD INTERCEPTED	
Cowboys	5	Eddie LeBaron vs. Philadelphia	Sont 30 1040
Gow Boys	•	Eddie LeBaron vs. St. Louis	Nov. 5 1961
Орр.	6	Pete Liske, Philadelphia	
		MOST PASS RECEPTIONS	
Cowboys	13	Lance Rentzel vs. Washington	Nov 10 1047
Opp.	12	J. R. Wilburn, Pittsburgh	Oct. 22 1947
•			

	M	OST YARDS LOST ATTEMPTING TO PA	
Cowboys	63	Roger Staubach vs. St. Louis	Sept. 21, 1969
Орр.	75	Dan Pastorini, Houston	Nov. 24, 1974
		MOST YARDS ON PASS RECEPTIONS	
Cowboys	246	Bob Hayes vs. Washington	Nov. 13, 1966
Орр.	238	Harold Jackson, Los Angeles	Oct. 14, 1973
	МО	ST TOUCHDOWNS ON PASS RECEPTION	
Cowboys	4	Bob Hayes vs. Houston	Dec. 20, 1970
Орр.	4	Harold Jackson, Los Angeles	Oct. 14, 1973
		MOST POINTS SCORED	
Cowboys	24	Dan Reeves vs. Atlanta	Nov. 5, 1967
		Bob Hayes vs. Houston	
		Calvin Hill vs. Buffalo Duane Thomas vs. St. Louis	
Opp.	24	Dick James, Washington	
OPP.		Harold Jackson, Los Angeles	
		MOST TOUCHDOWNS	
Cowboys	4	Dan Reeves vs. Atlanta	Nov. 5, 1967
Compays	•	Bob Hayes vs. Houston	
		Calvin Hill vs. Buffalo	Sept. 19, 1971
_		Duane Thomas vs. St. Louis	Dec. 18, 1971
Орр.	4	Dick James, Washington	Dec. 17, 1961
		Harold Jackson, Los Angeles	Oct. 14, 1973
		MOST EXTRA POINTS CONVERTED	
Cowboys	8	Mike Clark vs. Detroit	Sept. 15, 1968
Орр.	7	Danny Villanueva vs. Philadelphia Gerry Perry, St. Louis	Oct. 9, 1966
Орр.	,	•	Dec. 7, 1702
<b>.</b>		MOST EXTRA POINTS ATTEMPTED	
Cowboys	8	Mike Clark vs. Detroit	Sept. 15, 1968
Opp.	7	Sam Baker, Cleveland	
Opp.	•	Gerry Perry, St. Louis	Dec. 9, 1962
		, ,	
Cowboys	4	MOST FIELD GOALS MADE Danny Villanueva vs. Cleveland	N 04 1044
Cowboys	4	Toni Fritsch vs. St. Louis	Nov. 24, 1900
Opp.	4	Ed Khayat, Washington	
		Tommy Davis, San Francisco	Nov. 20, 1960
		Sam Baker, Philadelphia	Dec. 5, 1965
		Fred Cox, Minnesota	
		Jim Bakken, St. Louis	Dec. 18, 1971
	_	MOST FIELD GOALS ATTEMPTED	
Cowboys	7	Mike Clark vs. Chicago	Nov. 24, 1968
Орр.	7	Sam Baker, Philadelphia	Dec. 4, 1965
		LONGEST FIELD GOAL	
Cowboys	54	Toni Fritsch vs. New York Giants	Sept. 24, 1972
Орр.	54	Pete Gogolak, New York Giants	Nov. 8, 1970

#### **COWBOYS DEFENSE**

Most unassisted tackles	. 14 - Lee Roy Jordan vs. Phil. Oct. 28, 1973	3
Most assisted tackles	15 - Jerry Tubbs vs. Chicago Nov. 27, 1960	
Most tackles, combined	21 - Lee Roy Jordan vs. Phil. Oct. 28, 1973	
Most interceptions	3 — Herb Adderley vs. Phil. Sept. 26, 1971	
	Lee Roy Jordan vs. Cinn. Nov. 4, 1973	
Most yds. gn. ret. int.	121 — Mike Gaechter vs.	
	Washington (two)	š
Longest ret. of int. pass	100 — Mike Gaechter vs. Phil. Oct. 14, 1962	
Most kickoff returns	. 8 — Mel Renfro vs. Green Bay Nov. 29, 1964	
Most yds. KO rets.	168 — Mel Renfro vs.	
	Washington (4 returns) Nov. 22, 1964	1
Longest KO ret.	101 — Amos Marsh vs. Phil. Oct. 14 1962	
	lke Thomas vs. N. Y. Jets Dec. 4, 1971	1
Most punt returns	5 — Mel Renfro vs. Washington Nov. 13, 1966	5
	Dennis Morgan vs. Wash. Nov. 28, 1974	
Longest punt return	98 — Dennis Morgan vs. St. L. Oct. 13, 1974	ļ
Most yds. punt returns	*141 — Bob Hayes vs.	
	Cleveland (3 returns) Dec. 24, 1967	,
	122 — Bob Hayes vs.	
	Pittsburgh (3 returns) Dec. 8, 1968	ł

### \*Playoff Game.

## COWBOYS ATTENDANCE RECORDS TOTAL ATTENDANCE

IOIAL AITENDANCE							
		Percent		Pre-Season	Post-Season	Grand	
Year	Games (No.)	Avg. Change	Games (No.)	Games (No.)	Games		
1960-	128,500( 6)	21,417 —	214,820( 6)			Total	
1961-		24.571 +33.9%				463,604	
1962-		21,778 -11.4%		97,584( 5)		521.027	
				178,683 ( 5)	<del>,</del>	609.936	
1963—	188,727( 7)	26,961 +23.8%		214,290( 5)		683,079	
1964—	268,661(7)	38,380 +42.3%	356,339( 7)	207,751 ( 5)			
1965	388.9121 7)					832,751	
1966-				199,395( 5)		1,020,266	
		67,625 +21.7%		238,186( 5)	75,504	1,195,952	
1967—		65,782 2.7%		278,511( 5		1,263,477	
1968—	470.110( 7)	67.158 + 2.1%	401,626( 7)				
	443,352 (7)	63,336 - 5.7%				1,277,103	
				384,095( 6)	100,472	1,362,396	
			398,377(7)	347,327 ( 6)	212.847	1.370,082	
	466,220( 7)	66,603 +13.3%	416,043(7)	375,250 6		1.454.229	
1972	446,990 (7)	63,856 - 4.1%	391,852( 7)				
	433,030( 7)	61,861 - 3.1%		474,273 (7)		1,427,458	
				355,994( 6)	128.815	1.341.016	
	373,435( 7)	53,348 13.8%	378,233(7)	284,620( 6)		1,036,288	
iotal 5	,277,763 (104)	50,748	5,403,378(104)				
			5,.55,570(104)	4,057,152( 84)	1,120,371	15,858,664	

#### \*LARGEST CROWDS

80,259 — Dallas 26, Cleveland 14; Nov. 24, 1966. 76,965 — Dallas 31, St. Louis 17; Dec. 4, 1966.
84,850 — Cleveland 42, Dallas 10; Nov. 2, 1969. 84,728 — Dallas 17, New Orleans 3; Nov. 3, 1968. SMALLEST CROWDS

Home †10,000 — San Francisco 26, Dallas 14; Nov. 20, 1960. 12,692 — Chicago 34, Dallas 33; Nov. 18, 1962.

<sup>12,695 —</sup> Dallas 28, St. Louis 24; Dec. 15, 1963.
14,102 — St. Louis 52, Dallas 20; Dec. 9, 1962.
\*Cowboys-Rams played before 87,381 in pre-season, Aug. 8, 1969 in Los Angeles. †Estimated; no turnstiles in Cotton Bowl in 1960 and 1961.

# **Cowboys Longest Plays**

### LONG RUNS FROM SCRIMMAGE

73-Amos Bullocks vs. Chicago, Nov. 18, 1962 (TD). 71-Amos Marsh vs. New York, Oct. 15, 1961. 70-Amos Marsh vs. Washington, Nov. 4, 1962. 68-Les Shy vs. Philadelphia, Oct. 9, 1966. 67-Dan Reeves vs. Washington, Dec. 11, 1966 (TD). 64-Jim Stiger vs. Washington, Nov. 22, 1964. 59-Don Perkins vs. Pittsburgh, Sept. 27, 1964. 56-Frank Clarke vs. New Orleans, Nov. 12, 1967. 56-Duane Thomas vs. New England, Oct. 24, 1971 (TD). 55-Calvin Hill vs. New Orleans, Nov. 9, 1969. LONG FORWARD PASSES 95-Don Meredith to Bob Hayes vs. Washington, Nov. 13, 1966 (TD). 89—Craig Morton to Bob Hayes vs. Kansas City, Oct. 25, 1970 (TD). \*86-Don Meredith to Bob Hayes vs. Cleveland, Dec. 24, 1967 (TD). 86—Craig Morton to Lance Rentzel vs. Philadelphia, Nov. 1, 1970 (TD). 85-Eddie LeBaron to Amos Marsh vs. Los Angeles, Sept. 30, 1962 (TD). 85—Roger Staubach to Bob Hayes vs. N. Y. Giants, Dec. 12, 1971 (TD). 84-Don Meredith to Pete Gent vs. Pittsburgh, Oct. 30, 1966 (TD). LONG PUNTS 84-Ron Widby vs. New Orleans, Nov. 3, 1968. 75-Billy Lothridge vs. New York, Oct. 11, 1964. 75-Sam Baker vs. Los Angeles, Sept. 30, 1962. 71-Billy Lothridge vs. St. Louis, Sept. 12, 1964. 71-Sam Baker vs. New York, Dec. 16, 1962. LONG PUNT RETURNS 98-Dennis Morgan vs. St. Louis, Oct. 13, 1974 (TD). 90-Bob Hayes vs. Pittsburgh, Dec. 8, 1968 (TD). 69-Bob Hayes vs. St. Louis, Nov. 23, 1967 (TD). 69-Mel Renfro vs. Green Bay, Nov. 29, 1964 (TD). \*68-Bob Hayes vs. Cleveland, Dec. 24, 1967. 63-Bob Hayes vs. New York, Dec. 15, 1968 (TD). \*63—Golden Richards vs. Minnesota, Dec. 30, 1973 (TD). 51-Mel Renfro vs. Cleveland, Oct. 4, 1964. 50-Bob Hayes vs. Washington, Nov. 16, 1969. LONG KICKOFF RETURNS 101-Amos Marsh vs. Philadelphia, Oct. 14, 1962 (TD). 101-Ike Thomas vs. New York Jets, Dec. 4, 1971 (TD). 100-Mark Washington vs. Washington, Nov. 22, 1970 (TD). 100-Mel Renfro vs. San Francisco, Nov. 7, 1965 (TD). 89—Ike Thomas vs. Los Angeles, Nov. 25, 1971 (TD). 87-Mel Renfro vs. Pittsburgh, Oct. 30, 1966 (TD). LONG INTERCEPTION RETURNS 100-Mike Gaechter vs. Philadelphia, Oct. 14, 1962 (TD). 90-Mel Renfro vs. St. Louis, Oct. 4, 1965 (TD). 86-Mike Gaechter vs. Washington, Nov. 3, 1963. LONG FUMBLE RETURNS 97-Chuck Howley vs. Atlanta, Oct. 2, 1966 (TD). 84—Don Bishop vs. St. Louis, Oct. 28, 1962 (TD). 63-Jim Ridlon vs. Philadelphia, Dec. 6, 1964 (TD). LONG RETURNS OF FIELD-GOAL ATTEMPTS 94-Jerry Norton vs. St. Louis, Dec. 9, 1962 (TD). 60-Mike Gaechter vs. Washington, Nov. 28, 1965 (TD). 60-Obert Logan vs. New York, Dec. 19, 1965 (TD).

\*Playoff Game.

# **Cowboys Big Days**

RUSHING

```
(includes all 100-yard days)
 153—Calvin Hill vs. San Francisco, Nov. 10, 1974 (32 carries).
 150—Calvin Hill vs. Washington, Nov. 16, 1969 (27 carries).
*143—Duane Thomas vs. San Francisco, Jan. 3, 1971 (27 carries).
 140-Calvin Hill vs. Philadelphia, Oct. 20, 1974 (26 carries).
 138-Calvin Hill vs. New Orleans, Sept. 28, 1969 (23 carries).
 137-Don Perkins vs. St. Louis, Oct. 28, 1962 (24 carries).
 137-Don Perkins vs. N. Y. Giants, Oct. 11, 1964 (17 carries).
*135—Duane Thomas vs. Detroit, Dec. 26, 1970 (30 carries).
 134-Duane Thomas vs. Kansas City, Oct. 25, 1970 (20 carries).
 133-Don Perkins vs. Green Bay, Oct. 24, 1965 (22 carries).
 130-Calvin Hill vs. Chicago, Sept. 16, 1973 (31 carries).
*125—Calvin Hill vs. San Francisco, Dec. 23, 1972 (18 carries).
 124-Robert Newhouse vs. St. Louis, Dec. 16, 1973 (19 carries).
 123-Don Perkins vs. Cleveland, Dec. 3, 1961 (20 carries).
 123—Duane Thomas vs. Washington, Dec. 6, 1970 (19 carries).
 123-Calvin Hill vs. N. Y. Giants, Oct. 21, 1973 (23 carries).
 121-Walt Garrison vs. Washington, Dec. 9, 1972 (10 carries).
 120-Calvin Hill vs. St. Louis, Dec. 3, 1972 (26 carries).
 117-Amos Marsh vs. Cleveland, Dec. 2, 1962 (17 carries).
 117—Calvin Hill vs. Philadelphia, Sept. 20, 1970 (25 carries).
 117-Calvin Hill vs. Atlanta, Oct. 11, 1970 (29 carries).
 115—Duane Thomas vs. Houston, Dec. 20, 1970 (17 carries).
114—Dan Reeves vs. Cleveland, Sept. 17, 1967 (18 carries).
 112—Duane Thomas vs. N. Y. Jets, Dec. 4, 1971 (14 carries).
 111-Don Perkins vs. Cleveland, Nov. 24, 1966 (23 carries).
 111-Don Perkins vs. Atlanta, Nov. 5, 1967 (21 carries).
 111—Calvin Hill vs. Washington, Dec. 9, 1972 (24 carries).
 110-Calvin Hill vs. Washington, Dec. 9, 1973 (27 carries).
 109-Amos Marsh vs. Washington, Nov. 4, 1962 (10 carries).
 109-Don Perkins vs. Washington, Sept. 29, 1963 (25 carries).
 109-Calvin Hill vs. New Orleans, Nov. 9, 1969 (13 carries).
 108-Don Perkins vs. Minnesota, Sept. 24, 1961 (17 carries).
 108-Don Perkins vs. Pittsburgh, Oct. 21, 1962 (20 carries).
 108-Dan Reeves vs. Washington, Dec. 11, 1966 (10 carries).
*108—Don Perkins vs. Green Bay, Jan. 1, 1967 (17 carries).
 108-Calvin Hill vs. Pittsburgh, Oct. 8, 1972 (23 carries).
 104—Duane Thomas vs. Washington, Nov. 17, 1968 (13 carries).
 103-Don Perkins vs. Washington, Nov. 17, 1968 (13 carries).
 103-Calvin Hill vs. Washington, Oct. 8, 1973 (21 carries).
 102-Walt Garrison vs. N. Y. Giants, Oct. 27, 1969 (16 carries).
 101-Duane Thomas vs. St. Louis, Nov. 7, 1971 (26 carries).
 100-Calvin Hill vs. Philadelphia, Nov. 19, 1972 (15 carries).
 100—Calvin Hill vs. Philadelphia, Oct. 28, 1973 (25 carries).
                                 PASSING
 460-Don Meredith vs. San Francisco, Nov. 10, 1963 (30 of 48).
 406—Don Meredith vs. Washington, Nov. 13, 1966 (21 of 29).
 394-Don Meredith vs. Philadelphia, Nov. 6, 1966 (14 of 24).
 358—Don Meredith vs. N. Y. Giants, Sept. 18, 1966 (14 of 24).
 349—Craig Morton vs. Houston, Dec. 20, 1970 (13 of 17).
 345—Eddie LeBaron vs. Pittsburgh, Sept. 24, 1960 (15 of 28).
 326—Don Meredith vs. St. Louis, Dec. 11, 1965 (16 of 30).
 306-Don Meredith vs. Philadelphia, Oct. 13, 1968 (21 of 38).
 302—Don Meredith vs. Philadelphia, Nov. 17, 1963 (25 of 33).
                              *Playoff Game.
```

# Cowboys Big Days (Cont.)

246-Bob Haves vs. Washington, Nov. 13, 1966 (9 catches).

241-Frank Clarke vs. Washington, Sept. 16, 1962 (10 catches).

223—Lance Rentzel vs. Washington, Nov. 19, 1967 (13 catches). 195—Bob Hayes vs. N. Y. Giants, Sept. 18, 1966 (6 catches).

190-Frank Clarke vs. San Francisco, Nov. 10, 1963 (8 catches).

187-Bob Hayes vs. Houston, Dec. 20, 1970 (6 catches).

177-Bob Hayes vs. Philadelphia, Oct. 10, 1965 (8 catches).

170-Bob Haves vs. Pittsburgh, Oct. 22, 1967 (7 catches).

168-Frank Clarke vs. N. Y. Giants, Oct. 20, 1963 (4 catches).

161-Drew Pearson vs. Philadelphia, Sept. 23, 1974 (10 catches).

# The Last Time . .

#### **Punt Returned for TD**

BY COWBOYS—Dennis Morgan, 98 yards, vs. St. Louis, Oct. 13, 1974; (Tied NFL record).

BY OPPONENT-Ken Houston, Washington, 58 yards, Nov. 17, 1974.

#### Kickoff Returned for TD

BY COWBOYS-The Thomas, 101 yards, vs. N. Y. Jets, Dec. 4, 1971.

BY OPPONENT—"Vic Washington, San Francisco, 97 yards, Dec. 23, 1972 (Regular season—Tim Brown, Philadelphia, 90 yards, Nov. 6, 1966. Brown returned earlier kickoff in same game 93 yards for TD).

#### Intercepted Pass Returned for TD

BY COWBOYS-Lee Roy Jordan, 31 yards, vs. Cincinnati, Nov. 4, 1973.

BY OPPONENT- Bobby Bryant, Minnesota, 63 yards, Dec. 30, 1973 (Regular season-Brig Owens, Washington, 26 yards, Oct. 8, 1973).

#### **Fumble Returned for TD**

BY COWBOYS-Drew Pearson, 1 yard, vs. Oakland, Dec. 14, 1974.

BY OPPONENT—Roy Hilton, N. Y. Giants, 71 yards, Oct. 27, 1974.

#### **Punt Blocked**

BY COWBOYS-Mark Washington vs. Washington, Nov. 17,

BY OPPONENT—Rusty Tillman, Washington, Dec. 9, 1973.

#### Shutout Scored

BY COWBOYS—Dallas 10. Houston 0. Nov. 24, 1974. BY OPPONENT—St. Louis 38, Dallas 0, Nov. 16, 1970.

#### PAT Unsuccessful

BY COWBOYS-Mac Percival vs. N. Y. Giants, Sept. 29,

BY OPPONENT-Jim Bakken, St. Louis, Dec. 13, 1972.

\*Tied club record.

\*\*Playoff Game.



MORGAN



**JORDAN** 



PEARSON

# Cowboys Honors

#### COLLEGE ALL-STAR GAME

(Includes only rookies who later played for Cowboys)

- 1960—Fred Doelling, DB, Pennsylvania; Don Meredith, QB, Southern Methodist; Jim Mooty, RB, Arkansas; Don Perkins, RB, New Mexico.
- 1961—Glynn Gregory, HB, Southern Methodist; Bob Lilly, DT, Texas Christian.

1962-None.

1963-Sonny Gibbs, QB, Texas Christian; Lee Roy Jordan, LB, Alabama.

1964-Mel Renfro, DB, Oregon; Perry Lee Dunn, RB, Mississippi.

1965—Bob Hayes, WR, Florida A&M; Craig Morton, QB, California; Ralph Neely, T, Oklahoma; Roger Staubach, QB, Navy; Malcolm Walker, C, Rice; Russell Wayt, LB, Rice.

1966-Walt Garrison, RB, Oklahoma State; John Niland, G, Iowa.

1967-Phil Clark, DB, Northwestern.

1968-Dennis Homan, WR, Alabama; D. D. Lewis, LB, Mississippi State.

1969-Calvin Hill, RB, Yale.

1970-Bob Asher, T, Vanderbilt; Duane Thomas, RB, West Texas State; Charlie Waters, DB, Clemson.

1971—Ike Thomas, DB, Bishop; Bill Gregory, DT, Wisconsin.

1972-John Babinecz, LB, Villanova; Mike Keller, LB, Michigan; Robert Newhouse, RB, Houston.

1973-None.

- 1974—Ed Jones, DE, Tennessee State (Game Cancelled).
- 1975-Randy White, LB, Maryland; Burton Lawless, G, Florida; Kyle Davis, C, Oklahoma. PRO BOWL

- | 1961—Jim Doran, WR (1st appearance).
  | 1962—Dick Bielski, TE [1]; Don Perkins, RB [1].
  | 1963—Don Bishop, CB [1]; Eddie LeBaron, QB [1]; Bob Lilly, DE [1]; Don Perkins, RB [2]; Jerry Tubbs, LB [1].
  | 1964—Sam Baker, K [1]; Lee Folkins, TE [1]; Don Perkins, RB [3].
  | 1965—Bob Lilly, DT [2]; Mel Renfro, S [1].
  | 1966—Cornell Green, CB [1]; Mel Renfro, S [2]; Chuck Howley, LB [1]; George Andrie, DE [1]; Bob Lilly, DT [3]; Bob Hayes, WR [1].
  | 1967—George Andrie, DE [2]; Cornell Green, CB [2]; Bob Hayes, WR [2]; Chuck Howley, LB [2]; Bob Lilly, DT [4]; Dave Manders, C [1]; Don Meredith, QB [1]; Don Perkins, RB [4]; Mel Renfro, S [3].
  | 1968—George Andrie, DE [3]; Cornell Green, CB [3]; Bob Hayes, WR [3]; Chuck Howley, LB [3]; Lee Roy Jordan, LB [1]; Bob Lilly, DT [5]; Ralph Neely, T [1]; Don Perkins, RB [5]; Mel Renfro, S [4].
  | 1969—George Andrie, DE [4]; Chuck Howley, LB [4]; Lee Roy Jordan, LB [2]; Bob Lilly, DT [6]; Don Meredith, QB [2]; John Niland, G [1]; Don Perkins, RB [6]; Mel Renfro, S [5].

- Mei Renfro, S [5].

  1970—George Andrie, DE (5); Calvin Hill, RB (1); Chuck Howley, LB (5); Lee Roy Jordan, LB (3); Bob Lilly, DT (7); Ralph Neely, T (2); John Niland, G (2; Mel Renfro, S (6).

  1971—Bob Lilly, DT (8); John Niland, G (3); Mel Renfro, CB (7).

  1972—Bob Lilly, DT (9); John Niland, G (4); Mel Renfro, CB (8); Cornell Green, S (4); Rayfield Wright, T (1); Roger Staubach, QB (1); Ron Widby, P (1); Chuck Howley, LB (6); Duane Thomas (1, injured).

  1973—Bob Lilly, DT (10, injured); Mel Renfro, CB (9); Cornell Green, S (5); John Niland, G (5); Calvin Hill, RB (2); Rayfield Wright, T, (2); Walt Garrison (1).

  1974—Mel Renfro, CB (10); John Niland, G (6); Rayfield Wright, T (3); Bob Lilly, DT (11, injured); Lee Roy Jordan, LB (4, injured); Calvin Hill, RB (3, injured).

  1975—Lee Roy Jordan, LB (5); Rayfield Wright, T (4); Calvin Hill, RB (4); Cliff Harris, S (1); Blaine Nye, G (1); Drew Pearson, WR (1).

- ALL-PRO

- 1962—Don Perkins, RB (1), (AP, NEA); Jerry Tubbs, LB (1), (Sporting News).
  1963—Chuck Howley, LB (1), (Sporting News).
  1964—Frank Clarke, TE-WR 1), (AP); Bob Lilly, DT (1), (AP, UPI, NEA); Jim Ridlon,
- 1964—Frank Clarke, IC-VK I., IAI., Sob Ed.,
  DB (1). (Sporting News).
  1965—Bob Lilly, DT (2). (AP, UPI, NEA, Sporting News); Mel Renfro, S (1). (NEA, Sporting News); Bob Hayes, WR (1). (Sporting News).
  1966—Bob Hayes, WR (2). (AP, UPI, NEA, Sporting News); Bob Lilly, DT (3). (AP, UPI, NEA, Sporting News); Chuck Howley, LB (2). (AP, UPI, NEA); Cornell

Green, CB (1), (AP. NEA, Sporting News); Dan Reeves, RB (1), (Sporting News); Ralph Neely, T (1), (Sporting News); Lee Roy Jordan, LB (1), (Sporting

News). 1967—George Andrie, DE (1), (Sporting News); Cornell Green, CB (2), (NEA, UPI, AP, Sporting News); Bob Hayes, WR (3), (Sporting News); Chuck Howley, LB (3), (AP, Sporting News); Bob Lilly, DT (4), (NEA, UPI, AP, Sporting News); Ralph Neely, T (2), (UPI, AP, Sporting News); Mel Renfro, S (2), (Sporting News).

1968—Cornell Green, CB (3), (NEA); Bob Hayes, WR (4), (AP); Chuck Howley, LB (4), (AP, NEA); Bob Lilly, DT (5), (AP, UPI, NEA); Ralph Neely, T (3), (AP, UPI, NEA);

UPI, NEA).

1969—Cornell Green, CB 4, (UPI); Calvin Hill, RB (1), (AP, UPI); Chuck Howley, LB (5), (AP, UPI), NEA); Bob Lilly, DT (6), (AP, NEA); Ralph Neely, T (4), (AP, UPI, NEA); John Niland, G (1), (AP); Mel Renfro, S (3), (NEA).

1970—Chuck Howley, LB (6), (PFWA, AP).

1971—Bob Lilly, DT (7), (AP, PFWA, NEA); Mel Renfro, CB (4), (NEA); John Niland, G (2), (AP, PFWA); Rayfield Wright, T (2), (PFWA, AP, UPI, NEA); John Niland, G (3), (AP); Blaine Nye, G (1), (NEA).

1973—Mel Renfro, CB (5), (NEA, PFWA); Rayfield Wright, T (3), (AP, PFWA); Lee Roy Jordan, LB (2), (NEA, PFWA); Calvin Hill, RB (2), (PFWA).

# 1974 All-NFL Team

(Selected by Associated Press, Newspaper Enterprise Association, and Professional Football Writers Association)

### **OFFENSE**

Cliff Branch, Oakland (AP, NEA, PFWA)	Wide Receiver
DREW PEARSON, DALLAS (AP, PFWA)	WIDE RECEIVER
Mel Gray, St. Louis (NEA)	Wide Receiver
Riley Odoms, Denver (AP, NEA, PFWA)	Tight End
Ron Yary, Minnesota (AP, NEA, PFWA)	Tackie
Art Shell, Oakland (AP, NEA, PFWA)	Tackle
Larry Little, Miami (AP, PFWA)	Guard
Gene Upshaw, Oakland (AP)	
Ed White, Minnesota (NEA)	
Gale Gillingham, Green Bay (NEA)	Guard
Tom Mack, Los Ángeles (PFWA)	
Jim Langer, Miami (AP, NEA, PFWA)	
Ken Stabler, Oakland (AP, NEA, PFWA)	
O. J. Simpson, Buffalo (AP. NEA, PFWA)	
Otis Armstrong, Denver (AP, PFWA)	
Lawrence McCutcheon, Los Angeles (NEA)	

#### DEFENSE

PEFENJE	
L. C. Greenwood, Pittsburgh (AP, PFWA)  Jack Youngblood, Los Angeles (AP, PFWA)	End
Claude Humphrey, Atlanta (NEA) Fred Dryer, Los Angeles (NEA)	End
Joe Greene, Pittsburgh (AP, NEA, PFWA)	Tackle
Alan Page, Minnesota (AP, NEA, PFWA) Jack Ham, Pittsburgh (AP, NEA, PFWA) Outsingted Hendricks, Green Bay (AP, NEA, PFWA) Outsingted	de Linebacker
Bill Bergey, Philadelphia (AP, PFWA) Midd	le Linebacker
Willie Lanier, Kansas City (NEA) Midd Robert James, Buffalo (AP, NEA, PFWA)	. Cornerback
Emmitt Thomas, Kansas City (AP, PFWA) Roger Wehrli, St. Louis (NEA)	. Cornerback
Tony Greene, Buffalo (AP, NEA, PFWA)  Dick Anderson, Miami (NEA)	Safety
Jake Scott, Miami (AP) Ken Houston, Washington (PFWA)	Safety
Chester Marcol, Green Bay (AP, PFWA) Jan Stenerud, Kansas City (NEA)	Placekicker
Ray Guy, Oakland (NEA, PFWA)	

# **Cowboys All-Time Results**

All-Time Regular Season Record: 116-86-6
Playoff Record: 10-10
°—Designates Home Games

1960 (0-11-1)  Tom Landry, Head Coach L *28 Pittsburgh (30,000)	1963 (4-10)  Tom Landry, Head Coach  L * 7 St. Louis (36,432) 34  L *24 Cleveland (28,710) 41  L 17 Washington (40,101) 21  L 21 Philadelphia (60,671) 24  W *17 Detroit (27,264) 14  L 21 New York (62,889) 37  L 21 Pittsburgh (19,047) 27  W *35 Washington (18,838) 20  L 24 San Francisco (29,563) 31  W *27 Philadelphia (23,694) 20  L 17 Cleveland (55,096) 27  L *27 New York (29,653) 34  L *19 Pittsburgh (124,136) 24  W 28 St. Leit (10,007) 24
1941 (4.9.1)	W 28 St. Louis (12,695)
1961 (4-9-1) Tom Landry, Head Coach W *27 Pittsburgh (23,500) 24	1964 (5-8-1) Tom Landry, Head Coach
W *21 Minnesofa (20,500) 7 L 7 Cleveland (43,638) 25 W 28 Minnesofa (33,070) 0 L *10 New York (41,500) 31 L *7 Philadelphia (25,000) 43 W 17 New York (60,254) 16 L *17 St. Louis (20,500) 31 L 7 Pittsburgh (17,519) 37 T *28 Washington (17,500) 28 L 13 Philadelphia (60,127) 35 L *17 Cleveland (23,500) 38 L 13 St. Louis (15,384) 31 L 24 Washington (21,451) 34 236	L * 6 St. Louis (36,605)   16 W *24 Washington (25,158)   18 L 17 Pittsburgh (35,594)   23 L 6 Cleveland (72,062)   27 T *13 New York (33,324)   13 L *16 Cleveland (37,456)   20 W 31 St. Louis (28,253)   13 W 24 Chicago (47,527)   10 W 31 New York (63,031)   21 L *14 Philadelphia (55,972)   17 L 16 Washington (49,219)   28 L *21 Green Bay (44,975)   45 L 14 Philadelphia (60,671)   24 W *17 Pittsburgh (35,271)   14
	1965 (7-7)
1962 (5-8-1)  Tom Landry, Head Coach  7 *35 Washington (15,730)	Tom Landry, Head Coach  W *31 New York [59,366]  W *27 Washington (61,577) 7  L 13 St. Louis [32,034] 20  L *24 Philadelphia [56,249] 35  L 17 Cleveland [80,451] 23  L 3 Green Bay [48,311] 13  L 13 Pittsburgh (37,804) 22  W *39 San Francisco [39,677) 31  W *24 Pittsburgh (57,293) 17  L *17 Cleveland (76,251) 24  L 31 Washington [50,205] 34  W 21 Philadelphia [54,714) 19  W *27 St. Louis [38,499) 13  W *38 New York (62,871) 20  325  PLAYOFF BOWL GAME (Miami)
398 402	L 3 Baltimore (65,569)35

1966 (10-3-1)	1969 (11-2-1)
Tom Landry, Head Coach	Tyby (11-2-1)  Tom Landry, Head Coach W *24 St. Louis (62,134) 3 W 21 New Orleans (79,567) 17 W 38 Philadelphia (60,658) 7 W 24 Atlanta (54,833) 17 W *49 Philadelphia (71,509) 14 W *25 New York (58,964) 3 L 10 Cleveland (84,850) 42 W *33 New Orleans (68,282) 17 W 41 Washington (50,474) 28 L 23 Los Angeles (79,105) 24 T *24 San Francisco (62,348) 24 W 10 Pittsburgh (24,990) 7 W *27 Baltimore (63,191) 10 W *20 Washington (65,924) 10
W *52 New York (60,010) 7	W *24 St. Louis (62,134)
W 47 Atlanta (54,110)	W 38 Philadelphia (60.658)
W *56 Philadelphia (69,372) 7	W 24 Atlanta (54,833)17
T 10 St. Louis (50,673)	W *49 Philadelphia (71,509)14
L 21 Cleveland (84,721) 30	W '25 New York (58,764)
1 23 Philadelphia (60 658) 24	W *33 New Orleans (68,282)
W 31 Washington (50,927)30	W 41 Washington (50,474)28
W 20 Pittsburgh (42,185) 7	L 23 Los Angeles (79,105) 24
W *26 Cleveland (80,259)	W In Ditteburgh 124 990)
I. *31 Washington (64.198) 34	W *27 Baltimore (63,191)
W 17 New York (62,735) 7	W *27 Baltimore (63,191)
Tom Landry, Head Coach  W *52 New York (60,010)	369 223
1966 CHAMPIONSHIP GAME (Dallas)	1969 EASTERN CHAMPIONSHIP GAME (Dallas)
L 27 Green Bay (75,504) 34	L 14 Cleveland (69,321) 38
	PLAYOFF BOWL GAME (Miami)
1967 (9-5)	L 0 Los Angeles (31,151)31
Tom Landry, Head Coach	1970 (10-4)
W 21 Cleveland (81,037) 14	W 17 Philadelphia (50 720)
I *13 Los Angeles (75.229) 35	W *28 N.Y. Giants (57,239) 10
W 17 Washington (50,566) 14	L 7 St. Louis (50,780)20
W *14 New Orleans (64,128) 10	W *13 Atlanta (53,611)
W 24 Philadelphia (40 740) 21	W 27 Kansas City (51 159) 14
W *37 Atlanta (54,751) 7	W *21 Philadelphia (55,736)
W 27 New Orleans (83,437) 10	L 20 N.Y. Giants (62,928)23
L *20 Washington (75,538) . 27	W 45 Washington (50.415) 38
1 17 Baltimore (60.238) 23	W *16 Green Bay (67.182)
W *38 Philadelphia (55,834) 17	W *34 Washington (57,936) 0
Tom Landry, Head Coach  W 21 Cleveland (81,039) 14  W *38 New York (66,209) 24  L *13 Los Angeles (75,229) 35  W 17 Washington [50,566) 14  W *14 New Orleans [64,128) 10  W 24 Pittsburgh (39,641) 21  L 14 Philadelphia (60,740) 21  W *37 Atlanta (54,751) 7  W 27 New Orleans [83,437) 10  L *20 Washington (75,538) 27  W *46 St. Louis (68,787) 21  L 17 Baltimore (60,238) 23  W *38 Philadelphia (55,834) 17  L 16 San Francisco (27,182) 24  342	W 6 Cleveland (75,458)
1967 EASTERN CHAMPIONSHIP	1970 (10.4)  Tom Landry, Head Coach  V 17 Philadelphia (59,728) 7  W *28 N.Y. Giants (57,239) 10  L 7 St. Louis (50,780) 20  W *13 Atlanta (53,611) 0  L 13 Minnesota (47,900) 54  W 27 Kansas City (51,158) 16  W *21 Philadelphia (55,736) 17  L 20 N.Y. Giants (62,928) 23  L *0 St. Louis (69,323) 38  W 45 Washington (50,415) 21  W *16 Green Bay (67,182) 3  W *34 Washington (57,936) 0  W 6 Cleveland (75,458) 2  W *52 Houston (50,504) 10  279 221  1970 DIVISIONAL PLAYOFF (Dallas)
GAME (Dallas)	1970 DIVISIONAL PLAYOFF (Dallas) W 5 Detroit (73,167)
W 52 Cleveland (70,786) 14	W 5 Detroit [73,167] 0
1967 CHAMPIONSHIP GAME	(San Francisco)
(Green Bay) L 17 Green Bay (50,861) 21	W 17 San Francisco [59,625]10 SUPER BOWL V (Miami)
	SUPER BOWL V (Migmi) L 13 Baltimore (80 055) 16
1968 (12-2)	=
Tom Landry, Head Coach	1971 (11-3)
W *59 Detroit (61,382)	Tom Landry, Head Coach W 49 Buffalo (46 206)
W 45 Philadelphia (60,858) 13	W 42 Philadelphia (65,358) 7
W 27 St. Louis (48,296) 10	L *16 Washington (72,000) 20
W *34 Philadelphia (72,083) 14	W "20 N. T. Glants (68,378) [3 L 14 New Orleans (83,088) 24
W 20 Minnesota (47,644) 7	W *44 New England (65,708) 21
L *17 Green Bay (74,604) 28	L 19 Chicago (55,049) 23
L *17 Green Bay (74,604) 28 W 17 New Orleans (84,728) 3 L *21 New York (72,163) 27	W 16 St. Louis (50,486)
L *21 New York (72,163) 27	W 13 Washington (53,041) 0
W 44 Washington (50,816) 24	W *28 Los Angeles (66,595) 21
W 34 Chicago (46,667) 3	W 52 N. Y. Jets (66,689) 10 W 42 N. Y. Giante (43,915) 14
W *29 Washington (66,076) 20	Tom Landry, Head Coach W 49 Buffalo (46,206) 37 W 42 Philadelphia (65,358) 7 L *16 Washington (72,000) 20 W *20 N. Y. Giants (68,378) 13 L 14 New Orleans (83,088) 24 W *44 New England (65,708) 21 L 19 Chicago (55,049) 23 W 16 St. Louis (50,486) 13 W *20 Philadelphia (60,178) 7 W 13 Washington (53,041) 0 W *28 Los Angeles (66,595) 21 W *52 N. Y. Jets (66,689) 10 W 42 N. Y. Giants (62,815) 14 W *31 St. Louis (66,672) 12 406
W *28 Pittsburgh (55,069) 7 W 28 New York (62,617) 10	406 222
431 186	IALL DIAIZIONAL STATOLE
1968 EASTERN CHAMPIONSHIP	(Minnesota) W 20 Minnesota (49 100) 12
GAME (Cleveland)	W 20 Minnesota (49,100) 12 1971 NFC CHAMPIONSHIP GAME
L 20 Cleveland (81,497) 31	{Dallas}
PLAYOFF BOWL GAME (Miami)	W 14 San Francisco (66,311) 3 SUPER BOWL VI (New Orleans)
W 17 Minnesota (22,961) 13	W 24 Miami (81,035)
	21

1972 (10-4) Tom Landry, Head Coach	1974 NFL
W *28 Philadelphia [55,850]	Final Standings
W 21 Baltimore (58,992) 0	NFC
W *28 Detroit [65.378] 24	EASTERN DIVISION
W 34 San Diego (54,476) 28	W L T Pct. Pts. C
W *33 St. Louis (65,218) 24	Cardinals 10 4 0 .714 285 23 Redskins 10 4 0 .714 320 19
1 *10 San Francisco (AE 124) 21	Redskins 10 4 0 714 320 19 COWBOYS 8 6 0 571 297 22 Eagles 7 7 0 500 242 2 Giants 2 12 0 143 195 29
W 27 St. Louis (49.797)	Eagles 7 7 0 .500 242 2
W *34 Washington (65,136) 24	Giants 2 12 0 .143 195 29
L * 3 N. Y. Giants (64,602) 23	CENTRAL DIVISION
319 240 1972 DIVISIONAL PLAYOFF	W L T Pct. Pts. (   Vikings
(San Francisco)	Lions
W 30 San Francisco (61,214) 28	Packers 6 8 0 .429 210 20
1972 NFC CHAMPIONSHIP GAME	Dears 4 10 0 286 152 2
(Washington)	WESTERN DIVISION
L 3 Washington (53,129) 26	W L T Pct. Pts. (
	Rams 10 4 0 .714 263 18 49ers 6 8 0 .429 226 23
1973 (10-4)	49ers 6 8 0 429 226 23 Saints 5 9 0 357 166 26
	raicons 3 11 0 .214 111 2
Tom Landry, Head Coach	Wild Card Qualifier for Playoffs.
W 20 Chicago (55,701)   77   17   17   17   17   17   17	DIVISIONAL PLAYOFFS
W *40 New Orleans (53,972) 3 W *45 St. Louis (64,815) 10	Vikings 30, Cardinals 14 Rams 19, Redskins 10
L 7 Washington (54,314) 14	
L 31 Los Angeles (81,428) 37	NFC CHAMPIONSHIP
W *45 N. Y. Giants (64,898-1) 28 L 16 Philadelphia (65,954) 30	Vikings 14, Rams 10
W *38 Cincinnati (58 802)	AFC
W *38 Cincinnati (58,802) 10 W 23 N. Y. Giants (70,128) 10	AFC
W *38 Cincinnati (58,802) 10 W 23 N. Y. Giants (70,128) 10 W *31 Philadelphia (61,985) 10	FASTEDN DIVISION
W *38 Cincinnati [58,802] 10 W 23 N. Y. Giants (70,128) 10 W *31 Philadelphia (61,985) 10 L * 7 Miami (64,100-t) 14	FASTEDN DIVISION
W *38 Cincinnati [58,802] 10 W 23 N. Y. Giants [70,128] 10 W *31 Philadelphia [61,985] 10 L * 7 Miami [64,100-t) 14 W 22 Denver [51,706] 10 W *27 Washington [44,458 t) 7	FASTEDN DIVISION
W *38 Cincinnati (58,802) 10 W 23 N. Y. Giants (70,128) 10 W *31 Philadelphia (61,985) 10 L * 7 Miami (64,100-t) 14 W 22 Denver (51,706) 10 W *27 Washington (64,458-t) 7 W 30 St. Louis (43,946) 3	FASTEDN DIVISION
W *38 Cincinnati (58,802) 10 W *23 N. Y. Giants (70,128) 10 W *31 Philadelphia (61,985) 10 L * 7 Miami (64,100+) 14 W *22 Denver (51,706) 10	FASTEDN DIVISION
	EASTERN DIVISION   W L T Pct. Pts. C
1973 DIVISIONAL PLAYOFF (Dallas)	EASTERN DIVISION   W L T Pct. Pts. C
1973 DIVISIONAL PLAYOFF (Dallas) W 27 Los Angeles (64,291) 16	EASTERN DIVISION   W L T Pct. Pts. C
1973 DIVISIONAL PLAYOFF (Dallas) W 27 Los Angeles (64,291) 16 1973 NFC CHAMPIONSHIP GAME	EASTERN DIVISION   W L T Pct. Pts. C
1973 DIVISIONAL PLAYOFF (Dallas) W 27 Los Angeles (64,291) 1973 NFC CHAMPIONSHIP GAME (Dallas)	EASTERN DIVISION   W L T Pct. Pts. C
1973 DIVISIONAL PLAYOFF (Dallas) W 27 Los Angeles (64,291) 16 1973 NFC CHAMPIONSHIP GAME (Dallas)	CENTRAL DIVISION   Pts.   Pts.   Pts.   CENTRAL DIVISION   Pts.   Pts.
1973 DIVISIONAL PLAYOFF (Dallas) W 27 Los Angeles (64,291) 16 1973 NFC CHAMPIONSHIP GAME (Dallas) L 10 Minnesota (64,524-1) 27	CENTRAL DIVISION   W
1973 DIVISIONAL PLAYOFF (Dallas) W 27 Los Angeles (64,291) 16 1973 NFC CHAMPIONSHIP GAME (Dallas) L 10 Minnesota (64,524-t) 27 t-Televised in Dallas.	Colts
1973 DIVISIONAL PLAYOFF (Dallas) W 27 Los Angeles (64,291) 16 1973 NFC CHAMPIONSHIP GAME (Dallas) L 10 Minnesota (64,524-1) 27 1-Televised in Dallas.	Colts
1973 DIVISIONAL PLAYOFF (Dallas) W 27 Los Angeles (64,291) 16 1973 NFC CHAMPIONSHIP GAME (Dallas) L 10 Minnesota (64,524-1) 27 t-Televised in Dallas.  1974 (8-6) Tom Landry, Head Coach	Colts
1973 DIVISIONAL PLAYOFF (Dallas) W 27 Los Angeles (64,291) 16 1973 NFC CHAMPIONSHIP GAME (Dallas) L 10 Minnesota (64,524-1) 27 t-Televised in Dallas.  1974 (8-6) Tom Landry, Head Coach	Carrell
1973 DIVISIONAL PLAYOFF (Dallas) W 27 Los Angeles (64,291) 16 1973 NFC CHAMPIONSHIP GAME (Dallas) L 10 Minnesota (64,524-1) 27 t-Televised in Dallas.  1974 (8-6) Tom Landry, Head Coach	Colts
1973 DIVISIONAL PLAYOFF (Dallas) W 27 Los Angeles (64,291) 16 1973 NFC CHAMPIONSHIP GAME (Dallas) L 10 Minnesota (64,524-1) 27 t-Televised in Dallas.  1974 (8-6) Tom Landry, Head Coach	Color
1973 DIVISIONAL PLAYOFF (Dallas) W 27 Los Angeles (64,291) 16 1973 NFC CHAMPIONSHIP GAME (Dallas) L 10 Minnesota (64,524-1) 27 t-Televised in Dallas.  1974 (8-6) Tom Landry, Head Coach	### Castern Division   W
1973 DIVISIONAL PLAYOFF (Dallas) W 27 Los Angeles (64,291) 16 1973 NFC CHAMPIONSHIP GAME (Dallas) L 10 Minnesota (64,524-1) 27 t-Televised in Dallas.  1974 (8-6) Tom Landry, Head Coach	Color
1973 DIVISIONAL PLAYOFF (Dallas) W 27 Los Angeles (64,291) 16 1973 NFC CHAMPIONSHIP GAME (Dallas) L 10 Minnesota (64,524-1) 27 t-Televised in Dallas.  1974 (8-6)  Tom Landry, Head Coach W 24 Atlanta (52,322) 0 L 10 Philadelphia (64,088) 13 L * 6 N. Y. Giants (45,841) 14 L *21 Minnesota (57,847) 23 L 28 St. Louis (49,885) 31 W *31 Philadelphia (43,586) 24 W *21 N Y Giants (49,885) 7	### Castern Division   W
1973 DIVISIONAL PLAYOFF (Dallas) W 27 Los Angeles (64,291) 16 1973 NFC CHAMPIONSHIP GAME (Dallas) L 10 Minnesofta (64,524-1) 27 t-Televised in Dallas.  1974 (8-6)  Tom Landry, Head Coach W 24 Atlanta (52,322) 0 L 10 Philadelphia (64,088) 13 L *6 N. Y. Giants (45,841) 14 L *21 Minnesofta (57,847) 23 L 28 St. Louis (49,885) 31 W *31 Philadelphia (43,586) 24 W 21 N. Y. Giants (41,918) 7 W *17 St. Louis (64,146) 14	Color
1973 DIVISIONAL PLAYOFF (Dallas) W 27 Los Angeles (64,291) 16 1973 NFC CHAMPIONSHIP GAME (Dallas) L 10 Minnesofta (64,524-1) 27 t-Televised in Dallas.  1974 (8-6)  Tom Landry, Head Coach W 24 Atlanta (52,322) 0 L 10 Philadelphia (64,088) 13 L *6 N. Y. Giants (45,841) 14 L *21 Minnesofta (57,847) 23 L 28 St. Louis (49,885) 31 W *31 Philadelphia (43,586) 24 W 21 N. Y. Giants (41,918) 7 W *17 St. Louis (64,146) 14	## CENTRAL DIVISION    W
1973 DIVISIONAL PLAYOFF (Dallas) W 27 Los Angeles (64,291) 16 1973 NFC CHAMPIONSHIP GAME (Dallas) L 10 Minnesofta (64,524-1) 27 t-Televised in Dallas.  1974 (8-6)  Tom Landry, Head Coach W 24 Atlanta (52,322) 0 L 10 Philadelphia (64,088) 13 L *6 N. Y. Giants (45,841) 14 L *21 Minnesofta (57,847) 23 L 28 St. Louis (49,885) 31 W *31 Philadelphia (43,586) 24 W 21 N. Y. Giants (41,918) 7 W *17 St. Louis (64,146) 14	BASTERN DIVISION   W L T Pct. Pts.   Companies   T Pct. Pts.   Pct. Pts.   Pct. Pct. Pct.   Pct. Pct. Pct.   Pct. Pct. Pct.   Pct. Pct. Pct. Pct.   Pct. Pct. Pct.   Pct. Pct. Pct. Pct. Pct. Pct. Pct. Pct.
1973 DIVISIONAL PLAYOFF (Dallas) W 27 Los Angeles (64,291) 16 1973 NFC CHAMPIONSHIP GAME (Dallas) L 10 Minnesofta (64,524-1) 27 t-Televised in Dallas.  1974 (8-6)  Tom Landry, Head Coach W 24 Atlanta (52,322) 0 L 10 Philadelphia (64,088) 13 L *6 N. Y. Giants (45,841) 14 L *21 Minnesofta (57,847) 23 L 28 St. Louis (49,885) 31 W *31 Philadelphia (43,586) 24 W 21 N. Y. Giants (41,918) 7 W *17 St. Louis (64,146) 14	## CENTRAL DIVISION    W
1973 DIVISIONAL PLAYOFF (Dallas) W 27 Los Angeles (64,291) 16 1973 NFC CHAMPIONSHIP GAME (Dallas) L 10 Minnesofta (64,524-1) 27 t-Televised in Dallas.  1974 (8-6)  Tom Landry, Head Coach W 24 Atlanta (52,322) 0 L 10 Philadelphia (64,088) 13 L *6 N. Y. Giants (45,841) 14 L *21 Minnesofta (57,847) 23 L 28 St. Louis (49,885) 31 W *31 Philadelphia (43,586) 24 W 21 N. Y. Giants (41,918) 7 W *17 St. Louis (64,146) 14	BASTERN DIVISION   W L T Pct. Pts.   O
1973 DIVISIONAL PLAYOFF (Dallas) W 27 Los Angeles (64,291) 16 1973 NFC CHAMPIONSHIP GAME (Dallas) L 10 Minnesota (64,524-1) 27 t-Televised in Dallas.  1974 (8-6)  Tom Landry, Head Coach W 24 Atlanta (52,322) 0 L 10 Philadelphia (64,088) 13 L * 6 N. Y. Giants (45,841) 14 L *21 Minnesota (57,847) 23 L *28 St. Louis (49,885) 31 W *31 Philadelphia (43,586) 24 W 21 N. Y. Giants (61,918) 7 W *17 St. Louis (64,146) 14 W *20 San Francisco (50,018) 14 L 21 Washington (54,395) 28 W 10 Houston (49,775) 0 W *24 Washington (63,243) 23	## CENTRAL DIVISION    W

Pts. 0P 

297 242 235

Pts. 0P

Pts. OP 

Pts. 0P

Pts. 0P

Pts. 0P

302 

# **Cowboys All-Time Pre-Season Results**

DAL. 1960 (1-5) OPP. DAL. 3968 (3-3)  10 San Francisco (22,000) @ Seattle 16 13 St. Louis (14,000) @ San Antonio 20 10 Baltimore (40,000) @ Dallas 14 14 New York (10,663) @ Louisville 3 14 Los Angeles (13,500) @ Pendleton 49 13 Green Bay (20,121) @ Minn. 28  1961 (2-3)  DAL. 3968 (3-3)  24 Chicago (14,578) @ Calla (44,978) @ Louisville 3 25 Green Bay (72,014) @ Dalla (44,978) @ Dalla (44,978) @ Louisville 3 36 Houston (52,289) @ Houisville 3 37 Green Bay (20,121) @ Minn. 28  1969 (4-2)	. F. 14 A. 10 Illas 31 ston 19 Illas 16 . A. 24 . F. 17
13 St. Louis [14,000] @ San Antonio 20 16 San Francisco (27,530) @ S 10 Baltimore (40,000) @ Dallas 14 42 Los Angeles (64,978) @ L 14 New York [10,663] @ Louisville 3 27 Green Bay (72,014) @ Da 14 Los Angeles (13,500) @ Pendleton 49 33 Houston (52,289) @ Hou 23 Green Bay (20,121) @ Minn. 28 10 Baltimore (69,520) @ Da	. F. 14 A. 10 Illas 31 ston 19 Illas 16 . A. 24 . F. 17
10       Baltimore (40,000)       @ Dallas 14       42       Los Angeles (64,978)       @ L.         14       New York (10,663)       @ Louisville       3       27       Green Bay (72,014)       @ Dallas         14       Los Angeles (13,500)       @ Pendleton       49       33       Houston (52,289)       @ Hou         23       Green Bay (20,121)       @ Minn.       28       10       Baltimore (69,520)       @ Dallas	A. 10 illas 31 ston 19 illas 16 A. 24 . F. 17
14 New York [10,663] @ Louisville 3       27 Green Bay (72,014) @ Da         14 Los Angeles (13,500) @ Pendleton 49       33 Houston (52,289) @ Hou         23 Green Bay (20,121) @ Minn. 28       10 Baltimore (69,520) @ Da	illas 31 ston 19 illas 16 . A. 24 . F. 17
14 Los Angeles (13,500) @ Pendleton     49     33 Houston     152,289)     @ Hou       23 Green Bay     (20,121)     @ Minn.     28     10 Baltimore     (69,520)     @ Date	ston 19 Illas 16 . A. 24 . F. 17
23 Green Bay (20,121) @ Minn. 28 10 Baltimore (69,520) @ Da	. A. 24 . F. 17
	A. 24 . F. 17
1701 1/451 1707 14421	. F. 17
	. F. 17
10 N. Y. (21,500) @ Albuquerque 28 31 Green Bay (73,764) @ Da	illas 13
35 Baltimore (19,000) @ Norman 24 14 Houston (55,310) @ Hou	ston II
10 S. F. (22,130) @ Sacramento 24 25 N. Y. Jets (74,771) @ Da	
7 Baltimore (58,975) @ Da	Ilas 23
7 Green Bay (54,500) @ Dallas 31 1970 (1-5)	
24 Detroit (77,683) @ Cleveland 35 20 San Diego (39,392) @ San Di	ego IO
10 Baltimore (14,000) @ Roanoke 24 10 Los Angeles (64,646) @ L	
7 S. F. (20,000) @ Sacramento 26 34 Green Bay (72,389) @ Da	
26 Minnesota (12,500) @ Atlanta 45 21 Houston (46,548) @ Hou	ston 37
0 Kansas City (69,055) @ Da	
1963 (3-2) 21 New York Jets (55,297) @ Da	llas 29
17 Los Angeles (70,675) @ L. A. 14 10 Green Bay (53,121) @ Dallas 31	
17 Los Angeles (29,349) @ Portland 20 45 Los Angeles (87,187) @ L	. A. 21
37 S. F. (9.927) @ Bakersfield 24 36 New Orleans (73,560) @ Da	
27 Detroit (51,218) @ New Orleans 17 16 Cleveland (69,099) @ Da	
28 Houston [49,078) @ Hou 1964 (1-4) 27 Baltimore [22,291) @ Baltin	
24 // 174 025	
Los Angeles (13), 1307	1142 17
34 S. F. (24,6/9) @ Portland 23 16 Los Angeles (30,565) @ Portland 25	
3 Green Bay (60,057) @ Dallas 35 20 College All-Stars (54,162) @	Chi. 7
6 Chicago (35,000) @ New Orleans 21 26 Houston (65,405) @ Da	Ilas 24
27 Los Angeles (66,051) @ L	
20 (10.0 0) (20.10.0)	
0 Los Angeles (31,579) @ L. A. 9 34 N. Y. Jets (65,386) @ De 7 San Francisco (24,837) @ Portland 27 10 Kansas City (79,592) @ K.	
21 Green Bay (67,954) @ Dallas 12 16 Oakland (62,607) @ Da	
17 Mg (41 500)	
34 Chicago (33,525) @ Tulsa 21	
1966 (5-0)  24 Los Angeles (75,461) @ L 26 Oakland (53,723) @ Oakl	
24 San Francisco (28,899) @ S. F. 13 24 New Orleans (61,022) @ Da	
20 Los Angeles (44,217) @ L. A. 10 24 Houston (46,942) @ Hou	
21 Green Bay (75,504) @ Dallas 3 27 Kansas City (57,468) @ Da	
20 Detroit (31,250) @ Tulsa 10 26 Miami (61,378) @ Da	ilas 23
28 Minnesota (58,316) @ Dallas 24 1974 (3-3)	
1967 (2-3) 7 Oakland (41,049) @ Oakl	and 27
6 Los Angeles (57,595) @ L. A. 20 13 Los Angeles (46,468) @ L	
30 San Francisco (31,212) @ S. F. 24 19 Houston (53,148) @ Dallas (	
3 Green Bay (78,087) @ Dallas 20 7 N. Orleans (56,563) @ N. Orle	
30 Houston (53,125) @ Houston 17 25 Kansas City (43,492) @ Da 7 Baltimore (58,492) @ Dallas 33 15 Pittsburgh (43,900) @ Da	
7 Baltimore (58,492) @ Dallas 33 15 Pittsburgh (43,900) @ Da	1145 41

# **Historical Highlights**

1960

NFL FRANCHISE—Clint Murchison, Jr., and Bedford Wynne were awarded an expansion franchise in the NFL at the annual league meeting in Miami Beach, Fla. The Cowboys were to play as a "swing" team, playing every other team one time during their first season, although listed in the Western Conference standings (January 28). COWBOYS STOCKED—A player pool was set up in a league meeting at L.A., with each of 12 NFL teams freezing 25 names on its roster and the Cowboys allowed to pick three from each team for a total of 36 veterans. Dallas, once given the list, had to select its 36 players within 24 hours (March 13).

TRAINING STARTS-Rookies report to first Cowboys camp at

Pacific U., in Forest Grove, Oregon (July 9).

FIRST PRE-SEASON GAME—The Cowboys, less than six months in existence, get their first test and drop a 10-16 pre-season game to

San Francisco in Seattle (August 6).

FIRST HOME GAME—In their Dallas debut, in the Salesmanship Club pre-season game, the Cowboys led the World Champion Baltimore Colts into the final minute before a 71-yard pass from Johnny Unitas to Lenny Moore gave the Colts a 14-10 victory (August 19). FIRST VICTORY—In a pre-season game at Louisville, Ky., the Cowboys beat New York's Giants, 14-3, with Frank Clarke catching touchdown passes of 73 yards (Eddie LeBaron) and 74 yards (Don Meredith). (August 27).

FIRST LEAGUE GAME—In their first league game, Dallas fell to Pittsburgh, 35-28, with Bobby Layne leading a fourth period Steeler

rally (Sept. 24, Saturday night).

STREAK SNAPPED—Dallas snaps a 10-game loss streak by tying New York, 31-31, at Yankee Stadium (Dec. 4).

## 1961

TRAINING STARTS—Rookies launch training at new campsite—St. Olaf College in Northfield, Minn. (July 9).

FIRST LEAGUE WIN — Scoring ten points in the final 56 seconds, the Cowboys score their first NFL victory, 27-24, over Pittsburgh in the '61 league opener in the Cotton Bowl. Allen Green's 27-yard field goal on the game's final play won it before 23,500 (Sept. 17).



**PERKINS** 



LeBARON



CLARKE



HOWTON

### 1962

TRAINING STARTS - Team begins training at new campsite -

Northern Michigan College in Marquette, Mich. (July 13).

PENALTY HISTORY — For the first time in anyone's memory in an NFL game, points were awarded for a penalty. The Cowboys were detected holding in the end zone on a 99-TD pass from LeBaron to Clarke, and Pittsburgh was awarded a safety. The Steelers eventually won, 30-28 (Sept. 23).

100-YARD FIRSTS — Cowboys Amos Marsh returned a kickoff 101 yards and Mike Gaechter returned a pass interception 100 yards, both plays for fourth quarter TD's in a 41-19 win over Philadelphia in Dallas. It was the first time in NFL history that two 100-yard runs had been made in the same game, much less by the same team in the same quarter (Oct. 14).

#### 1963

SHIFT TO KANSAS CITY—The rival Dallas Texans of the AFL announce they are moving the franchise to Kansas City (Feb. 8). CALIFORNIA TRAINING SITE—The Cowboys open training at California Lutheran College in Thousand Oaks, Calif. (July 12). HOWTON SETS RECORD—Bill Howton broke Don Hutson's all-time receiving mark with a 14-yard catch against Washington (there). Hutson's record was 7,991 yards and the catch gave Howton an even 8,000 yards (Sept. 29).

#### 1964

LANDRY CONTRACT — With one year to go on his original contract, Tom Landry is signed to a ten-year extension, in effect giving him an 11-year pact, possibly the longest in major pro sports history (Feb. 5).

### 1965

FIRST SELLOUT — An overflow crowd of 76,251 jams the Cotton Bowl for the Cleveland game, notching the team's first home sellout. Cleveland won, 24-17 (Nov. 21).

## 1966

PLAYOFF BOWL — After defeating New York, 38-20, in the season finale (and winning five of their last seven games) to get into the Playoff Bowl at Miami, the Cowboys fall to Baltimore, 35-3 (Jan. 15). MERGER — Peace comes to pro football with Cowboys GM Tex Schramm completing two months of negotiations with AFL's Lamar Hunt, merging the two leagues under the NFL banner (June 8). SCHRAMM ELEVATED — Texas E. Schramm, Vice-President and General Manager of the Cowboys from the beginning, was named President of the club by owner Clint Murchison, Jr., who retained the title of Chairman of the Board.

NEELY CASE SOLVED — Dallas and Houston reached agreement in the Ralph Neely case. Neely remained with Dallas with Houston receiving the Cowboys Nos. 1, 2 and two fifth place picks in the 1967 draft (Nov. 17).

THE CHAMPIONSHIP — The Cowboys won their first championship,

capturing the Eastern Conference title with a 10-3-1 record, but lost the NFL Championship Game to Green Bay, 34-27.

#### 1967

TEXAS STADIUM — On Dec. 23, owner Clint Murchison, Jr., formally announced plans to build Texas Stadium in suburban Irving. The stadium, to be financed through a bond-option plan, would be ready for the 1970 season. The stadium would seat a minimum of 58,000.

SECOND CHAMPIONSHIP — Under the NFL's new format, the Cowboys easily won the Capitol Division and defeated Cleveland, Century Division winner, 52-14, in the Cotton Bowl for the Eastern conference championship. However, on Dec. 31 in Green Bay, the Cowboys lost their second bid for an NFL title, falling to the Packers, 21-17, in the 13 degree below weather.

#### 1968

WIN CAPITOL — For the second straight year the Cowboys won the Capitol Division, but for the first time in three years the Cowboys did not win the Eastern Championship, being upset at Cleveland, 31-20, on December 21st. Dallas won the Runner-Up Bowl over Minnesota, 17-13.

#### 1969

TEXAS STADIUM — Ground was broken for Texas Stadium in suburban Irving on January 25, and on June 29 Bert Rose was named general manager of the stadium.

ORIGINALS RETIRE — An era ended for the Cowboys in July. On July 5th at a press conference in Dallas, quarterback Don Meredith, the last of the original Cowboys, announced his retirement. Then, on July 18th, the day the veterans were to report to training camp, all-time rushing great Don Perkins officially retired.

REPEAT CAPITOL WINS — Once again the Cowboys rolled to the Capitol Division Championship with an 11-2-1 season. However, the Cowboys failed to win the Eastern Championship when on Dec. 28, the Cowboys lost to Cleveland, 38-14, in the Cotton Bowl.

### 1970

FIVE STRAIGHT PLAYOFFS — The Cowboys won their last five games to finish 10-4, claim the Eastern Division championship and make the playoffs for the fifth year in a row. They defeated Detroit, 5-0, in the opening round to get a shot at the National Conference championship.

FIRST NFC TITLE — The Cowboys captured the biggest prize of their 11-year history on Jan. 3 when they downed San Francisco, 17-10, for the NFC crown. A 16-13 loss to Baltimore in the Super Bowl Jan. 17 left Dallas with one major goal still unrealized.

### 1971

TEXAS STADIUM — The Cowboys opened a new era in their sparkling Irving, Tex., home with a 44-21 victory over the New England Patriots on October 24. Duane Thomas scored the first touchdown in the new stadium, a 56-yard run just two minutes and

16 seconds after the opening kickoff. Attendance was 65,708.

SIX STRAIGHT PLAYOFFS — The Cowboys won their last seven games to finish 11-3, claim the Eastern Division championship and make the playoffs for the sixth year in a row. They defeated Minnesota, 20-12, in the opening round.

SECOND NFC TITLE — For the second consecutive year, the Cowboys met the San Francisco 49ers in the National Conference showdown. This time Dallas won, 14-3, to qualify for its second straight Super Bowl.

FIRST WORLD CHAMPIONSHIP — The Cowboys downed the Miami Dolphins, 24-3, to win Super Bowl VI in New Orleans on Jan. 16. It was the 10th victory in a row for Dallas as Roger Staubach passed for two touchdowns and was named the game's Most Valuable Player.

#### 1972

FIRST 1,000-YARD BACK — Calvin Hill became the first Dallas player to rush for 1,000 yards when he gained 111 on Dec. 9 against the Washington Redskins in Texas Stadium. Hill wound up with 1,036 yards for the season on a record 245 carries.

SEVEN STRAIGHT PLAYOFFS — The Cowboys qualified for the NFL playoffs a record seventh consecutive year, their 10-4 record earning them the National Conference Wild Card berth. Roger Staubach passed for two touchdowns in the last 1½ minutes to give the Cowboys a 30-28 victory at San Francisco in the first round. Then, at Washington on New Year's Eve, Dallas was foiled in its bid for a third straight NFC title when the Redskins won, 26-3.

### 1973

100 VICTORIES — The Cowboys and Coach Tom Landry recorded their 100th victory with a 40-3 Texas Stadium win over the New Orleans Saints on Sept. 24. Landry, the only head coach the Cowboys have had, ended the season with a career mark of 108-80-6 to rank ninth on the list of the NFL's all-time winningest coaches.

EIGHT STRAIGHT PLAYOFFS — The Cowboys regained the NFC Eastern Division title with a 10-4 record and broke their own NFL record by reaching the playoffs for the eighth year in a row. Dallas defeated Western Division champion Los Angeles in the first round, 27-16, but fell to Central Division winner Minnesota in the NFC Championship Game, 27-10.

## 1974

FIRST TOP DRAFT CHOICE — For the first time in their history, the Cowboys had the very first choice in the NFL college draft. The No. 1 pick came to Dallas from Houston in exchange for Tody Smith and Billy Parks. The Cowboys selected Ed "Too Tall" Jones, a 6-9, 260-pound defensive end from Tennessee State.

PLAYOFFS MISSED — The Cowboys' record-breaking string of eight straight years in the NFL playoffs was broken when the club's 8-6 record failed to qualify.

# 1975 Halftime Activities

## **AUGUST 23... Minnesota Game**

Dallas Bryan Adams High School Band and Belles.

### SEPTEMBER 5 . . . Oakland Game

Bicentennial Show.

Tyler Junior College Apache Band and Apache Belles, Dallas First Baptist Church Chapel Choir.

## SEPTEMBER 13 . . . Pittsburgh Game

Irving, Tex., High School Band and Girls' Drill Team.

## SEPTEMBER 21 . . . Los Angeles Game

Southwestern, Okla., State Band.

## SEPTEMBER 28 . . . St. Louis Game

Richardson, Tex., Lake Highlands High School Band and Girls' Drill Team.

# OCTOBER 19... Green Bay Game

Grambling College Marching Tiger Band.

## NOVEMBER 10 . . . Kansas City Game

Ford Motor Co. Punt, Pass and Kick Competition.

# NOVEMBER 23 . . . Philadelphia Game

Dallas Highland Park Band and Lassies.

### NOVEMBER 30 . . . N. Y. Giants Game

Traditional Cowboys Thanksgiving Show. Temple, Tex., High School Band and Pepperettes, Dallas Civic Chorus.

## **DECEMBER 13...Washington Game**

Christmas with the Cowboys.

Abilene Christian College Band.



### SUPER BOWLS

1966—PACKERS 35, Chiefs 10 1967—PACKERS 33, Raiders 14 1968—JETS 16, Colts 7 1969—CHIEFS 23, Vikings 7 1970—COLTS 16, Cowboys 13 1971—COWBOYS 24, Dolphins 3 1972—DOLPHINS 14, Redskins 7 1973—DOLPHINS 24, Vikings 6

#### CHAMPIONSHIP PLAYOFFS

1933—BEARS 23, Giants 21 1934—GIANTS 30, Bears 13 1935—LIONS 26, Giants 7 1936—PACKERS 21, Boston Redskins 6 1937—WASH. REDSKINS 28, Bears 21 1938—GIANTS 23, Packers 17 1939—PACKERS 27, Giants 0 1938—GIANTS 23, Packers 17
1939—PACKERS 27, Giants 0
1940—BEARS 73, Redskins 0
1941—BEARS 73, Redskins 0
1941—BEARS 73, Redskins 0
1942—REDSKINS 14, Bears 6
1943—BEARS 41, Redskins 2
1944—PACKERS 14, Giants 7
1945—CLEVE. RAMS 15, Redskins 14
1947—CARDS 28, Eagles 21
1948—EAGLES 7, Cards 0
1949—EAGLES 14, L. A. Rems 0
1950—BROWNS 30, Rams 28
1951—RAMS 24, Browns 17
1953—LIONS 17, Browns 17
1953—LIONS 17, Browns 16
1955—BROWNS 38, Rams 14
1956—GIANTS 47, Bears 7
1975—LIONS 19, Browns 14
1958—GIANTS 47, Bears 7
1975—LIONS 59, Browns 14
1958—COLTS 23, Giants 16
1960—EAGLES 17, Packers 13
1960—EAGLES 17, Packers 13
1961—PACKERS 16, Giants 0
1942—PACKERS 16, Giants 0
1942—PACKERS 16, Giants 0
1944—BROWNS 27, Colts 0
1945—PACKERS 34, Cowboys 17
1948—COLTS 34, Browns 0
1945—PACKERS 34, Cowboys 17
1948—COLTS 34, Browns 0
1945—PACKERS 34, Cowboys 17
1948—COLTS 34, Browns 0 | 1987 — PACKERS 21, Cowboys 17 | 1988 — COLTS 34, Browns 0 | 1998 — VIKINGS 27, Browns 7 | 1970 — COWBOYS 17, 49 ers 10 (NFC) | COLTS 27, Raiders 17 (AFC) | 1971 — COWBOYS 14, 49 ers 3 (NFC) | DOLPHINS 21, Colts 0 (AFC) | 1972 — REDSKINS 26, Cowboys 3 (NFC) | DOLPHINS 21, Steelers 17 (AFC) | 1973 — VIKINGS 27, Cowboys 10 (NFC) | DOLPHINS 27, Raiders 10 (AFC) | 1974 — VIKINGS 17, Raiders 10 (AFC) | STEELERS 24, Raiders 13 (AFC) | DVISIONAL PLAYOFFS

DIVISIONAL PLAYOFFS
1970—COWBOYS 5, LIONS 0 (NFC)
495R5 17, Vilkings 14 (NFC)
COLTS 17, Bengals 0 (AFC)
RAIDERS 21, Dolphins 14 (AFC)
1971—COWBOYS 20, Vikings 12 (NFC)
495R5 24, Redskins 20 (NFC)
DOLPHINS 27, Chiefs 24 (AFC)
COLTS 20, Browns 3 (AFC)
1972—COWBOYS 30, 49ers 28 (NFC)
REDSKINS 16, Packers 3 (NFC)
DOLPHINS 20, Browns 14 (AFC)
1973—COWBOYS 27, Rams 16 (NFC)
VIKINGS 27, Redskins 20 (NFC)
UNITINGS 27, Redskins 20 (NFC)
COLPHINS 33, Steelers 14 (AFC)
RAIDERS 33, Steelers 14 (AFC)
RAMS 19, Redskins 10 (NFC)

RAMS 19, Redskins 10 (NFC) STEELERS 32, Bills 14 (AFC) RAIDERS 28, Dolphins 26 (AFC)

#### PRO BOWLS

1951-AMERICAN 28, National 27 1952—NATIONAL 39, American 13 1953—NATIONAL 27, American 7 1954-EASTERN 20, Western 9 1955-WESTERN 26, Eastern 19 1956—EASTERN 31, Western 30 1957—WESTERN 19, Eastern 10 1958—WESTERN 26, Eastern 7 1959—EASTERN 28, Western 21 1960—WESTERN 38, Eastern 21 1961—WESTERN 35, Eastern 31 1962—WESTERN 31, Eastern 30 1963—EASTERN 30, Western 20 1964—WESTERN 31, Eastern 17 1965—WESTERN 34, Eastern 14 1966—EASTERN 36, Western 7 1967—EASTERN 20, Western 10 1968—WESTERN 38, Eastern 20 1969-WESTERN 10, Eastern 7 1970-WESTERN 16, Eastern 13 1971—NFC 27, AFC 6 1972—AFC 26, NFC 13 1973—AFC 33, NFC 28 1974-AFC 15, NFC 13 1975-NFC 17, AFC 10

#### ALL-STAR GAMES

1934—CHICAGO BEARS 0, All-Stars 0 1935—CHICAGO BEARS 5, All-Stars 0 1936—DETROIT 7, All-Stars 7 1937—ALL-STARS 6, Green Bay 0 1938—ALL-STARS 28, Washington 16 1939-N. Y. GIANTS 9, All-Stars 0 1940-GREEN BAY 45, All-Stars 28 1941—CHICAGO BEARS 37, All-Stars 13 1942—CHICAGO BEARS 21, All-Stars 0 1943—ALL-STARS 27, Washington 7 1944-CHICAGO BEARS 24, All-Stars 21 1945-GREEN BAY 19, All-Stars 7 1946-ALL-STARS 16, Los Angeles 0 1947-ALL-STARS 16, Chicago Bears 0 1948-CHICAGO CARDS 28, All-Stars 0 1949-PHILADELPHIA 38, All-Stars 0 1950-ALL-STARS 17, Philadelphia 7 1951-CLEVELAND 33. All-Stars 0 1952-LOS ANGELES 10, All-Stars 7 1953-DETROIT 24, All-Stars 10 1954-DETROIT 31, All-Stars 6 1955-ALL-STARS 30, Cleveland 27 1956-CLEVELAND 26, All-Stars 0 1957—NEW YORK 22, All-Stars 12 1958—ALL-STARS 35, Detroit 19 1959—BALTIMORE 29, All-Stars 0 1960-BALTIMORE 33, All-Stars 7 1961-PHILADELPHIA 28, All-Stars 14 1962-GREEN BAY 42, All-Stars 20 1963—ALL-STARS 21, Green Bay 17 1964—CHICAGO 28, All-Stars 17 1965-CLEVELAND 24, All-Stars 16 1966-GREEN BAY 38, All-Stars 0 1967-GREEN BAY 27, All-Stars 0 1968-GREEN BAY 34, All-Stars 17 1969—N. Y. JETS 26, All-Stars 24 1970—KANSAS CITY 24, All-Stars 3 1971—BALTIMORE 24, All-Stars 17 1972—DALLAS 20, All-Stars 7 1973-MIAMI 14, All-Stars 3 1974—Cancelled

# 1974 NFL Leaders

	RUSHI	NG					
	Player, Team	Att.	Y	ds.	Avg.	Lon	g TD
1.	Otis Armstrong, Denver	. 263	1.	407	5.3	43	3 9
2.	Don Woods, San Diego	. 227	l,	162	5.1	56	5† 7
3.	O. J. Simpson, Buffalo	. 270	1,	125	4.2	41	1 3
4.	Lawrence McCutcheon, Los Angeles	s 236	١,	109	4.7	23	3 3
5.	Franco Harris, Pittsburgh	. 208	1,0	006	4.8	54	5
6.	John Brockington, Green Bay	. 266		883	3.3	33	3 5
	Mary Hubbard, Oakland		1	865	4.6	32	2 4
8.	CALVIN HILL, DALLAS	. 185		844	4.6	27	7
9.	Mack Herron, New England	231	1	824	3.6	28	3 7
10.	Sam Cunningham, New England	. 166	:	811	4.9	75	it 9
	PASSI	_					
		Comp.		Yds.	TD	Int.	Rating
1.	Ken Anderson, Cincinnati 328	213	64.9	2,667	18	10	95.9
	Ken Stabler, Oakland 310	178	57.4	2,469	26	12	94.8
3.	Sonny Jurgensen, Washington 167	107	64.1	1,185	11	5	94.6
	James Harris, Los Angeles . 198	106	53.5	1,544	11	6	85.3
5.	Charley Johnson, Denver 244	136	55.7	1,969	13	9	84.4
6.	Bill Kilmer, Washington 234	137	58.5	1,632	10	6	83.4
	Fran Tarkenton, Minnesota 351	199	56.7	2,598	17	12	82.0
	Bob Griese, Miami 253	152	60.1	1,968	16	15	0.18
	Jim Hart, St. Louis 388	200	51.5	2,411	20	8	79.5
	Bill Munson, Detroit 292	166	56.8	1,874	8	7	75.2
14.	ROGER STAUBACH, DALLAS 360	190	52.8	2,552	11	15	68.5
	RECEIVI	NG					
	Player, Team—	No	. Y	ds.	Avg.	Lon	q TD
ı.	Lydell Mitchell, Baltimore	72	54	14	7.6	24	2
2.	Charles Young, Philadelphia	63	69	76	11.0	29	3
3.	DREW PEARSON, DALLAS	62	1,0	<b>87</b>	17.5	50	)† 2
4.	Cliff Branch, Oakland	60	1,09	92	18.2	56	1 13
5.	Harold Carmichael, Philadelphia	56	64	19	11.6	39	8
6.	Ron Jessie, Detroit	54	76	51	14.1	46	3
7.	Charley Taylor, Washington	54	7	38	13.7	51	5
8.	Chuck Foreman, Minnesota	53	58	36	11.1	66	1 6
9.	Terry Metcalf, St. Louis	50	37	77	7.5	22	1 1
10.	Joe Dawkins, N. Y. Giants	46	33	32	7.2	51	† 3
	SCORII	NG					
	Player, Team— T		PAT		FG		Total
1.	Chester Marcol, Green Bay 0		19-19	<b>)</b>	25-39		94
۷.	Roy Gerela, Pittsburgh 0		33-35		20-29		93
J.	Errol Mann, Detroit 0		23-26	<b>&gt;</b>	23-32		92
4.	Chuck Foreman, Minnesota15		0-0		0-0		90
Э. 1	John Smith, New England 0		42-43		16-22		90
0.	John Leypoldt, Buffalo 0		25-29		19-33		82
/.	Mark Moseley, Washington 0		27-29	7	18-30		81
ø.	Cliff Branch, Oakland13		0-0		0-0		78
٦,	George Blanda, Oakland 0		44-46	•	11-17		77
74	Jan Stenerud, Kansas City 0		24-26		17-24		75
40.	EFREN HERRERA, DALLAS 0		33-33	3	8-13		57

## PUNTING

Player, Team								
2. Tom Blanchard, New Orleans . 88 42.1 71 3. Jerrel Wilson, Kansas City . 83 41.7 64 4. Tom Wittum, San Francisco . 68 41.2 67 5. Dave Green, Cincinnati . 66 40.9 53 6. John James, Atlanta . 96 40.5 61 7. Don Cockroft, Cleveland . 90 40.5 64 8. Marv Bateman, Dallas-Buffalo . 67 40.5 66 9. Bill Van Heusen, Denver . 75 40.3 61 10. Dennis Partee, San Diego . 76 40.0 65 11. DUANE CARRELL, DALLAS . 40 39.8 59  INTERCEPTIONS  Player, Team . No. Yds. Avg. Long T 1. Emmitt Thomas, Kansas City . 12 214 17.8 73t 2. Tony Greene, Buffalo . 9 157 17.4 38 3. Ray Brown, Atlanta . 8 164 20.5 59t 4. Thom Darden, Cleveland . 8 105 13.1 31 5. Jake Scott, Miami 8 75 9 4 30								
3. Jerrel Wilson, Kansas City 83 41.7 64 4. Tom Wittum, San Francisco 68 41.2 67 5. Dave Green, Cincinnati 66 40.9 53 6. John James, Atlanta 96 40.5 61 7. Don Cockroft, Cleveland 90 40.5 64 8. Marv Bateman, Dallas-Buffalo 67 40.5 66 9. Bill Van Heusen, Denver 75 40.3 61 10. Dennis Partee, San Diego 76 40.0 65 11. DUANE CARRELL, DALLAS 40 39.8 59  INTERCEPTIONS  Player, Team No. Yds. Avg. Long T 1. Emmitt Thomas, Kansas City 12 214 17.8 73† 2. Tony Greene, Buffalo 9 157 17.4 38 3. Ray Brown, Atlanta 8 164 20.5 59† 4. Thom Darden, Cleveland 8 105 13.1 31 5. Jake Scott, Miami 8 75 9.4 30								
4. Tom Wittum, San Francisco 68 41.2 67 5. Dave Green, Cincinnati 66 40.9 53 6. John James, Atlanta 96 40.5 61 7. Don Cockroft, Cleveland 90 40.5 64 8. Marv Bateman, Dallas-Buffalo 67 40.5 66 9. Bill Van Heusen, Denver 75 40.3 61 10. Dennis Partee, San Diego 76 40.0 65 11. DUANE CARRELL, DALLAS 40 39.8 59  INTERCEPTIONS Player, Team— No. Yds. Avg. Long T 1. Emmitt Thomas, Kansas City 12 214 17.8 73† 2. Tony Greene, Buffalo 9 157 17.4 38 3. Ray Brown, Atlanta 8 164 20.5 59† 4. Thom Darden, Cleveland 8 105 13.1 31 5. Jake Scott, Miami 8 75 94 30								
5. Dave Green, Cincinnati 66 40.9 53 6. John James, Atlanta 96 40.5 61 7. Don Cockroft, Cleveland 90 40.5 64 8. Marv Bateman, Dallas-Buffalo .67 40.5 66 9. Bill Van Heusen, Denver 75 40.3 61 10. Dennis Partee, San Diego 76 40.0 65 11. DUANE CARRELL, DALLAS 40 39.8 59  INTERCEPTIONS Player, Team— No. Yds. Avg. Long T 1. Emmitt Thomas, Kansas City 12 214 17.8 73† 2. Tony Greene, Buffalo 9 157 17.4 38 3. Ray Brown, Atlanta 8 164 20.5 59† 4. Thom Darden, Cleveland 8 105 13.1 31 5. Jake Scott, Miami 8 75 94 30								
6. John James, Atlanta								
7. Don Cockroft, Cleveland 90 40.5 64 8. Marv Bateman, Dallas-Buffalo .67 40.5 66 9. Bill Van Heusen, Denver 75 40.3 61 10. Dennis Partee, San Diego 76 40.0 65 11. DUANE CARRELL, DALLAS .40 39.8 59  INTERCEPTIONS Player, Team No. Yds. Avg. Long T 1. Emmitt Thomas, Kansas City 12 214 17.8 73t 2. Tony Greene, Buffalo 9 157 17.4 38 3. Ray Brown, Atlanta 8 164 20.5 59t 4. Thom Darden, Cleveland 8 105 13.1 31 5. Jake Scott, Miami 8 75 9.4 30								
8. Marv Bateman, Dallas-Buffalo . 67 40.5 66 9. Bill Van Heusen, Denver								
9. Bill Van Heusen, Denver								
10. Dennis Partee, San Diego								
Interceptions   Player, Team								
INTERCEPTIONS   Player, Team								
Player, Team—     No.     Yds.     Avg.     Long     T       1. Emmitt Thomas, Kansas City     12     214     17.8     73t       2. Tony Greene, Buffalo     9     157     17.4     38       3. Ray Brown, Atlanta     8     164     20.5     59t       4. Thom Darden, Cleveland     8     105     13.1     31       5. Jake Scott, Miami     8     75     9.4     30								
1. Emmitt Thomas, Kansas City       12       214       17.8       73t         2. Tony Greene, Buffalo       9       157       17.4       38         3. Ray Brown, Atlanta       8       164       20.5       59t         4. Thom Darden, Cleveland       8       105       13.1       31         5. Jake Scott, Miami       8       75       9.4       30								
1. Emmitt Thomas, Kansas City     12     214     17.8     731       2. Tony Greene, Buffalo     9     157     17.4     38       3. Ray Brown, Atlanta     8     164     20.5     591       4. Thom Darden, Cleveland     8     105     13.1     31       5. Jake Scott, Miami     8     75     9.4     30								
2. Tony Greene, Butfalo       9       157       17.4       38         3. Ray Brown, Atlanta       8       164       20.5       59†         4. Thom Darden, Cleveland       8       105       13.1       31         5. Jake Scott, Miami       8       75       9.4       30								
3. Ray Brown, Atlanta								
4. Thom Darden, Cleveland 8 105 13.1 31 5. Jake Scott, Miami 8 75 9.4 30								
5. Jake Scott, Miami								
A Dave Elmendorf Los Angeles 7 184 244 574								
7. Charlie Stukes, Los Angeles 7 90 12.9 41								
8. Ron Bolton, New England 7 18 2.6 10								
9. Norm Thompson, St. Louis 6 190 31.7 56†								
10. Nate Wright, Minnesota 6 91 15.2 44								
42. CLIFF HARRIS, DALLAS 3 8 2.7 8								
PUNT RETURNS								
Player, Team— No. FC Yds. Avg. Long T								
1. Lemar Parrish, Cincinnati 18 1 338 18.8 90†								
2. Dick Jauron, Detroit 17 7 286 16.8 58								
3. DENNIS MORGAN, DALLAS 19 0 287 15.1 98†								
4. Mack Herron, New England 35 4 517 14.8 66								
5. Lynn Swann, Pittsburgh 41 3 577 14.1 69								
6. Gerald Tinker, Atlanta 14 1 195 13.9 72†								
7. Billy Johnson, Houston 30 3 409 13.6 49								
8. Bill Thompson, Denver 26 1 350 13.5 60								
9. Terry Metcalf, St. Louis 26 3 340 13.1 43								
10. Greg Pruitt, Cleveland 27 0 349 12.9 72								
KICKOFF RETURNS								
Player, Team— No. Yds. Ava. Lona Ti								
Player, Team— No. Yds. Avg. Long Ti								
Player, Team—         No.         Yds.         Avg.         Long         Ti           1. Terry Metcalf, St. Louis         20         623         31.2         94†           2. Larry Jones, Washington         23         672         29.2         102†								
Player, Team—         No.         Yds.         Avg.         Long         TI           1. Terry Metcalf, St. Louis         20         623         31.2         94†           2. Larry Jones, Washington         23         672         29.2         102†           3. Leon McQuay, N. Y. Giants         25         689         27.6         72         6								
Player, Team     No.     Yds.     Avg.     Long     TI       1. Terry Metcalf, St. Louis     20     623     31.2     94†       2. Larry Jones, Washington     23     672     29.2     102†       3. Leon McQuay, N. Y. Giants     25     689     27.6     72       4. Greg Pruitt, Cleveland     22     606     27.5     88†								
Player, Team—     No.     Yds.     Avg.     Long     TI       1. Terry Metcalf, St. Louis     20     623     31.2     94†       2. Larry Jones, Washington     23     672     29.2     102†       3. Leon McQuay, N. Y. Giants     25     689     27.6     72     72       4. Greg Pruitt, Cleveland     22     606     27.5     88†       5. Billy Johnson, Houston     29     785     27.1     67								
Player, Team—     No.     Yds.     Avg.     Long     TI       1. Terry Metcalf, St. Louis     20     623     31.2     94†       2. Larry Jones, Washington     23     672     29.2     102†       3. Leon McQuay, N. Y. Giants     25     689     27.6     72     0       4. Greg Pruitt, Cleveland     22     606     27.5     88†     27.1     67     0       5. Billy Johnson, Houston     29     785     27.1     67     0       6. Cullen Bryant, Los Angeles     23     617     26.8     84†								
Player, Team—     No.     Yds.     Avg.     Long     TI       1. Terry Metcalf, St. Louis     20     623     31.2     94†       2. Larry Jones, Washington     23     672     29.2     102†       3. Leon McQuay, N. Y. Giants     25     689     27.6     72     0       4. Greg Pruitt, Cleveland     22     606     27.5     88†     1       5. Billy Johnson, Houston     29     785     27.1     67     0       6. Cullen Bryant, Los Angeles     23     617     26.8     84†       7. Nat Moore, Miami     22     587     26.7     40     0								
Player, Team—         No.         Yds.         Avg.         Long         TI           1. Terry Metcalf, St. Louis         20         623         31.2         94†           2. Larry Jones, Washington         23         672         29.2         102†           3. Leon McQuay, N. Y. Giants         25         689         27.6         72         (           4. Greg Pruitt, Cleveland         22         606         27.5         88†         8           5. Billy Johnson, Houston         29         785         27.1         67         (           6. Cullen Bryant, Los Angeles         23         617         26.8         84†         1           7. Nat Moore, Miami         22         587         26.7         40         (           8. Bruce Laird, Baltimore         19         499         26.3         55         (								
Player, Team—       No.       Yds.       Avg.       Long       TI         1. Terry Metcalf, St. Louis       20       623       31.2       94†         2. Larry Jones, Washington       23       672       29.2       102†         3. Leon McQuay, N. Y. Giants       25       689       27.5       72       0         4. Greg Pruitt, Cleveland       22       606       27.5       88†       1         5. Billy Johnson, Houston       29       785       27.1       67       0         6. Cullen Bryant, Los Angeles       23       617       26.8       84†       1         7. Nat Moore, Miami       22       587       26.7       40       0         8. Bruce Laird, Baltimore       19       499       25.9       67       0         9. Harold Hart, Oakland       18       466       25.9       67       0								
Player, Team—         No.         Yds.         Avg.         Long         TI           1. Terry Metcalf, St. Louis         20         623         31.2         94†           2. Larry Jones, Washington         23         672         29.2         102†           3. Leon McQuay, N. Y. Giants         25         689         27.6         72         (           4. Greg Pruitt, Cleveland         22         606         27.5         88†         8           5. Billy Johnson, Houston         29         785         27.1         67         (           6. Cullen Bryant, Los Angeles         23         617         26.8         84†         1           7. Nat Moore, Miami         22         587         26.7         40         (           8. Bruce Laird, Baltimore         19         499         26.3         55         (								



# **Texas Stadium Fact Sheet**

GROUND BREAKING January 25, 1969
GRAND OPENINGOctober 24, 1971 (Cowboys 44, New England 21)
APPROXIMATE COST\$29,500,000
STADIUM AREA 10 Acres
STADIUM LENGTH 792 Feet
STADIUM WIDTH 633 Feet
HEIGHT  Concourse to Top
STEEL USED 2,600 Tons
CONCRETE USED 50,000 Cu. Yds.
BOWL EXCAVATION 250,000 Cu. Yds.
CAPACITY       65,101         Lower Level       34,398         Upper Level       28,389         Suite Levels       2,314
NUMBER OF ROWS
Lower Level 45 Rows Upper Level 26 Rows
NUMBER OF CIRCLE SUITES 178
AVG. WIDTH OF SECTIONS 22 Seats
ROOF Material
Area 73/4 Acres Size of Opening 21/4 Acres
TOTAL NO. OF REST ROOMS 86
PAVED PARKING 130 Acres
PARKING CAPACITY (approximate)  Cars

FOOD SERVICE LOCATIONS	84
Lower Level	. 24
Upper Level	. 28
Suite Levels	8
Specialty Stands	16
Vendor Commissaries	8
DRINKING FOUNTAINS	115
ESCALATORS	
Serving Upper Level	4
Serving Suite Levels	2
BUTTRESSES	
170 feet tall; 90 feet bel ground, 80 feet above the gro	
PLIRI IC ADDRESS SYSTEM ESE	Spookore

# PUBLIC ADDRESS SYSTEM 565 Speakers

#### LIGHTING

Forty 20,000 watt Zenon lights plus 448 multi-vapor units for a total of 1,433,000 watts.

### **SEATS**

Molded plastic with armrests. 22 inches wide. First row 7 feet above the field at 50-yard line, 12 feet above at end zone.

#### **TURF**

Tartan. Approximately 91,000 square feet of turf with 10-foot wide track of material between the edge of field and the wall.

	MANDAY DEG G
MONDAY, NOV. 10	MONDAY, DEC. 8
Kansas City at Dallas 8:0	Denver at Oakland 6:00
SUNDAY, NOV. 16 (Ninth Weekend)	
Chicago at San Francisco	SAT., DEC. 13 (Thirteenth Weekend)
Cleveland at Oakland 1:0 Dallas at New England 1:0	OO Cincinnati at Pittsburgh
Dallas at New England 1:0	00 Washington at Dallas 2:30
Denver at San Diego	00
Denver at San Diego 1: Denver at San Diego 1: Green Bay at Detroit 1: Kansas City at Pittsburgh 1: Los Angeles at Atlanta 1: Miami at Houston 1: Minnesota at New Orleans 1: New York Late Believe 2:	OO SUNDAY DEC 14
Los Angeles at Atlanta	SUNDAY, DEC. 14
Miami at Houston I:	Buffalo at New England 1:00
Minnesota at New Orleans 1:0	Green Bay at Los Angeles 1:00
	00 Kansas City at Claveland 1:00
Philadelphia at New York Giants 1:0	00 Houston at Oakland 1:00 00 Kansas City at Cleveland 1:00 Miami at Baltimore 2:00
Washington at St. Louis 3:0	Minnesota at Detroit 4:00 New Orleans at New York Giants 1:00 Philadelphia at Denver 2:00 St. Louis at Chicago 1:00
MONDAY, NOV. 17	New Orleans at New York Giants1:00
	Philadelphia at Denver2:00
Buffalo at Cincinnati9:0	St. Louis at Chicago !:00
SUNDAY, NOV. 23 (Tenth Weekend)	San Francisco at Atlanta
Baltimore at Miami	nn'
Chicago at Los Angeles 1:0	MONDAY, DEC. 15
Chicago at Los Angeles 1:0 Cincinnati at Cleveland 1:0	New York Jets at San Diego
Denver at Atlanta I: Detroit at Kansas City I: New England at Buffalo I:	00 New Tork Sers at San Diego
Detroit at Kansas City 1:0	00
New England at Buffalo	SAT., DEC. 20 (Fourteenth Weekend)
New York Giants at Green Bay	Minnesota at Buffalo
Oakland at Washington 4:0	Denver at Miami 3:30
St Louis at New York lets 1:0	Pittsburgh at Los Angeles 6:00
San Diego at Minnesota 1:0	00
New York Giants at Green Bay 1: Oakland at Washington 4: Philadelphia at Dallas 1: St. Louis at New York Jets 1: San Diego at Minnesota 1: San Francisco at New Orleans 1:	00
	001127111 2201 21
MONDAY, NOV. 24	Atlanta at Green Bay
Pittsburgh at Houston 8:0	OD Chicago at New Orleans 1:00
THURS., NOV. 27 (Eleventh Weekend)	Cleveland at Houston 1:00
(Thanksgiving Day)	New England at Raltimore 2:00
Los Angeles at Detroit 12:	New York Giants at San Francisco. 1:00 Oakland at Kansas City
Buffalo at St. Louis 2:3	Oakland at Kansas City3:00
	Philadelphia at Washington
SUNDAY, NOV. 30	St. Louis at Detroit 1:00
Atlanta at Oakland ::	
Chicago at Green Bay 1:0 Houston at Cincinnati 1:0	10
Houston at Cincinnati	10
Kansas City at Baltimore 2:0	NFL POST-SEASON GAMES
Minnesota at Washington 4:0	10
New Orleans at Cleveland 1:0  New York Giants at Dallas 1:0	O SATURDAY, DECEMBER 27
Pittsburgh at New York Jets	
San Diago at Donver	10
San Francisco at Philadelphia I:0	00
	SUNDAY, DECEMBER 28
MONDAY, DEC. 1	To 4 (12.1 4.2.1 4.1.2) " 경영 '(1.1.2.1 4.1.2 4.1.2 4.1.2 4.1.2 4.1.2 4.1.2 4.1.2 4.1.2 4.1.2 4.1.2 4.1.2 4.1.2
New England at Miami	10 THO BITISIONAL TEATOTTS
SUNDAY, DEC. 7 (Twelfth Weekend)	SUNDAY, JANUARY 4
Baltimore at New York Giants 1:0 Buffalo at Miami 4:0	ACC CHAMBIONS HID CANS
Buffalo at Miami 4:0	AFC CHAMPIONSHIP GAME
Dallas at St. Louis 1:0	00
Cleveland at Pittsburgh 1:0 Dallas at St. Louis 1:0 Detroit at Chicago 1:0	SUNDAY, JANUARY 18
Green Bay at Minnesota 1:0	
Houston at San Erancisco 1:0	SUPER BOWL X AT MIAMI

Green Bay at Minnesota I:00 Houston at San Francisco I:00

Los Angeles at New Orleans 1:00
New York Jets at New England 1:00
San Diego at Kansas City 1:00

Washington at Atlanta 1:00

MONDAY NIGHT, JANUARY 26 AFC-NFC PRO BOWL AT NEW ORLEANS



# 1975 REGULAR SEASON SCHEDULE

(All times local)

SUNDAY, SEPT. 21 (First Wee		SUNDAY, OCT. 19 (Fifth Week	end)
Atlanta at St. Louis	1:00	Atlanta at Los Angeles Baltimore at New England	1:00
Baltimore at Chicago	1:00	Baltimore at New England	1.00
Baltimore at Chicago Cleveland at Cincinnati	1:00	Chicago at Pittsburgh	1:00
Detroit at Green Bay	1:00	Cleveland at Denver	2:00
Mouston at New England	1:00	Detroit at Minnesota	3.00
Kansas City at Denver Los Angeles at Dallas New Orleans at Washington	2:00	Green Bay at Dallas Kansas City at San Diego Miami at New York Jets New Orleans at San Francisco	1.00
Los Angeles at Dallas	3:00	Kansas City at San Diogo	1.00
New Orleans at Washington	1.00	Miami at New York lets	1.00
New York Giants at Philadelphia	1:00	New Orleans at San Francisco	r.00
New York Lets at Ruffalo	1:00	Oakland at Cincinnati	4.00
Pittsburgh at San Diago	1.00	Philadelphia at St. Louis	1.00
New York Jets at Buffalo Pittsburgh at San Diego San Francisco at Minnesota	1.00	Oakland ät Cincinnati Philadelphia at St. Louis Washington at Houston	1.00
	1.00		1.00
MONDAY, SEPT. 22	247.624	MONDAY, OCT. 20	
Oakland at Miami		New York Giants at Buffalo	9:00
SUNDAY, SEPT. 28 (Second We	ekend)	SATURDAY, OCT. 25 (Sixth Wee	kend)
Buffalo at Pittsburgh		St. Louis at New York Giants	
Cincinnati at New Orleans	1:00		
Detroit at Atlanta	1:00	SUNDAY, OCT. 26	
Detroit at Atlanta Los Angeles at San Francisco	1:00	Baltimore at New York Jets	1:00
Miami at New England Minnesota at Cleveland New York Giants at Washington	1.00	Cincinnati at Atlanta Dallas at Philadelphia	1:00
Minnesota at Claveland	1.00	Dallas at Philadelphia	1:00
Now York Circle of Walter	1:00	Denver at Kansas City	1.00
New fork Glants at Washington	1:00	Denver at Kansas City	1.00
New Tork Jets at Kansas City	1.00	Detroit at Houston	4.00
Oakland at Baltimore	2:00	Miami at Buffalo	4:00
Philadelphia at Chicago	00:1	New Orleans at Los Angeles	1:00
St. Louis at Dallas	1:00	Pittsburgh at Green Bay	1:00
Philadelphia at Chicago St. Louis at Dallas San Diego at Houston	1:00	San Diego at Oakland	1:00
		San Francisco at New England	1:00
MONDAY, SEPT. 29		Miami at Buttalo New Orleans at Los Angeles Pittsburgh at Green Bay San Diego at Oakland San Francisco at New England Washington at Cleveland	1:00
Green Bay at Denver	7:00	MONDAY, OCT. 27	
SUNDAY, OCT. 5 (Third Week	end)	Minnesota at Chicago	8:00
Baltimore at Los Angeles		SATURDAY, NOV. 1 (Seventh Wee	
Chicago at Minnesota		SATURDAT, NOV. I (Sevenin Wes	ekenai
Cincinnati at Houston	1.00	San Diego at New York Giants	1:00
Denver at Buffalo	1.00	SUNDAY, NOV. 2	
Missis A Casa Bass	1.00	SUNDAT, NOV. 2	
Miami at Green Bay	1:00	Atlanta at New Orleans Buffalo at New York Jets	1:00
New Orleans at Atlanta	1:00	Buffalo at New York Jets	1:00
New England at New York Jets. New York Giants at St. Louis	1:00	Cleveland at Baltimore Dallas at Washington	2:00
New York Giants at St. Louis	1:00	Dallas at Washington	4:00
Oakland at San Diego	1:00	Detroit at San Francisco	1:00
Pittsburgh at Cleveland	1:00	Houston at Kansas City	1.00
San Francisco at Kansas City	1:00	Miami at Chicago	1.00
Oakland at San Diego Pittsburgh at Cleveland San Francisco at Kansas City Washington at Philadelphia	4:00	Miami at Chicago Minnesota at Green Bay New England at St. Louis	1.00
		Milliesofa af Green bay	1.00
MONDAY, OCT. 6		New England at St. Louis	1:00
Dallas at Detroit	9.00	Oakland at Denver Pittsburgh at Cincinnati	2:00
			1:00
SUNDAY, OCT. 12 (Fourth Weel		MONDAY, NOV. 3	
Atlanta at San Francisco	1:00	Los Angeles at Philadelphia	9:00
Buffalo at Baltimore	2:00		
Chicago at Detroit Dallas at New York Giants	1:00	SUNDAY, NOV. 9 (Eighth Week	end)
Dallas at New York Giants	1:00	Atlanta at Minnesota	1:00
Denver at Pittsburgh Green Bay at New Orleans Houston at Cleveland Kansas City at Oakland	1:00	Baltimore at Buffalo	1:00
Green Bay at New Orleans	1:00	Cincinnati at Denver	
Houston at Cleveland	1:00	Claveland at Detroit	1.00
Kansas City at Oakland	1:00	Green Ray at Chicago	1.00
Los Angeles at San Diego	1.00	Houston at Pittsburgh	1.00
New England at Cincinnati	1.00	New England at Can Dia	1.00
Los Angeles at San Diego New England at Cincinnati New York Jets at Minnesota	1.00	New Calendar of Oakland	1:00
Philadelphia at Minnesofa	4.00	Houston at Pittsburgh New England at San Diego New Orleans at Oakland New York Jets at Miami	1:00
Philadelphia at Miami	4:00	New Tork Jets at Miami	4:00
MONDAY, OCT. 13		St. Louis at Philadelphia	1:00
St. Louis at Washington	0.00	San Francisco at Los Angeles Washington at New York Giants	1:00
SI, Louis at Washington	9:00	Washington at New York Giants	1:00