

FINGERTIP INFORMATION -

OFFICE ADDRESS — 6116 North Central Expressway • Dallas, Texas 75206 OFFICE TELEPHONE — 369-3211 (Area Code 214) HOME FIELD — Texas Stadium (Capacity: 65,111) COLORS — Royal Blue, Metallic Blue and White

TICKET INFORMATION

Reserved Seats - \$8.00 and \$5.00

COWBOY TICKET OUTLETS

 DALLAS — ALL JAS. K. WILSON STORES, ALL REYNOLDS PENLAND STORES, AND COWBOYS TICKET OFFICE (6116 N. Central Expressway).
 FORT WORTH — CENTRAL TICKET AGENCY (Texas Hotel Lobby).
 IRVING — IRVING SAVINGS AND LOAN.
 RICHARDSON — SUN REXALL DRUGS (Richardson Hts. Village).

_____ INDEX _____

COWBOYS

Attendance Records	92
Big Days	94
Coaches	
Directory	2
Divisional Playoff, 1972	
Draft List (1961-1973)	50-52
Historical Highlights	102-104
Honors	
How Cowboys Were Built	
Last Time	
Longest Plays	
Management	3
NFC Championship, 1972	
Opponents, 1973	57-66
Opponents, Future	105
Players	
Biographies, Rookies	. 44-46
Biographies, Veterans	12-43
Honor Roll by Colleges	49
Roster, All-Time	

Roster, 1973	
Pre-Season Results, All-Time	
Radio Outlets	
Records	84-92
Results, All-Time	
Results	
(1972 Game-by-Game Review	w) 68-73
Road Itinerary	
Schedule, 1973	1
Statistical History	
Statistical Leaders, All-Time	. 82-83
Statistical Leaders, By Years	
Statistics, 1972	

NATIONAL FOOTBALL LEAGUE

All-League Tear	n, 1972	
Post-Season Ga	mes, 1933	-1972 101
Schedule, 1973		Back Cover
Standings, 197	2	
Statistical Lead	lers, 1972.	106-107

------ PHONE NUMBERS ------

Bears (312) 332-5400	Cowboys (214) 369-3211	Oilers (713) 7	48-2780
Bengals (513) 621-3550	Dolphins (305) 379-1851		94-2351
Bills (716) 856-1567	Eagles (215) 463-2500		43.7911
Broncos (303) 623-8778	Falcons (404) 688-8684	Raiders (415) 5	62-5900
Browns (216) 696-5555	Forty-Niners (415) 771-1149		77-4700
Cardinals (314) 421-0777	Giants (212) 582-7272		71-9100
Chargers (714) 280-2111	Jets (212) 421-6600		25-4011
Chiefs (816) 924-9300	League Off. (212) 758-1500		23-1200
Colts (301) 685-6400	Lions (313) 965-6644		20-4805

Note to Media: The "Dial-a-Cowboy" number is 214/369-4081. Dial that number any time of the day or night for a taped interview with a Dallas player or coach.

1973 Schedule PRE-SEASON GAMES

DATE Fri., Aug. 3 Sat., Aug. 11 SAT., AUG. 18 Thurs., Aug. 23 SAT., SEPT. 1 THURS., SEPT. 6	OPPONENT SITE Los Angeles at Los Angeles Oakland at Oakland NEW ORLEANS at DALLAS Houston at Houston KANSAS CITY at DALLAS MIAMI at DALLAS	8:00 8:00 8:00 8:00 8:00 8:00	p.m. (10 p.m.) P.M. p.m. (8 p.m.) P.M.
	REGULAR SEASON	GAMES	
Sun., Sept. 16 MON., SEPT. 24 SUN., SEPT. 30	Chicago at Chicago NEW ORLEANS at DALLAS ST. LOUIS at DALLAS	1:00 8:00	p.m. (1 p.m.) P.M. P.M.
Mon., Oct. 8	Washington at Washington	9:00	p.m. (8 p.m.)
Sun., Oct. 14	Los Angeles at Los Angeles		
SUN., OCT. 21	N. Y. GIANTS at DALLAS		
Sun., Oct. 28	Philadelphia at Philadelphia	1:00	p.m. (12 noon)
SUN., NOV. 4	CINCINNAIT at DALLAS	1:00	Р.М.
Sun., Nov. 11	N. Y. Glants at New York		p.m. (12 noon)
SUN., NOV. 18	PHILADELPHIA at DALLAS	1:00	P.M.
THURS., NOV. 22	MIAMI AT DALLAS		P.M.
Sun., Dec. 2	Denver at Denver		p.m. (3 p.m.)
SUN., DEC. 9	WASHINGTON at DALLAS		
Sun., Dec. 16	St. Louis at St. Louis	1:00	p.m. (1 p.m.)

1973 TRAINING CAMP DATA

LOCATION:	California Lutheran College Mountclef Village, Thousand Oaks, California 91360
	July 9 through August 10 After August 11, at home in Dallas
REPORTING DATES:	Rookies report on Monday, July 9 Veterans report on Monday, July 16
PHONE NUMBERS:	July 9 to August 10 Thousand Oaks, California Tex Schramm (805) 492-4761 Al Ward (805) 492-4763 Gil Brandt (805) 492-4764 Curt Mosher (805) 492-4765 Joe Bailey (805) 492-4766 Dick Mansperger (805) 492-4767
TWX NUMBER:	School Switchboard
	contact Cowboys home office: DALLAS COWBOYS FOOTBALL CLUB, INC. 6116 North Central Expressway, Dallas, Texas 75206 Telephone Number — 214-369-3211 TWX Number — 910-861-4360

ON THE COVER: Mel Renfro looks ahead to his 10th season with the Cowboys. Mel has played in nine Pro Bowls and four times has earned All-Pro honors.

COWBOYS CLUB DIRECTORY

(Home Phone Numbers in Parentheses)

CLINT W. MURCHISON, JR.	Board Chairman
TEXAS E. SCHRAMM (363-6665)	President and General Manager
AL WARD	Vice President, Administration
GIL BRANDT (239-9927)	ce President, Personnel Development
DON WILSON	Treasurer
CURT MOSHER (231-2916)	
DOUG TODD (424-8319)	Assistant Public Relations Director
JOE BAILEY (369-0702)	Business Manager
KAY LANG	
DICK MANSPERGER (521-2359)	Player Personnel Director
BOB GRIFFIN (279-3717)	
RED HICKEY, REED JOHNSON, CHAI	
DON COCHREN	Trainer
KEN LOCKER	Assistant Trainer
BUCK BUCHANAN	
DR. MARVIN P. KNIGHT	
DR. JAMES PAT EVANS	
BOB FRIEDMAN	Director of Photographic Services
JIM SKINNER	
DEE BROCK	Cheerleader Director

COACHING STAFF

Head Coach: TOM LANDRY (13 seasons, Won 98, Lost 76, Tied 6). Assistant Coaches: ERMAL ALLEN (Special Assistant), MIKE DITKA (Receivers), ED HUGHES (Offensive Backfield), JIM MYERS (Offensive Coordinator), ALVIN ROY (Strength), GENE STALLINGS (Defensive Backfield), ERNIE STAUTNER (Defensive Coordinator), JERRY TUBBS (Linebackers).

0

BOARD OF DIRECTORS

AMON CARTER, JR., LEO F. CORRIGAN, JR., W. R. HAWN, JAMES J. LING, PAUL MIDDLETON, CLINT W. MURCHISON, JR., TEXAS E. SCHRAMM, FIELD SCOVELL, MAX THOMAS, ROBERT F. THOMPSON, T. L. WYNNE, JR.

THE MANAGEMENT



MURCHISON/SCHRAMM

The year 1973 marks the 14th season for the Dallas Cowboys and their 14th season under the direction of Board Chairman Clint W. Murchison Jr. and President-General Manager Texas E. Schramm.

Murchison was awarded the expansion franchise in January of 1960. He named Schramm as General Manager, Tom Landry as Head Coach and Gil Brandt to direct the scouting operation. The Cowboys introduced a new era in Dallas sports whose high-water mark thus far was the World Championship earned at Super Bowl VI.

Schramm controls the day-to-day operations of the club. He was named President in 1966, retaining the title of General Manager.

Working closely with Schramm are Brandt, now Vice President for Personnel Development, and Al Ward, Vice President for Administration. Ward joined the Cowboys as Public Relations Director in 1966 and became assistant general manager the next year. Both Brandt and Ward were named vice presidents following the 1970 season.

Schramm holds a BA degree in Journalism from the University of Texas, acquired between 1939 and 1947 with time out for a four-year hitch in the Air Transport Command where he made Captain.

While still in school, Schramm was a member of the sports staff of the Austin American Statesman and later was sports editor of that paper.

In 1947 he joined the Los Angeles Rams as publicity director, and in a 10-year career there rose to general manager.

Schramm left the Rams in 1957 to join CBS as Assistant Director of Sports and was there until coming to the Cowboys.

One of Schramm's major assets has been his ability as a sound judge of men. For instance, he brought Pete Rozelle into pro football as publicity man for the Rams.

Aside from the development of the Cowboys, Schramm's foremost achievements have been his work with scouting systems, both with the Rams and Cowboys, and the merger of the AFL and NFL.

Schramm and Lamar Hunt, owner of the Kansas City Chiefs, were the driving forces in the merger.

THE COACH



What a difference a decade makes. There was a time when Tom Landry and his Dallas Cowboys would have been able to gaze with pride on a 10-4 record and a trip to the NFL playoffs.

Those exact results in 1972, however, generated nothing so much as a determination to do better next time. The Cowboys have reached the point where nothing short of winning the Super Bowl will do.

"Going after a goal sometimes seems more important than the goal itself," said Landry, after a thorough analysis of the '72 campaign. "It's the struggle, the challenge.

"There was something missing on our football team last year. I believe it was caused by the fact we won the Super Bowl the year before and were a little bit satisfied, which is natural for most people.

"This club has got to reshape itself," Landry asserted. "It's got to become a team again and get together again. Our work is ahead of us."

CORNER TURNED IN '65

Landry is not a man who fears a tough assignment. He and the Cowboys came to Dallas together in 1960 and promptly posted a record of 0-11-1. There was room for improvement.

By 1965 the record improved to 7-7. In 1966 it was 10-3-1 and the Cowboys qualified for the playoffs for the first time. They've been there ever since, a record seven consecutive appearances. Landry's totals, beginning with that pivotal 1966 season, are 73 victories, 23 losses and two ties.

"The excitement and challenges you have every day make a man enjoy this game," says Landry. "You're going to have disappointments and it's rewarding to overcome them."

In line with that philosophy, Landry in the spring of 1973 had the look of a man who couldn't wait to get started on a new project. "I'm looking forward more to this year than last year," he admitted. "It's going to be more of a challenge."

Dick Nolan, the San Francisco 49ers coach who was Landry's teammate on the New York Giants and an assistant of his at Dallas, remembers the way Landry approached a challenge in his playing days.

"As a defensive back," Nolan says, "he wasn't that fast. You'd look at him and think you could beat him.

"But you'd get there and you'd end up fighting for your doggone life. He could knock your head off."

"Coach Landry will never be a loser," says Cowboys tight end Billy Truax, "simply because he refuses to lose. He's a solid individual, like the Rock of Gibraltar."

100 WINS IN SIGHT

Despite those frustrating early seasons when a less determined man would have thrown in the towel, Landry ranked No. 10 on the list of the NFL's all-time winningest coaches heading into the 1973 season. He was fifth among active coaches, and needed only two wins to reach the 100-victory mark.

"I can remember times when Tom would tell me this or that would happen," says the 49ers' Nolan. "To me, it might not be logical at the time. But nine times out of 10 it would happen. Sometimes it was almost, well, spooky."

Tom was born in Mission, Tex., on Sept. 11, 1924. He was an All-Regional fullback at Mission High before enrolling at the University of Texas.

After one semester at Texas, Landry went into the Air Corps and flew 30 B-17 missions over Germany with the Eighth Air Force.

Following his discharge as a 1st Lieutenant in November of 1945, Tom returned to Texas where he earned All-Southwest Conference honors as a junior and co-captained the Longhorns as a senior. Those Texas teams defeated Alabama in the 1948 Sugar Bowl and Georgia in the 1949 Orange Bowl.

SPARKED GIANTS DEFENSE

Landry joined the old New York Yankees of the All-America Conference in 1949, moving to the Giants in 1950. He was a mainstay in the Giants' defensive backfield through 1955, the last two years as player-coach. He was All-Pro in 1954.


Retiring as a player following the 1955 season, Tom was the Giants' defensive coach through 1959. Giants Head Coach Jim Lee Howell called him "the best defensive coach in the business."

. د

Tom, who received his industrial engineering degree from the University of Houston in 1952, lives in Dallas. He and his wife Alicia have three children — Tom Jr., 23 (a University of Texas law student); Kitty, 20, and Lisa, 15.

Tom devotes much of his spare time to the Fellowship of Christian Athletes, and is the current president of the National FCA. He also is serving as 1973 State American Cancer Society chairman.

Last May, Landry was granted the honorary degree of Doctor of Humane Letters by California Lutheran College.



THE LANDRY YEARS

YEAR	W	L	т	YEAR	W	L	т
1960	0	11	1	*1967	9	5	0
1961	4	9	- î	*1968	12	2	Ō
1962	5	8	i	*1969	11	2	Ĩ.
1963	4	10	0	*1970	10	4	Ó
1964	5	8	ĩ	*1971	11	3	Ō
1965	7	7	Ó	*1972	10	4	Ö
*1966	10	3	ĩ	TOTALS	98	76	6

*Qualified for Playoffs (Won Super Bowl VI on Jan. 16, 1972)

NFL'S TOP 10 WINNINGEST COACHES

COACH, TEAMS	w	L	Т
1. GEORGE HALAS (40 years) Chicago Bears ('20-'29, '33-'42, '46-'55, '58-'67)	321	142	31
2. CURLY LAMBEAU (33 years) Green Bay ('21-'49), Chi. Cards ('50-'51), Wash. ('52-'53)	230	138	25
3. STEVE OWEN (23 years)	150	100	17
New York Giants ('31.'53) 4. °PAUL BROWN (18 years)	138	84	6
Cleveland ('50-'62), Cincinnati ('68-'72) 5. *WEEB EWBANK (19 years) Baltimore ('54-'62), New York Jets ('63-'72)	126	119	7
6. °HANK STRAM (13 years) Dallas Texans ('60-'62), Kansas City ('63-'72)	112	62	8
7. SID GILLMAN (15 years) Los Angeles ('55-'59), San Diego ('60-'69)	110	78	7
8. *DON SHULA (10 years) Baltimore ('63-'69), Miami ('70-'72)	105	30	5
9. BUDDY PARKER (15 years) Chi. Cards ('49), Detroit ('51-'56), Pittsburgh ('57-'64)	102	75	8
10. *TOM LANDRY (13 years) Dallas Cowboys ('60.'72)	98	76	6
*Active in 1072			

*Active in 1972.

THE STAFF



ALLEN

DITKA

HUGHES

ERMAL ALLEN Special Assistant

Allen is the "inside man" on the Dallas coaching staff, heading the Cowboys' Research and Development Department in its study and evaluation of all players and teams in the NFL.

Ermal quarterbacked the University of Kentucky from 1939 through 1941 and played on the Fort Benning and Army All-Star teams during World War II. After the war he spent one year in the old All-America Conference as a Cleveland Browns defensive back in 1947.

Allen returned to his alma mater in 1948 and remained there as an assistant coach for 14 years under Paul Bryant ('48-'53) and Blanton Collier ('54-'61). He joined the Cowboys in 1962 and, along with Offensive Coordinator Jim Myers, is a senior member of Tom Landry's staff.

Ermal, born on Christmas Day, 1920, is the best golfer in the Cowboys organization. He is a two-time Kentucky Amateur champion, defeating Bobby Nichols in 1955 and Frank Beard in 1958.

Ermal and his wife Allie have a son, two daughters and two grandchildren.

MIKE DITKA Receivers

Ditka joined the Cowboys staff last winter, announcing his retirement as a player after 12 years in the NFL, the last four of them with Dallas.

Everybody's All-America at the University of Pittsburgh, Mike became the prototype of the modern tight end after the Chicago Bears drafted him No. 1 in 1961. His career totals show 427 receptions for 5,913 yards and 43 touchdowns. No tight end has topped those records.

The Aliquippa, Pa., native (10/18/39) always was noted for his aggressiveness on the field, and he admits that attitude will carry over into his coaching. "I'll probably coach about like I played," Ditka said. "I don't know any other way. You have to work hard, and I think I can do that."

Mike and his wife Marge have three sons and a daughter.

ED HUGHES Offensive Backfield

When Tom Landry named Hughes offensive backfield coach last spring, it marked a reunion for the two. Landry coached Hughes from 1956 through 1958 when Ed played cornerback for the New York Giants.

Hughes is the most experienced pro coach on Landry's staff. He was with the Dallas Texans (1960-62), the Denver Broncos (1963), the Washington Redskins (1964-67) and the San Francisco 49ers (1968-70) before becoming head coach of the Houston Oilers for the 1971 season. He was with the St. Louis Cardinals in '72.

Ed played offensive and defensive halfback at Tulsa and was drafted by the Los Angeles Rams in 1954. He spent two seasons with the Rams before moving to the Giants.

A native of Buffalo, N. Y. (10/23/27), Ed and his wife Nancy have four daughters and a son.

JIM MYERS Offensive Coordinator

Jim is in his 12th season with the Cowboys, joining Tom Landry's staff in 1962 after head coaching stints at Iowa State and Texas A&M.

Concentrating on the offensive line, Myers' tutelage has paid off in All-Pro recognition for tackles Rayfield Wright and Ralph Neely and guards John Niland and Blaine Nye. Center Dave Manders, the other veteran member of the Cowboys' forward wall, has played in the Pro Bowl.

Myers is a native of Madison, W. Va. (11/12/21), who was a standout lineman at Tennessee in 1941-42 and at Duke in the Marine V-12 program in 1943.

Jim was an assistant coach at Wofford College, Vanderbilt and UCLA before becoming a head coach. He and his wife Carolyn have three daughters and four grandchildren.

GENE STALLINGS Defensive Backfield

Stallings is in his second season with the Cowboys after seven years as head coach at Texas A&M.

Gene is a Paris, Tex., native (3/2/35) and was an All-Southwest Conference end at Texas A&M under Paul Bryant. He was a tricaptain on Bryant's undefeated 1956 team.

After one season as student assistant at A&M, Gene moved with Bryant to Alabama and was assistant head coach there when the chance came to return to his alma mater in 1965.

Gene and his wife Ruth Ann have four daughters and a son.



MYERS

STALLINGS

STAUTNER

TUBBS

ERNIE STAUTNER Defensive Coordinator

Since Ernie joined the Dallas staff in 1966, the Cowboys have led their league or conference in rushing defense six out of seven years. The "Doomsday Defense" began to assert itself almost from the day Stautner arrived on the scene.

A star defensive tackle with the Pittsburgh Steelers for 15 years, despite being "only" 6-0 and 235 pounds, Ernie was voted into the Pro Football Hall of Fame immediately upon becoming eligible in 1970. He played in nine Pro Bowl games.

Ernie is a native of Calm, Bavaria (4/2/25), who grew up in Albany, N. Y. After serving in the Marine Corps from 1943 through 1946 he was a football star at Boston College.

Ernie and his wife Helen have a son and two daughters.

JERRY TUBBS

Linebackers

Jerry is the only "original" Cowboy still with the organization. He came to the club in 1960 as a middle linebacker and played in Dallas for eight years before joining the coaching staff in 1968.

Born in Breckenridge, Tex., on Jan. 23, 1935, Jerry was an All-America center-linebacker for the 1954-56 Oklahoma teams that never lost a game. He received the Walter Camp Award as the nation's outstanding player in '56.

Jerry was the No. 1 draft choice of the Chicago Cardinals in 1957 and also played for the San Francisco 49ers before settling in Dallas in '60.

Jerry and his wife Marlene have a son and a daughter.

DICK MANSPERGER Player Personnel Director

Mansperger is in his third season as director of the Cowboys' far-flung scouting operations and in his eighth year with the club.

Dick, 40, graduated from Arizona State in 1958. He played for Dan Devine, now coach of the Green Bay Packers. Mansperger was head coach for two years at Palo Verde Junior College in Blythe, Calif., moving on to assistant coaching jobs at West Texas, Arizona State, UCLA and Iowa.

He joined the Cowboys as a scout in 1966.

ALVIN ROY Strength Coach

Roy joined the staff last spring after earlier stints with the San Diego Chargers and Kansas City Chiefs. He supervised the Cowboys' off-season conditioning program and will continue to work with the club throughout the regular season.

Alvin has trained or managed several weightlifting teams in international competition, including the American team which won the 1952 Olympics in Helsinki.

A native of Baton Rouge, La., Roy owns a health studio there.

DON COCHREN Trainer

Don is in his ninth season with the Cowboys, joining the club in 1965 after experience in college, military and Canadian football training.

A graduate of Purdue, Don earned his physical therapy certificate at Pennsylvania. The 41-year-old Cochren spent two years as trainer at Case Institute in Cleveland, four years with the Toronto Argonauts and two years as a physical therapy officer in the Air Force.

Don and his wife Imogene have three daughters and two sons.

KEN LOCKER Assistant Trainer

Ken is in his first season as assistant trainer after serving from 1969 through 1972 in the North Texas State University athletic department.

Ken, 21, was an assistant trainer at North Texas and also put in some time as interim head trainer when the Eagles' Skip Cox left to become Baylor's trainer.

BUCK BUCHANAN Equipment Manager

Buchanan joined the Cowboys last spring after 20 years in the Air Force, with most of that time spent supervising and maintaining military athletic programs.

For the past four years, SMSgt. Buchanan was Non-Commissioned Officer in Charge of Athletics and Programs at the U. S. Air Force Academy Prep School in Colorado Springs. He was awarded the Bronze Star for his performance during a 1968-69 tour of duty in Thailand.

Buck, 40, and his wife Geraldine have a son and a daughter.

THE PLAYERS



John Babinecz • 53

LINEBACKER • VILLANOVA • 2nd YEAR HT: 6-1 • WT: 222 • BORN: 7/27/50 • (D-2 FOR '72)

PRO: John played in all 14 games as a rookie, seeing most of his action on special teams. "He's aggressive," says Linebackers Coach Jerry Tubbs, "a great competitor." "This will be a

key year for Babinecz," says Tom Landry. "We hope he'll blossom into the kind of player we think he can be."

COLLEGE: John was a three-year letterman at Villanova.

PERSONAL: John and his wife Valerie live in Dallas, where he continued the work with handicapped children he began in Philadelphia. He's a regular visitor to William B. Carrell Elementary in Dallas, a school for orthopedically handicapped youngsters. "He's a hero to all the children," said the school's principal. John is a native of Pittsburgh, Pa.

BABINECZ'S COWBOYS RECORDS Opponents' Fumble Recoveries Year No. Yds. Avg. Long TD 1972 I 0 0.0 0 0



Benny Barnes • 31

CORNERBACK • STANFORD • 2nd YEAR HT: 6-1 • WT: 190 • BORN: 3/3/51 • (FA FOR '72)

PRO: Barnes was the lone free agent to make the squad in 1972, and he showed signs that he might follow in the footsteps of other non-draftees who have contributed to the Cow-

boys cause over the years. "He's fundamentally sound," says Tom Landry. "He has good reactions and good foot action and this would indicate he might be a player. We have confidence in him."

COLLEGE: Benny played for Stanford's two Rose Bowl winners, starting 24 consecutive games for the Indians under current Denver Broncos Coach John Ralston. He was a free safety in college, earning All-Coast honors.

PERSONAL: A native of Lufkin, Tex., Benny and his wife Joyce returned to Stanford during the off-season where he completed work on his degree in history and assisted in spring football practice.

Marv Bateman • 81

PUNTER • UTAH • 2nd YEAR HT: 6-4 • WT: 213 • BORN: 4/5/50 • (D-3 FOR '72)

PRO: Bateman's rookie year was something of a disappointment as he averaged just 38.2 yards a punt. A sprained ankle in the second game of the season slowed his progress, how-

ever, and Tom Landry remained optimistic about Marv's future. "He has fine potential," said Landry, "the potential to lead the league. His average was poor last year, but few of his punts were returned and he did a good job in effective field position."

COLLEGE: Marv led the nation in punting in both 1970 and 1971, averaging 48.1 as a Utah senior.

PERSONAL: Marv married the former Sharman Weed during the off-season, He's a native of Salt Lake City.

		TS REC	CORD	S
No.	Yds.	Avg.		Blk.
51	1949	38.2	61	0
		Punting No. Yds.	Punting No. Yds. Avg.	No. Yds. Avg. Long

Larry Cole • 63

DEFENSIVE END • HAWAII • 6th YEAR HT: 6-4 • WT: 250 • BORN: 11/15/46 • (D-16 FOR '68)

PRO: The 1972 season was the most frustrating of Cole's pro career, both from a team and personal standpoint. He suffered a knee injury in the fourth game of the year, against

Pittsburgh, and didn't return to the starting lineup until game No. 12, at St. Louis. "It's a terribly long season when you're not contributing anything," says Larry. "I had never sat on the bench in my life and I don't want to again. I want to be out there." The Cowboys want him out there, too. Says Tom Landry, "Larry Cole is just a real consistent performer, solid as a rock. He does things well every game and constantly gives us great effort." Cole came to the Cowboys as a 16th-round draft choice in 1968 and suddenly found himself in the starting lineup when Willie Townes was injured. Except for last season's injury-enforced idleness, Larry has been there ever since. While noted for his steady play, Cole has scored three touchdowns — all against the Washington Redskins. "He's probably the most underrated defensive lineman in the game," says Redskins guard John Wilbur.

COLLEGE: Larry was spotted by the Cowboys at the University of Hawaii, where he transferred after first attending the Air Force Academy. Perhaps encouraged by their success with Cole, the Cowboys drafted two more Hawaii players (Golden Richards and John Conley) in 1973.





PERSONAL: Larry, his wife Linda and their children, Michael Anthony (11/3/70) and Christina (3/18/73), live in the Dallas suburb of Bedford where he has a commercial real estate business, Nekom, Inc. Larry barely lost in the race for a Bedford City Council post last spring. He is a native of Granite Falls, Minn.

COLE'S COWBOYS RECORDS

Pass Interceptions						Opponents' Fumble Recoveries						
Year	No.	Yds.		Long	TD	Year	No.	Yds.	Avg.	Long	TD	
1968	. 1	5	5.0	5	1	1968	. 2	21	10.5	21	1	
1969	. i	41-	41.0	41	1	1969	. 2	7	3.5	7	0	
TOTALS	2	46	23.0	41	2	1971	. 4	20	5.0	20	0	
	-					1972	. 1	0	0.0	0	0	
						TOTALS	9	48	53	21	1	



Ralph Coleman • 86

LINEBACKER • NORTH CAROLINA A&T • 2nd YEAR HT: 6-4 • WT: 216 • BORN: 8/31/50 • (D-8 FOR '72)

PRO: Coleman was activated for only one game in 1972, but the Cowboys listed seven line-backers on their roster including four veterans.

"He has great physical potential," says Tom Landry. "We haven't seen him as much as we'd like, but he's big and explosive. He shows promise."

COLLEGE: Ralph, with great speed and agility, was a standout at North Carolina A&T. His coach was Hornsby Howell, who assists the Cowboys in training camp each summer.

PERSONAL: Ralph lived in his hometown of Spartanburg, S. C., during the off-season.



Jack Concannon • 18

QUARTERBACK • BOSTON COLLEGE • 9th YEAR HT: 6-3 • WT: 200 • BORN: 2/25/43 • (D-2 FOR '64)

PRO: Concannon signed with the Cowboys as a free agent prior to the 1972 season after playing out his option with the Chicago Bears and missing training camp. Just as he was reaching

the point at which he was ready to join the active roster, he broke his thumb playing paddleball at the Cowboys' practice field. By the time Jack recovered from that, Roger Staubach had been activated and Concannon spent the rest of the year on the future list. In evaluating the 1973 quarterback situation, Tom Landry said, "In the past we thought Jack was a good quarterback. If he can regain the edge he once had, he could become a factor in our plans."

COLLEGE: Jack was a strong runner as well as passer at Boston College before being drafted No. 2 by the Philadelphia Eagles in 1964.

PERSONAL: Jack and his wife Virginia live in Riverwood, Ill., a suburb of Chicago, with children Jack III (11/14/65), Christa Lynne (10/25/67), Kelly Lynne (8/18/70) and Kara Lynne (12/26/72). Jack was born in Southbridge, Mass., and played high school sports at Cambridge, Mass.

	C	DNCA	NNON	'S PHILA	DELPH	IA REC	ORDS		
Year 1964	A tt . 23	c	omp. 12	Passin Yds. 199	g	Avg. 52.2	Int I	Avg. Gn. 8.7	TD 2
1965	29		12	176		41.4	3	6.1	1
1966	51		21	262		41.2	4	5.1	1
TOTALS	103		45	637		43.7	8	6.2	4
Rec	eiving						Punt I	Returns .	
	Yds.		Long	TD	Year			rds. Avg. Lon	a TD
1966 1	7	7.0	7	0	1966			3 1.5 3	0
1700		1.0	×.	Rushin		**********	4	5 1.5 5	0.000
Year			No		Yds.		A	Long	TD
1964					134		Avg.	29	
							8.4		
					104		11.6	38	2
1966					195		7.8	29	23
TOTALS					433	111072435	8.7	38	3
		CON	CANNO	DN'S CHI Passin		RECO	RDS		
Year	Att.	c	omp.	Yds.	9	Avg.	Int	Avg. Gn.	TD
1967	186		92	1260		49.5	14	6.8	6
1968	143		71	715		49.7	9	5.0	5
1969	160		87	783		54.4	8	4.9	4
	385		194	2130			18	5.5	16
1071						50.4		4.3	Ő
	77		42	334		54.5	3	5.5	31
TOTALS	951		486	5222		51.1	52	5.5	27.5
TOTALS	054		531	5859		50.4	60	5.6	35
	001			Rushin	a	50.4			
Year			No		Yds.		Avg.	Long	TD
1010					279		4.2	31	3
					104		3.7	16	2
								30	î
1969					62		2.8	16	2
1970			42		136		3.2		ó
1971			5		5		1.0	2	0
TOTALS					586		3.6	31	8
CAREER									
TOTALS					1019		4.8	38	11





Dave Edwards • 52

LINEBACKER • AUBURN • 11th YEAR HT: 6-1 • WT: 225 • BORN: 12/14/39 • (FA FOR '62)

PRO: One of the Cowboys' toughest losses in 1972 was a 24-20 setback at Washington in the sixth game of the season, spearheaded by the Redskins' great running back Larry Brown. After-

wards, Tom Landry said: "The only difference between Dave Edwards and Larry Brown was that Dave didn't have the ball under his arm. If he had, he might have won the game for us. Dave was the best football player on the field." Linebackers Coach Jerry Tubbs says, "The thing about Dave is that I don't remember his playing a bad game in a big game. He's a winner." After the Washington game Tubbs tried to explain just how well Edwards had played. "The way I grade it," said Jerry, "if a linebacker gets a plus-3 or 4 he's had an above-average game. If he gets a zero, he's done an adequate job. Dave got a plus-9, better than any linebacker I've ever had." Edwards, the Cowboys' strongside linebacker, spends much of his workday battling opposing tight ends and seldom can be found in the spotlight. "Since I've never been in it, I don't miss it," Dave says. "I get along pretty well the way I am."

COLLEGE: Dave was an All-Southeastern Conference end at Auburn, but no pro team drafted him and he became one of the first of the Cowboys' free agent "finds."

PERSONAL: Dave was born in Columbia, Ala., grew up in Abbeville, Ala., and now lives in Dallas. He and his wife Gail have two sons, Chris (4/11/69) and Michael (10/6/70). Dave is proprietor of a new restaurant-lounge in north Dallas called The Handlebar.

Opponer	ts' Fu	mble	Recov	eries			Pass In	tercep	tions		
Year		Yds.		Long	TD	Year	No.	Yds.	Avg.	Long	TD
1963	1	0	0.0	0	0	1963	1	17	17.0	17	0
1965	2	õ	0.0	Ō	0	1964		1	1.0	1	0
1966	2	23	11.5	19	Ō	1965	2	0	0.0	0	0
1967	3	0	0.0	0	Ő	1966		12	12.0	12	0
1971	2	5	2.5	5	0	1967	3	34	11.3	26	- 1
1972	î.	ıõ	10.0	10	ŏ	1969	1	0	0.0	0	0
TOTALS	с ні –	38	3.5	19	õ	1970	. 2	2	1.0	2	0
IOTALS		50	515			1971	2	0	0.0	0	0
						TOTALS	13	66	5.1	26	Ĩ

	Field	Goal	Attemp	t Retu	rns	0.000
Year		No.	Yds.	Avg.	Long	TD
1965		1	0	0.0	0	0



John Fitzgerald • 62

CENTER • BOSTON COLLEGE • 3rd YEAR HT: 6-5 • WT: 250 • BORN: 4/14/48 • (D-4 FOR '70)

PRO: Fitz was expected to make a run at the starting center job in 1973 after two seasons of backup duty at both center and guard. "This is the year Fitzgerald could make a serious chal-

the year Fitzgerald could make a serious challenge for a starting assignment," said Tom Landry in a pre-season look at the team. "He'll be challenging Manders." Fitzgerald spent a year on the Cowboys' taxi squad after being drafted fourth in 1970. Hard work, including diligence in the Dallas off-season conditioning program, has put him in a position to bid for a spot on the offensive line Landry calls "the equal of any in football."

COLLEGE: Fitzgerald played tackle at Boston College, an alma mater he shares with Defensive Coordinator Ernie Stautner, running back Bill Thomas and quarterback Jack Concannon.

PERSONAL: John, his wife Sue and their son Brendon (1/25/73) live in Dallas. He's a native of Southbridge, Mass.

Toni Fritsch • 15

KICKER • VIENNA, AUSTRIA • 3rd YEAR HT: 5-7 • WT: 185 • BORN: 7/10/45 • (FA FOR '71)

PRO: Fritsch set Dallas records for field goals (21) and longest field goal (54 yards) in 1972, but Tom Landry is convinced the stocky Austrian has his best days ahead. "Before he's

through," says Landry, "Fritsch will rank with the best kickers in the league. He has power and accuracy and he's a competitor. He's been in pro sports a long time and conducts himself like a pro. He doesn't let the misses bother him." The highlight of Toni's year came in the Divisional Playoff at San Francisco when his tricky, rightfoot-behind-left-foot onside kick set up the winning touchdown. He says, "Every time I am on the field I say, 'I am the best.' You cannot make every kick, but you must believe you can. If you don't think so, better you should stay home." In 16 NFL regular season games (two in 1971 before an injury sidelined him, and all 14 last year), Fritsch is 38-for-38 on extra points and 15-for-15 on field goals from the 30-yard line and closer.

PERSONAL: Toni starred on the Austrian National and Rapid soccer teams for eight years before a Cowboy scouting delegation signed him in Vienna in the spring of 1971. That summer, he kicked in the first American football game he had seen. Toni, his wife Sonja





and their children Hans (9/11/65) and Melissa Alexandra (6/15/72) live in Dallas. He makes frequent trips to Europe to purchase antiques for his importing and auctioning business.

FRITSCH'S COWBOYS RECORDS

		scoring		
Year	TD	PAT	FG	PTS
1971	0	2-2	5-8	17
1972	0	36-36	21-36	99
TOTALS	0	38-38	26-44	116



Jean Fugett • 84

TIGHT END • AMHERST • 2nd YEAR HT: 6-3 • WT: 219 • BORN: 12/16/51 • (D-13 FOR '72)

PRO: Fugett (pronounced FEW-get) was the most pleasant surprise of the 1972 season for the Cowboys. He was only 20 when he reported to camp, a 13th-round draft choice with

a small college background. He ended up alternating with Mike Ditka as one of the Cowboys' two regular tight ends. "He may be young," says Tom Landry, "but he's very smart. He's got good size and speed and he catches the ball. He's got all the traits we feel can make him an outstanding tight end."

COLLEGE: Jean led Amherst in receiving and scoring as a senior in 1971, catching 39 passes for 635 yards and nine touchdowns and earning Little All-America honors.

PERSONAL: Jean and his wife Anne live in Dallas. He's a native of Baltimore who worked summers during college in the editorial offices of the Baltimore Sun. FUGETT'S COWBOYS RECORDS

Rushing Receiving Year Year Yds. Avg. Long Avg. Long TD No. TD No. Yds. 1972 3 2 0.7 0 1972 7 94 13.4 29 **Kickoff Returns Opponents' Fumble Recoveries** No. Yds. Avg. Long TD Year Year No. Yds. Avg. Long TD 1972 1 0 0.0 1972 1 0 0.0 n



Walt Garrison • 32

RUNNING BACK • OKLAHOMA STATE • 8th YEAR HT: 6-0 • WT: 205 • BORN: 7/23/44 • (D-5 FOR '66)

PRO: Garrison had his best all-around year in 1972, totaling 1,174 yards rushing and receiving and scoring 10 touchdowns. He's the Cowboys' No. 3 all-time rusher (behind Don Perkins



boys this intertainer terms (No. 8 all-time receiver. Walt had his normal quota of injuries in '72, but as usual they didn't keep him out of the lineup. One was a 16-stitch cut in a finger received while pursuing his favorite hobby, whittling. "Walt's the kind of a guy who never shows up on the injury report," says Tom Landry, "no matter how bad he's hurting." Garrison played in his first Pro Bowl in January, just a few days after suffering a gash in his face while bulldogging a steer. Garrison underplays his toughness with a wry sense of country humor that keeps the Cowboys loose. Examples? After a deep leg bruise in '71: "Let's see, if I was standing on a map of the United States, facing Canada, then it would be on the north side of my east leg." Recalling the 1966 College All-Star Game: "The Packers beat us like a borrowed mule." After a tiring practice: "I'm so low I could crawl under a snakes' belly with a top hat on." Describing a touchdown pass play: "The linebacker was supposed to cover me but slipped down. It ain't hard for me to outrun a guy on the ground."

COLLEGE: A two-time All-Big Eight choice at Oklahoma State, Walt played in the East-West, Senior Bowl and College All-Star games. Part of his bonus for signing with the Cowboys was a horse trailer.

PERSONAL: Walt rides the professional rodeo circuit in the off-season, bulldogging steers. "Me being a football player doesn't mean a thing to rodeo people," he says. "Rodeo people only want to know what steer you've drawn, or what time you're riding. It's the only sport with no doctor, no trainer, no lawyer. You put your money up and that's it." Walt, his wife Pam and son Phillip Martin (6/5/69) live in Dallas. He's a native of Lewisville, Tex.

				GAR	RISOR	15 00	WBOTS RECO	RDS				
		Re	ceiving					R	ushing			
Year			Yds.		Long	TD	Year	No.	Yds.	Avg.	Long	TD
1966		2	18	9.0	17	0	1966	16	62	3.9	13	1
1967		2	17	8.5	14	0	1967	24	146	6.1	26	0
1968		7	111	15.9	53	0	1968	45	271	6.0	26	5
1969		13	131	10.1	25	0	1969	176	818	4.6	21	2
1970		21	205	9.8	36	2	1970		507	4.0	18	3
1971		40	396	9.9	36	1	1971	127	429	3.4	34	1
1972		37	390	10.5	26	3	1972	167	784	4.7	41	7
TOTA	LS	22	1268	10.4	53	6	TOTALS		3017	4.4	41	19
						Kickoff	Returns					
Year	N	lo.	Yds.	Avg.	Long	TD	1969	1	2	2.0	2	0
1966		20	445	22.3	35	0	TOTALS	41	813	19.8	36	0
1967		20	366	18.3	36	0	2012/2020/2020 1933					



Cornell Green • 34

SAFETY • UTAH STATE • 12th YEAR HT: 6-3 • WT: 208 • BORN: 2/10/40 • (FA FOR '62)

PRO: With the retirement last spring of George Andrie and Chuck Howley, Green became No. 2 in seniority among the Cowboys. Only Bob Lilly, whose career began in 1961, has been

around longer than Cornell. And like Lilly, Green has never missed a game, playing in 154 in a row through his first 11 seasons. Cornell's story serves as an inspiration to young players coming into the league without a mountain of press clippings. He was a basketball player at Utah State, and the Cowboys signed him as a free agent with no assurance that he had football ability. Within five seasons, Green was an All-Pro cornerback. In 1970 he switched to strong safety and played in the last two Pro Bowls at that position. "Cornell is solid at strong safety," says Tom Landry. "He has a little age on him, but at that particular position it is more know-how and experience than anything else. He can continue to play the position well." Green intercepted two passes in 1972 to run his career total to 32, second only to Mel Renfro in Dallas history.

COLLEGE: Cornell averaged more than 20 points a game in his three varsity seasons at Utah State and was an All-American as a sophomore in 1960. He was a three-time All-Skyline Conference selection.

PERSONAL: Cornell was born in Oklahoma City and raised in Richmond, Calif., where he was an all-star football fullback and basketball player in high school. For the past three years he spent the off-season working in the Cowboys' scouting department. One of his four brothers, Pumpsie, was a major league baseball player. Cornell, his wife Betty and their sons Randy (9/11/62) and Ronnie (3/7/67) live in Dallas.

	Pas	s In	tercep	tions			Opponents	' Fı	mble	Recov	eries	
Year		No.	Yds.	Avg.	Long	TD		lo.				TD
1963		7	211	30.1	55	0	1963	1	20	20.0	20	1
1965		3	49	16.3	43	0	1965	2	9	4.5	5	1
1966		4	88	22.0	41	- U -	1966	1	0	0.0	0	0
1967		7	52	7.4	28	0	1970	1	0	0.0	0	0
1968		4	74	18.5	55	1	TOTALS	5	29	5.8	20	2
1969		2	0	0.0	0	0	Kic	kof	f Retu	rns		
1970		1	59	59.0	59	0	Year N	lo.	Yds.	Avg.	Long	TD
1971		2	16	8.0	12	0	1969	2	0	0.0	0	0
1972		2	1	0.5	1	0	1971	ĩ	0	0.0	0	0
TOTA	LS	32	550	17.2	59	2	TOTALS	3	0	0.0	0	0

GREEN'S COWBOYS RECORDS

Bill Gregory • 77

DEF. END-DEF. TACKLE • WISCONSIN • 3rd YEAR HT: 6-5 • WT: 255 • BORN: 2/14/49 • (D-3 FOR '71)

PRO: Gregory continued to develop in 1972, his sophomore season, so much so that he was expected to bid for a starting job in '73. "Gregory is a young player who has really come on,"

said Tom Landry. "He is outstanding in hustle and effort and he could challenge on the outside, although he's been basically a tackle up to now. He can play either position." Defensive Coordinator Ernie Stautner says Gregory is "a great competitor. I don't have a harder worker or a more dedicated player." Bill made his first big impression when, as a rookie, he stepped in for the ailing Jethro Pugh in the Cowboys' World Championship drive.

COLLEGE: Captain of the Wisconsin football team for two seasons, Bill was an All-Big Ten selection as a senior in 1970.

PERSONAL: Bill was born in Galveston, Tex., grew up in Le-Marque, Tex., and now lives in Dallas with his wife Bonnie and their son William Penn III (3/3/73).

Cliff Harris • 43

SAFETY • OUACHITA BAPTIST • 4th YEAR HT: 6-0 • WT: 184 • BORN: 11/12/48 • (FA FOR '70)

PRO: For the second year in a row, Harris led the Cowboys in kickoff and punt returns while also seeing full-time duty at free safety. "Cliff continues to improve," says Tom Landry.

"He's a great hitter and a tremendous ball hawk. The result is a lot of big plays." Despite coming to the Cowboys as a free agent, Harris has been a starter from the beginning of his career, interrupted only by a military obligation that limited his playing time the second half of his rookie season. His free-wheeling style results in some mighty collisions, especially when he's running back kickoffs. "I aim at something on the other end of the field," says Cliff, "like a flag or a red cushion in the end zone seats, and set my course for it. Of course, the blocking is the main thing. If I don't get it, I'm easy raw meat." Says Landry, "He just plays at one speed, and that's full speed."

COLLEGE: Cliff played football at little Ouachita (WASH-etaw) Baptist College in Arkadelphia, Ark., and was overlooked in the 1970 collegiate draft. The Cowboys saw him in two game films and signed him as a free agent.







PERSONAL: A native of Fayetteville, Ark., Cliff and his wife Linda make their home in Dallas. He was one of several NFL players to make a State Department-sponsored tour of military bases and hospitals in Thailand following the 1972 season.

		н	ARRIS	' COV	VBOYS RECORDS	
Pass I	ntercep	tions			Opponents' Fumble Recoveries	
Year No.	Yds.	Avg.	Long	TD		TD
1970 2	66	33.0	60	0	1970	0
1971 2	0	0.0	0	0	1971	0
1972 3	40	13.3	23	0	1972 2 13 6.5 13	0
TOTALS 7	106	15.1	60	0	TOTALS	0
Kicko	ff Retu	Irns			Punt Returns	
Year No.	Yds.	Avg.	Long	TD	Year No. Yds. Avg. Long 1	TD
1970 1	22	22.0	22	0	1971 17 129 7.6 35	0
1971 29	823	28.4	77	0	1972 19 78 4.1 21	0
1972 26	615	23.7	44	0	TOTALS	0
TOTALS 56	1460	26.1	77	0		



22

Bob Hayes • 22

WIDE RECEIVER • FLORIDA A&M • 9th YEAR HT: 5-11 • WT: 185 • BORN: 12/20/42 • (D-7, Future, '63)

PRO: Hayes had never experienced anything like it as an athlete. The 1972 season is one he would just as soon forget. For the first time in his pro career, Bob caught no touchdown passes.

In seven previous seasons he had caught fewer than 10 only twice. "Bobby had his best training camp ever for us last year," says Tom Landry. "But toward the latter part he pulled a muscle and it continued to bother him for a few weeks. I think he lost his confidence after he dropped a couple of deep passes, and he just never did recover." Alternating with Ron Sellers, Hayes caught only 15 passes all year, by far the lowest total of his career. Landry is confident that Hayes, the Cowboys' all-time leading receiver, punt returner and scorer, will bounce back. "Hayes has been a great asset to us in the past and I don't think there's any question he'll be back," the coach said. "He was in a slump, but he'll come back and play well for us."

COLLEGE: Bob was a running back at Florida A&M, but gained his greatest fame with his track exploits. He ran the 100 in 9.1, a record that's never been beaten, and won two gold medals in the 1964 Olympics at Tokyo.

PERSONAL: Bob set out to prove, following the 1972 season, that he had lost none of his speed. Running in special 40-yard match races on the pro track circuit, he won 15 of 16 against other NFL speedsters. Included was a 4.3 clocking when he nipped Mel Gray of the Cardinals in St. Louis. His lone loss was to Cliff Branch of the Oakland Raiders when he ran a 4.8 the day after a heavy weightlifting session in Dallas. He was consistently in the 4.4-4.5 range. Bob and his wife Altamease live in Dallas with their daughter Adrienne LaRori (12/31/68). Bob was born in Jacksonville, Fla., and is associated with Consolidated Wig Corporation in Dallas. HAYES' COWBOYS RECORDS

	R	ushing						ceiving		1	
Year			Avg.	Long	TD	Year	No.	Yds.		Long	TD
1965	4		-2.0	11	1	1965	. 46	1003	21.8	82	12
1966		-1	-0.2	-1	0	1966	. 64	1232	19.3	95	13
10/0		2	0.5	6	0	1967	40	998	20.4	64	10
10/0	4	17	4.3	6	õ	1968	F 2	909	17.2	54	10
1070		34	8.5	13	ĭ	1969	40	746	18.7	67	4
1071	-	18	6.0	iĭ	ò	1970		889	26.1	89	10
		8	4.0		ő	1971		840	24.0	85	8
1972 TOTALS		70	2.7	13	2	1972	15	200	13.3	29	0
IUTALS				13	-	TOTALS		6817	20.3	95	67
Year	Punt No.	Yds.		Long	TD	TOTALS	Kicko	ff Retu		101204	
			AVG.	Long	10					1	TD
				47		Vone	No	Yds	Ava.	Long	
1965	12	153	12.8	47	0	Year		Yds.		Long	0
1965	12 17	153	12.8	18	0	1965	No. 17	450	26.5	66	0
1965 1966 1967	12 17 24	153 106 276	12.8 6.2 11.5	18	0	1965	17	450 17	26.5	66 17	000
1965 1966 1967 1968	12 17 24 15	153 106 276 312	12.8 6.2 11.5 20.8	18 69 90	0	1965 1967 1968	17	450 17 20	26.5 17.0 20.0	66 17 20	0000
1965 1966 1967 1968 1969	12 17 24 15 18	153 106 276 312 179	12.8 6.2 11.5 20.8 9.9	18 69 90 50	0 0 1 2 0	1965 1967 1968 1969	17	450 17 20 80	26.5 17.0 20.0 26.7	66 17 20 46	00000
1965 1966 1967 1968 1969	12 17 24 15 18	153 106 276 312	12.8 6.2 11.5 20.8 9.9 7.7	18 69 90 50 34	0 0 1 2 0 0	1965 1967 1968 1969 1971	17 	450 17 20 80 14	26.5 17.0 20.0 26.7 14.0	66 17 20 46 14	00000
1965 1966 1967 1968 1969 1970	12 17 24 15 18 15	153 106 276 312 179	12.8 6.2 11.5 20.8 9.9	18 69 90 50	0 0 1 2 0 0 0	1965 1967 1968 1969 1971 TOTALS	17 1 3 1 23	450 17 20 80 14 581	26.5 17.0 20.0 26.7 14.0 25.3	66 17 20 46 14 66	0000000
1965 1966 1967 1968 1969 1970 1971	12 17 24 15 18 15 15	153 106 276 312 179 116 5	12.8 6.2 11.5 20.8 9.9 7.7	18 69 90 50 34	0 1 2 0 0 3	1965 1967 1968 1969 1971	17 1 3 1 23	450 17 20 80 14 581 umble	26.5 17.0 20.0 26.7 14.0 25.3 Recov	66 17 20 46 14 66 reries	000000
1965 1966 1967 1968 1969 1970 1971	12 17 24 15 18 15	153 106 276 312 179 116 5	12.8 6.2 11.5 20.8 9.9 7.7 5.0	18 69 90 50 34 5	0 0 1 2 0 0 0 3	1965 1967 1968 1969 1971 TOTALS	17 1 3 1 23	450 17 20 80 14 581	26.5 17.0 20.0 26.7 14.0 25.3 Recov	66 17 20 46 14 66	0 0 0 0 0 0 0 0 0 0 0 0 0 0 0 0 0 0 0





Calvin Hill • 35

RUNNING BACK • YALE • 5th YEAR HT: 6-4 • WT: 227 • BORN: 1/2/47 • (D-1 FOR '69)

PRO: Ever since Hill was named 1969 Rookie of the Year, Dallas fans wondered what he could accomplish if he had a full season free of injury. They found out in 1972 when Calvin became the

Cowboys' first 1,000-yard rusher, gaining 1,036 yards on a record 245 carries. He also led the team in receiving, with 43 catches, totaled nine touchdowns and threw a 55-yard touchdown pass. "I'm less prone to run over people now," says the big Ivy Leaguer. "If I can get around them, I don't try to run over them any more." As a result, Calvin for the first time was able to play all 14 games and the statistics speak for themselves. "I don't see any reason why Calvin shouldn't gain 1,000 yards again," said Tom Landry. "He's the key to our future as far as the running back situation is concerned." Despite a series of injuries that cut his playing time in half in 1970 and 1971 (and caused him to miss the last three games of his rookie season), Hill ranks as the Cowboys' No. 2 all-time rusher. Calvin turning the corner is an awesome sight. "He's so big and fast," says Landry, "sometimes it looks like he's stopped and he'll fall another four or five yards."

COLLEGE: Calvin accounted for more than 2,600 yards total offense at Yale as his three varsity teams had records of 4-5, 8-1 and 8-0-1. In track, he had a long jump of $25-1\frac{1}{2}$ and a triple jump of $51-5\frac{1}{4}$.

PERSONAL: Calvin is 1973 National Sports Chairman for the National Association for Retarded Children and spent much of the off-season in work for that cause. Calvin, his schoolteacher wife Janet and son Grant Henry (10/5/72) live in Dallas. Grant Henry was born the week of the Pittsburgh game, and Calvin celebrated with a touchdown run, a 55-yard scoring pass and 108 yards rushing in a 17-13 Dallas victory.

HILL'S COWBOYS RECORDS

	Rus	hing					Ree	eiving			
Year	No.	Yds.	Avg.	Long	TD	Year	No.	Yds.	Avg.	Long	TD
1969	.204 9	42	4.6	55	8	1969	20	232	11.6	28	0
1970	.153 5	577	3.8	20	4	1970	13	95	7.3	21	õ
1971	.106 4	168	4.4	17	8	1971		244	12.8	27	3
1972	.245 10	36	4.2	26	6	1972	43	364	8.5	33	3
TOTALS	.708 30	23	4.3	55	26	TOTALS	95	935	9.8	33	6
Service and service	Kickoff	Retu	rns			Орро	nents' F	umble	Recov	eries	- C
Year	No.	Yds.	Avg.	Long	TD	Year	No.	Yds.	Avg.	Long	TD
1969	. 4 1	25	31.3	46	0	1972	1	0	0.0	0	0
					Passi	ng					
Year	A	H.	Com	p.	Yds.	Pct.	In	F	Avg.	Gn.	TD
1969		3	2223	3	137	100.0	0		45.7		2
1970		4		1	12	25.0	õ		3.0		õ
1971		1	- 1	ò	Ō	0.0	ĩ		0.0		ŏ
1972		3		1	55	33.3	Ó		18.3		ĩ
TOTALS		11		5	204	45.5	Ĩ		18.5		3

Lee Roy Jordan • 55

LINEBACKER • ALABAMA • 11th YEAR HT: 6-1 • WT: 221 • BORN: 4/27/41 • (D-1 FOR '63)

PRO: While the Cowboys had an inconsistent season in 1972, Jordan remained a force to which the defense would respond. "He's the best I've ever seen at getting people fired up," says de-

fensive end Larry Cole. Lee Roy's contributions were not limited to the emotional side of the game. "I don't think Lee Roy has ever played better for us," said Tom Landry after the season. "He gave leadership and he was outstanding." Jordan makes up for his lack of great size with the experience of 10 years in the NFL and an extremely aggressive style of play. "I'm not a mean player," he says. "I like to think I'm aggressive. If I take a fair shot at a man it reflects my dedication. I try to hit him as hard as I can because he would do the same to me. That's what this game is about — hitting."

COLLEGE: Named the nation's outstanding lineman his senior year at Alabama, Lee Roy capped his All-America season by making 31 tackles against Oklahoma in the 1963 Orange Bowl. "If he stays in bounds," said Paul Bryant, "Lee Roy will get him."

PERSONAL: Lee Roy, his wife Biddy and sons David (12/8/65), Patrick Lee (5/23/68) and Christopher (5/5/73) live in Dallas. Lee Roy is associated with the real estate firm of Claude R. McClennahan, Inc. He's a native of Excel, Ala., and played fullback in high school.

IORDAN'S COWBOYS RECORDS

	Pa	ss In	tercep	tions				ponents' F	umble	Recov		
Year	1.00		Yds.	Ava.	Long	TD	Year	No.	Yds.	Avg.	Long	TD
1963		3	41	13.7	23	0	1963	I	0	0.0	0	0
1964	***************	ĩ	3	3.0	3	0	1964	I	0	0.0	0	0
1966		i.	49	49.0	49	1	1966		28	28.0	28	0
1967		3	85	28.3	40	1	1968	2	9	4.5	9	0
1968		ä	17	5.7	7	0	1969		0	0.0	0	0
1969		2	38	19.0	38	0	1970	I	0	0.0	0	0
1970	*************	ĩ	õ	0.0	0	0	1971		0	0.0	0	0
1971		2	34	17.0	23	0	1972		0	0.0	0	0
1972		2	18	9.0	12	0	TOTALS		37	3.1	28	0
TOTA	LS	18	285	15.8	49	2						

Mike Keller • 57

LINEBACKER • MICHIGAN • 2nd YEAR HT: 6-4 • WT: 221 • BORN: 12/13/49 • (D-3 FOR '72)

PRO: Keller was one of three rookie linebackers (along with John Babinecz and Ralph Coleman) who made the club in '72. "There was a lot of pressure on Mike because he played de-

fensive end in college," said Linebackers Coach Jerry Tubbs. "Now



that he's familiarized himself with his new position we hope to get a better idea of what he can do."

COLLEGE: Mike was a three-year regular at defensive end for Michigan, earning All-Big Ten honors his junior and senior seasons.

PERSONAL: Mike and Kathy Keller live in Dallas. He's a native of Chicago.



D. D. Lewis • 50

LINEBACKER • MISSISSIPPI STATE • 5th YEAR HT: 6-1 • WT: 225 • BORN: 10/16/45 • (D-6 FOR '68)

PRO: The retirement of All-Pro Chuck Howley late in May made D. D. the heir apparent to the starting weakside linebacker position. Tom Landry already had gone on record as saying

Lewis "could start for anybody." The long wait for a first string berth never seemed to bother D. D., who kept busy as captain of the Cowboys' special teams and always was ready to move in when a starter was injured. "I was one of 14 children," he recalls, "and the bigger ones ate first. Then, if we had company, all of us kids would just have to wait until the grownups finished eating. I know how to wait." Lewis, who was a punter in high school, was one of the players in Landry's "Kicking Karavan" in 1972 when regular punter Marv Bateman sprained an ankle. During a break in the punting tryouts, before it was learned that Bateman would be able to play, D. D. did some daydreaming. "What I would really like to do," he said, "is fake a punt and score from 60 yards out. Either that," he added, with that special teams glint in his eye, "or rough one of the guys rushing the punt."

COLLEGE: D. D. made All-Southeastern Conference twice at Mississippi State. As a senior, he was conference Defensive Player of the Year and an All-American, playing in the Senior Bowl, Blue-Gray and College All-Star games.

PERSONAL: D. D. explains his name by alluding again to his 13 brothers and sisters. "We were running out of names. It was either Dwight Douglas or go to numbers." D. D., his wife Margaret and daughter Christi (10/17/69) live in Dallas.

				EWIS'	COM	/BOYS	RECC	ORDS					
	Kicko	ff Ret	urns				0	ppone	nts' F	umble	Recov	eries	
Year	No.	Yds.	Avg.	Long	TD	89	Year	•••		Yds.			TD
1971		15	15.0	15	0		1971 .		2	0	0.0	0	0
				Po	iss In	tercep	tions						
			Year		No.	Yds.	Avg.	Long	TD				
			1971		. 1	0	0.0	0	0				
			1972		. 1	15	15.0	15	0				
			TOTAL	S	. 2	15	7.5	15	0				

Bob Lilly • 74

TEXAS CHRISTIAN DEFENSIVE TACKLE • . 13th YEAR HT: 6-5 • WT: 260 • BORN: 7/26/39 • (D-1 FOR '61)

PRO: Here is an excerpt from Blackie Sherrod's column in the Nov. 12, 1972, edition of the Dallas Times Herald. "Portrait of a Pro: Two plays remaining in Cowboy-Cardinal game. Cow-

boys had victory sacked. Gary Cuozzo rolled out, futile pass, meaningless play, yet Dallas defender charged through, pursued, made desperate diving tackle from behind as if it were game-deciding moment. Hurt knee on play, limped to sidelines, bent over in pain, hands on knees. Number on back: 74." Lilly played hurt throughout the '72 season, but he played. He ran his consecutive game streak to 168. "Bob Lilly, if he's on the field, is better than most," said Tom Landry. "When he's healthy, he's better than anybody." Said Lilly, reviewing the leg and back miseries that haunted him all season, "It was a struggle just to stay alive in there. The thing that really bothered me is that I felt I'd let down my teammates." Bob spent the off-season regaining his health, and looked ready to make his 13th NFL campaign a big one. "What hell he creates," says St. Louis tackle Bob Reynolds. "He forces the running back to go the other way. He may not make the tackle, but he makes the play." Guard Tom Luken of Philadelphia, after meeting Lilly in his first pro game, said: "I learned more today than in nine years of high school and college football. He's everything they say he is." Landry sums it up. "There won't be another Bob Lilly in my time. You're observing a man who will become a legend."

COLLEGE: Bob was an All-American and two-time All-Southwest Conference selection at Texas Christian. He was the first player drafted by the Cowboys, since they did not participate in the 1960 college selections.

PERSONAL: Bob and his wife Ann live in Dallas, where he is active in several businesses including Bob Lilly's Other Place, a new club near Love Field. Bob was born in Throckmorton, Tex., and lived there until his family moved to Pendleton, Ore., for his senior year in high school. He was an Oregon All-Stater in football and basketball. Bob's children are Bob Jr. (7/19/62), Katharine (4/22/64) and Christienne (7/21/65).

LILLY'S COWBOYS RECORDS

	Opponents	' E	umble	Recov	eries			Pass In	tercep		
Year				Avg.		TD	Year	No.	Yds.	Avg. Lon	g TD
1961		1	0	0.0	0	0	1965		17	17.0 17	- L
1962		î.	õ	0.0	0	0					
1963		1	42	42.0	42	1					
1964		3	4	1.3	4	0					
1965		2	41	20.5	41	0					
1966		1	0	0.0	0	0					
1968		1	0	0.0	0	0					
1969		2	9	4.5	9	1					
1971		Ĩ.	7	7.0	7	1					
TOT	ALS	13	103	7.9	42	3					





Dave Manders • 51

CENTER • MICHIGAN STATE • 9th YEAR HT: 6-2 • WT: 250 • BORN: 2/20/41 • (FA FOR '62)

PRO: Determination is the word that best describes Manders, a free agent signed in 1962 who played two years of semi-pro football before joining the Cowboys in 1964. Since then he's

overcome a knee injury that caused him to miss all of the 1967 season and spend most of '68 and '69 on the bench. "Manders is a great leader and excellent competitor," says Tom Landry. "He gives 100 per cent in everything he does. He's particularly good centering for punts and field goals. He's simply a valuable part of the team." Manders, like most centers, is able to look at his relative anonymity with a sense of humor. "Somebody once asked my wife who played center for the Dallas Cowboys," he says. "She came and asked me."

COLLEGE: Manders won honorable mention All-America recognition as a senior at Michigan State.

PERSONAL: Dave lives in Dallas with his wife Betty and their children Mark (10/18/62), Mike (6/18/65) and Catherine Elizabeth (10/3/69). He is an account executive for Radio Station KBOX. Dave was born in Milwaukee.



Mike Montgomery • 23

RUNNING BACK-WIDE RECEIVER • KANSAS ST. • 3rd YEAR HT: 6-2 • WT: 210 • BORN: 7/10/49 • (D-3 FOR '71)

PRO: Montgomery was to be tried at wide receiver in 1973 training camp, a new position for him in the pros but one at which he saw some action in college. "Mike is an excellent football

player," said Tom Landry. "We're going to do everything we can to get him in the lineup more often." A backup running back in '72 (after coming from San Diego in the Duane Thomas trade), Montgomery still scored three touchdowns to rank fourth on the club in that department. "He's a good runner, receiver and passer," says Landry. "He's going to be a valuable player for us."

COLLEGE: Mike gained more than 1,500 yards rushing and receiving in two seasons at Kansas State, playing in the North-South and Hula Bowl games after his senior year.

PERSONAL: Mike, born in Wichita Falls, Tex., completed work on his bachelor's degree at North Texas State University in the offseason.

MONTGOMERY'S SAN DIEGO RECORDS RushIng Receiving Year No. Yds. Avg. Long TD Year No. Yds. Avg. Long TD 1971 60 226 3.6 26 1 1971 28 371 13.3 36 2 Passing Yds. Pct. Int. Avg. Gn. JD 80 50.0 0 13.3 1 Att. Year Comp. Yds. 3 80 MONTGOMERY'S COWBOYS RECORDS Receiving No. Yds. Avg. Long TD 8 |3| |6.4 46 | Rushing No. Yds. Avg. Long TD 35 81 2.3 10 1 Year 1972 CAREER Year 1972 CAREER TOTALS 95 307 3.2 26 2 3 Passing Yds. Pct. Int. Avg. Gn. TD 0 10.3 0 Year Att. Comp. Yds. 1972 CAR

CAR	EER TOTALS	3 9	4		31	33.3 44.0	0		10.3		0
Year		ff Retu Yds.		Long	TD	Opp Year	onents' F No.	Yds.	Recov Avg.	eries Long	TD
1972	1	15	15.0	15	0	1972	1	54	54.0	54	I





Craig Morton • 14

QUARTERBACK • CALIFORNIA • 9th YEAR HT: 6-4 • WT: 214 • BORN: 2/5/43 • (D-1 FOR '65)

PRO: In 1972, Morton once again came through when the Cowboys needed him desperately. Roger Staubach's shoulder injury early in the pre-season thrust Craig back into the spotlight

and he responded like a pro. His 185 completions broke Don Meredith's club record. "Craig played better than he ever had for us," said Tom Landry. "He's a more mature quarterback than he's ever been. He knows what he wants to do and he does it. Without Morton we would not have been close to the playoffs. We would have been completely out of contention." For the second time in three years, Craig was voted Most Popular Cowboy by the fans. And for the first time since early in the 1969 campaign his passing arm, which underwent surgery following the '69 and '70 seasons, was as strong as it was when the Cowboys drafted him back in 1965. "Here's a guy who sat on the bench and patiently waited for his chance," said Dale Hackbart of the St. Louis Cardinals. "He didn't cut down the system nor Roger. That's one of the reasons he was able to step in and run the club when Roger got hurt." As the Cowboys prepared for the 1973 season, Morton and Staubach again were battling for the starting job.

COLLEGE: Craig was an All-America quarterback at California in 1964, playing in the same backfield with major league baseball player Mike Epstein. Morton turned down a baseball bonus offer to join the Cowboys.

PERSONAL: Bachelor Craig lives in Dallas where he is a partner in Wellington's, a restaurant-lounge. He was raised in Campbell, Calif., earning All-State honors in high school football, basketball and baseball.

MORTON'S COWBOYS RECORDS

				rassing	1 1 N N				
Year	Att.	Comp.	2	Yds.	Pct.		Int.	Avg. Gn	. TD
1045	34	17		173	50.0		4	5.1	
10//	27	13		225	48.1		1	8.3	2
10/7	127	69		787	50.4		10	7.1	3
	OF	44		752	51.8		6	8.9	10
1968	202	162		519	53.6		15	8.7	4
1969				319	49.3		7	8.8	21
1970	207	102		21	54.5		6		15
1971		78		31			21	7.9	7
1972		185		196	54.6			7.1	15
TOTALS		670	10,1	02	52.6		72	7.9	77
				Rushing					
		Year	No.	Yds.	Avg.	Lg.	TD	.*.	
		1965	3		-2.7	5	0		
		1966	7	50	7.1	12	0		
		1967	15	42	2.8	11	0		
		1968	4	28	7.0	12	2		
		1969	16	62	3.4	15	ĩ		
		1970	16	37	2.3	11	ò		
		1071	.4	9	2.3	4	ĭ		
		1072	8	26	3.3	12	2		
						15	-		
		TOTALS	73	246	3.3	15	0		

Ralph Neely • 73

TACKLE OKLAHOMA 9th YEAR HT: 6-6 WT: 265 > BORN: 9/12/43 • (D-2 FOR '65)

PRO: Neely came most of the way back in 1972 from a series of incidents that for three seasons kept him from equaling the achievements of his first five years with the Cowboys. First,

in 1970, he was moved from right tackle (where he was a four-time All-Pro) to left tackle to make room for the rapidly developing Rayfield Wright. In 1971, midway through the Cowboys' first World Championship season, he broke a leg. He started 13 games in '72 despite a broken hand. "Ralph's determination has been very impressive," says Offensive Coordinator Jim Myers. "Training camp was a painful experience for him last year, coming off that broken leg, but he stayed in there and got the job done." Says Neely, "I'm still not as good at left tackle as I was on the right side, but I'm approaching that level. I think I'll achieve it."

COLLEGE: Ralph twice was an All-American at Oklahoma and a three-year letterman.

PERSONAL: Ralph was born in Little Rock, Ark., but grew up in Farmington, N. M., where he starred as a high school football and basketball player. Ralph, his wife Diane and their children Dale (12/31/66) and Dedra Ann (6/23/69) live in Dallas. He is co-owner of North Texas Trailer Manufacturing Co., a firm that manufactures custom boat trailers.

NEELY'S COWBOYS RECORDS Kickoff Returns

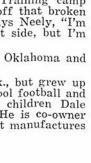
Year	No.	Yds.	Ava	Long	TD
1966	2	18	9.0	13	0
1968	3	17	5.7	9	0
TOTALS		35	7.0	13	0
22000	R	shing			
Year	No.	Yds.	Avg.	Long	TD
1972	1	10	10.0	10	0

Robert Newhouse • 44

RUNNING BACK • HOUSTON • 2nd YEAR HT: 5-10 • WT: 202 • BORN: 1/9/50 • (D-2 FOR '72)

PRO: Newhouse impressed his coaches, teammates and opponents in 1972 with a rookie season backing up Walt Garrison in which he showed promise of great things to come. "He's going to

be around this league for 10 years," said Dale Hackbart of the St. Louis Cardinals. "It may be that long before somebody figures out a way to tackle him without giving up an extra five yards on every





play." Says Cowboy Dave Edwards, "Tackling him is like tackling a shot put." Newhouse says second effort is the key to success. "Sometimes you can get a long run by getting away from that first hit. You can't do any good on the ground."

COLLEGE: Newhouse rushed for 2,961 yards in his career at Houston, a 6.4 average, and scored 19 touchdowns despite a near-fatal auto accident just prior to his junior season.

PERSONAL: Robert, a bachelor, lived in Houston during the off-season. Asked if his height were a handicap in pro football, he replied, "I'm not going to grow an inch, but maybe I can play a little bigger than I am." Robert is a native of Hallsville, Tex., where he twice captained the Galilee High football team.

NEWHOUSE'S COWBOYS RECORDS

Rushing						Receiving								
Year 1972		Yds.	Avg. 4.1	Long 19	TD		Year 1972 .		No.	Yds.	Avg. 8.0	Long 8	TD	
					Kicko	ff Retu	irns							
			Year 1972 .			Yds. 382	Avg. 21.2	Long 30	TD 0					



GUARD • IOWA • 8th YEAR HT: 6-3 • WT: 245 • BORN: 2/29/44 • (D-1 FOR '66)

PRO: Niland was an All-Pro selection in 1972 for the third time in four years and played in his fifth straight Pro Bowl. He teams with right guard Blaine Nye to give the Cowboys possibly

the best offensive guard combination in the NFL. "I don't know of a better pair," says Tom Landry. Niland has followed a timetable that any pro football player would consider ideal — No. 1 draft choice in 1966, starting lineup in 1967, Pro Bowl in 1968, All-Pro in 1969. "Nobody can actually reach that 100 per cent," John says, "but you have to shoot for it. The more you try the more you'll achieve." In his prime at 29, Niland's achievements already make up an impressive list. He even scored a touchdown in 1972, recovering a Dallas fumble in the end zone against Philadelphia. "My job is to hit the guy across the line on every play and drive him back as far as I can," John says. "It's that simple."

COLLEGE: John was a fullback as a sophomore at Iowa, then moved to guard where he was an All-American as a senior. He played in the East-West and Hula Bowl games as well as the 1966 College All-Star game. John was university weightlifting champion at Iowa.

PERSONAL: John was born in Quincy, Mass., and grew up in Amityville, N. Y. He and his wife Iree live in Dallas where he is active in a number of business ventures. John contributes money he makes from speaking engagements and personal appearances to a scholarship fund he established for deserving college students.

MILAN		oring	RECORDS	
Year	TD	PAT	FG	PTS
1972	1*	0	0	6
*Recovered	fumble	in end	zone.	

Blaine Nye • 61

GUARD • STANFORD • 6th YEAR HT: 6-4 • WT: 251 • BORN: 3/29/46 • (D-5 FOR '68)

PRO: Blaine made All-Pro for the first time in 1972, an honor previously reserved for fellow Dallas guard John Niland. The fact that there were no ticker-tape parades to herald the event didn't surprise Nye. The combination of his sly sense of humor and

and the general anonymity of his position already had combined to make him President of "The Zero Club," a small group of Cowboys who glory in their lack of public attention. "Writers go around and talk to the players to get information," says Nye, tongue firmly in cheek. "Then they come to me and ask a question. I answer it and they start arguing." When the Cowboys were preparing to play Pittsburgh last year, Blaine was asked about facing Joe Greene. "I have one great advantage," said Nye. "He's never heard of me." Yes, was the reply, but didn't Blaine enjoy the challenge of going against one of the best? "Not me," he said. "I'd rather block a dog any day." Be that as it may, Nye has established himself as one of the better guards in the NFL. "He's a solid football player," says Tom Landry. "He's very important to our success."

COLLEGE: After playing offense his sophomore year at Stanford, Blaine was moved to the defensive line for his junior and senior seasons.

PERSONAL: Blaine, his wife Annabelle and their children Melissa Madeline (2/6/68) and Blaine (12/21/69) live in Menlo Park, Calif., during the off-season. Blaine returned to Stanford following the 1972 season to work on a Masters Degree in Business Administration. He already had acquired a Masters in Physics at the University of Washington.

Jethro Pugh • 75

DEFENSIVE TACKLE • ELIZABETH CITY STATE • 9th YEAR HT: 6-6 • WT: 260 • BORN: 7/3/44 • (D-11 FOR '65)

PRO: "Jethro is starting to get the recognition he deserves," says Cowboys Defensive Coordinator Ernie Stautner. "They've always double-teamed Bob Lilly, but now they're starting to



ble-teamed Bob Lilly, but now they're starting to do it to Jethro, too." It is the dubious pleasure of a defensive tackle



to know that he's arrived when the other teams start ganging up on him. "Baltimore double-teamed him nine times last year," says Stautner, recalling a 21-0 Dallas victory. "He had four traps and nine unassisted tackles. It's pretty tough to get two All-Pros from the same defensive line, but Jethro is very deserving." Few predicted that kind of success for Pugh when he was drafted 11th in 1965. "Who — Or What — Is Jethro Pugh?" headlined one Dallas newspaper. After eight years, the word is beginning to get out. "He's probably the best or next-best left tackle in the league along with Joe Greene of Pittsburgh," says the Washington Redskins' John Wilbur. "Pugh is just a great athlete who can do everything." Says Tom Landry, "Jethro pretty much held our line together last season."

COLLEGE: It took a while for Pugh to gain recognition in college, too. He enrolled at Elizabeth City State without a scholarship. He ended up as a two-time All-Conference tackle and was named his team's Most Valuable Lineman as a senior.

PERSONAL: Jethro, his wife Beverly and children, Jethro III (10/20/68) and Jethrolyn Jo (3/3/71) live in Dallas where he is associated with the Pepsi-Cola Co. in public relations. Jethro joined teammates Rayfield Wright and Pat Toomay on a tour of Far East military bases, hospitals and schools last May.

PUGH'S COWBOYS RECORDS

Oppone	nts' F	umble	Recov	ries		Interceptions						
Year	No.	Yds.	Avg.	Long	TD	Year	No.	Yds.	Avg.	Long	TD	
1969		0	0.0	0	0	1970	I	0	0.0	0	0	
1971		0	0.0	0	0							
1972		0	0.0	0	0							
TOTALS	3	0	0.0	0	0							



Mel Renfro • 20

CORNERBACK • OREGON • 10th YEAR HT: 6-0 • WT: 190 • BORN: 12/30/41 • (D-2 FOR '64)

PRO: Until an old ankle injury started acting up late in the 1972 season, Renfro was playing his position so well he had comparatively little to do. Through the first 10 games, just 36 passes



Were thrown in Mel's right cornerback area. Six were complete. "When you have Mel Renfro at one cornerback," says Tom Landry, "the other cornerback can expect to be attacked." The ankle slowed Mel somewhat late in the year, but he still performed well enough to play in his ninth Pro Bowl in as many NFL seasons. (Four times he's been All-Pro, three of them at free safety and once at cornerback since making the switch in 1970.) Surgery for removal of bone chips repaired the ankle during the off-season, and Renfro was ready to go full speed in '73. "Mel is absolutely the best," says Cowboys left cornerback Charlie Waters. "He's the guy we all look up to. He's what we'd like to be." Renfro is the Cowboys' all-time interception leader, with 40, their all-time kickoff return leader, with 85 returns for a 26.4 average, and holds the club record for most interceptions in a season, 10 in 1969. He was Most Valuable Player in the 1971 Pro Bowl. "If you keep your confidence," says Mel, "mixed with just the right amount of fear to keep you on edge, you'll come out a winner in the end."

COLLEGE: Mel was one of the great athletes in Oregon history. He was an All-American halfback who played in the 1964 College All-Star game, and was a trackman who had bests of 9.6 in the 100, 13.8 in the high hurdles and 25-11³/₄ in the long jump.

PERSONAL: Mel was born in Houston, grew up in Portland and now lives near there in Wood Village, Ore. He and his wife Pat have three children — Mel Jr. (1/25/64), Tony (3/29/65) and Cindy (3/14/68). Mel operates "Mel Renfro's Bicycle City" in Portland.

RENFRO'S COWBOYS RECORDS

	Pas	ss In	tercep	tions		
Year		No.	Yds.	Avg.	Long	TD
1964		7	110	15.7	39	1
1965		2	92	46.0	90	1
1966		2	57	28.5	33	0
1967		7	38	5.4	30	0
1968		3	5	1.7	5	0
1969		10	118	11.8	41	0
1970		4	3	0.8	3	0
1971		4	11	2.8	7	0
1972		1	0	0.0	0	0
TOTA	LS	40	434	10.9	90	2
		icko	ff Retu	rns		
Year		No.	Yds.	Avg.	Long	TD
1964		40	1017	25.4	64	0
1965		21	630	30.0	100	1
1966		19	487	25.6	87	1
1967		5	112	22.4	30	0
TOTA	15	85	2246	26.4	100	2
		R	ushing			
Year		No.		Avg.	Long	TD
1966		. 8	52	6.5	27	0

YS RECORI		Retur	nc		
-		22230		1	TD
Year	No.	Yds.	Avg.		10
1964		418	13.1	69	- E
1965	24	145	6.0	35	0
1966	21	123	5.9	38	0
1967			-0.3	7	0
	15	80	5.3	34	0
1969		77	5.9	29	ŏ
	13				
TOTALS		842	7.8	69	
Oppo	nents' F	umble	Recove	eries	
Year	No.	Yds.	Avg.	Long	TD
1965	2	1	0.5	1	0
	1	ò	0.0	Ó	0
1967		,	6.0	6	
		0			0
1972		3	3.0	3	
TOTALS	5	8	1.6	6	0
	Rec	eiving	1		
Year	No.	Yds.		Long	TD
1966	4	65	16.3	42	0
1700	0.11111				



Roger Staubach • 12

OUARTERBACK NAVY 5th YEAR HT: 6-3 • WT: 197 • BORN: 2/5/42 • (D-10, Future, '64)

PRO: Staubach apparently had it all going his way in 1972. Then, in the third pre-season game, he collided with middle linebacker Marlin McKeever of the Los Angeles Rams. Result: A

separated right shoulder. "What made him try to run over that guy is what will bring him back," predicted Tom Landry. By the fifth regular season game — nine weeks after the injury — Staubach was reactivated. By that time, however, Craig Morton was entrenched as the No. 1 quarterback. Roger saw limited duty the rest of the season, appearing in four games as a reliever. On Dec. 23, the Cowboys met San Francisco in the first round of the playoffs and were trailing, 28-13, when Landry called on Staubach late in the third quarter. The Cowboys won, 30-28, on two Staubach touchdown passes in the final minute-and-a-half. "Roger has a way of turning things around," said Landry. "Leadership radiates from him," said Lee Roy Jordan. The next week, things weren't so happy. Washington defeated Dallas, 26-3, in the NFC Championship Game. Staubach was the starter and played the entire game. "I'm going to devote the next year to making up for that one," he vowed. First, said Landry, Roger would have to regain his first string role. Staubach and Morton went to training camp all even.

COLLEGE: Staubach set lofty standards at Navy, winning the Heisman Trophy and the Maxwell Award as a junior. He also lettered in basketball and baseball, and captained the 1965 College All-Star squad.

PERSONAL: After graduating from the Naval Academy, Roger spent four years in the service including one year as a port officer in Vietnam. A native of Cincinnati, he lives in Dallas with his wife Marianne and their daughters Jennifer (6/21/66), Michelle (5/23/68) and Stephanie Marie (6/25/69). Staubach is associated with the Henry S. Miller Co. (real estate) in Dallas and is a member of the national advisory staff of Aurora Plastics. He is 1973 State Easter Seal chairman, a member of the Governor's Drug Advisory Council and is active in the Fellowship of Christian Athletes. STAURACH'S COWROYS RECORDS

		STAUDACH 5 C		13 RECC	JKDS			
		P	assing					
Year	Att.	Comp.	Yds.	Pct.	<u>.</u>	Int.	Avg. Gn.	TD
1969	47	23	421		9	2	9.0	
1970		44	542	53.7		ã	6.6	5
1971	211	126	882	59.7		4	8.9	15
1972		9	98	45.0	0	2	4.9	.0
TOTALS		202 2	943	56.1		16	8.2	18
		R	ushing					
	Ye		Yds.	Avg. Lo	ong T	D		
	198	59	60		19	1		
	197	70 27	221		25	ò		
	197		343	8.4	31	2		
	197		45	7.5	20	õ		
	TO	TALS 89	669		31	3		

Otto Stowe • 82

WIDE RECEIVER • IOWA STATE • 3rd YEAR HT: 6-2 • WT: 188 • BORN: 2/25/49 • (D-2 FOR '71)

PRO: Stowe came to the Cowboys during the off-season in a trade that sent Ron Sellers and a No. 2 draft choice to the Miami Dolphins. "Here is a player with great promise," says Tom Lan-

is a player with great promise," says Tom Landry. "He backed up Paul Warfield at Miami and didn't see much action, but we feel he has the potential to become an outstanding wide receiver in this league." Otto's big day with the Dolphins came in '72 against the St. Louis Cardinals when he caught six passes for 140 yards and two touchdowns.

COLLEGE: Otto is Iowa State's all-time leading pass receiver with 132 career catches (also a Big Eight record) for 1,751 yards and 10 touchdowns. He played in the North-South and American Bowl games in 1971.

PERSONAL: Otto, a bachelor, lived in Hermosa Beach, Calif., during the off-season. He was born in Chicago and was a football, basketball and track letterman in high school at Springfield, Ill.

	STOWE.	-	ceiving		RDS	
Year	1	No.	Yds.	2010/101	Long	TD
1971		5	68	13.6	21	1
1972		13	276	21.2	49	2
TOTA	LS	18	344	19.1	49	3

Don Talbert • 72

TACKLE		•		TEXAS	•		9th YEAR		
HT: 6-5	0	WT: 25	5 °	BORN: 3/1/40	•	(D-8,	Future,	'61)	

PRO: Talbert's unusual career took another turn in 1972 when he started the season on the future list and stayed there throughout the campaign as the Cowboys' offensive line never fal-

tered. It was the first experience like that for the veteran tackle, but just about everything else has happened to him. Don was drafted as a "future" by the Cowboys in 1961 and played for Dallas in '62. He spent the next two years in the military, returned to the Cowboys in '65 and went to Atlanta in the '66 expansion draft. He was a starter for the Falcons and the New Orleans Saints, then returned to Dallas via trade in '71. Talbert moved in as starting left tackle for the eighth game in '71 when Ralph Neely was injured, but promptly hurt an ankle. Keeping his fingers crossed, Don was ready for his ninth NFL season in 1973.





COLLEGE: Talbert captained the 1961 Texas squad, being named the Southwest Conference's outstanding lineman and earning All-America honors.

PERSONAL: Bachelor Don lives in Houston during the offseason where he is in the construction business with brothers Diron (of the Washington Redskins) and Charles. Diron, Charles and Paul Talbert also played football at Texas. Don was born in Louisville, Miss., but grew up in Texas City, Tex., where he played high school football and basketball.

TALBERT'S ATLANTA RECORDS Kickoff Returns											
Year	No.	Yds.	Avg.	Long	TD						
1967	1	2	2.0	2	0						
1968	3	30	10.0	13	Ö						
TOTALS	4	32	8.0	13	Ô.						



Bill Thomas • 27

RUNNING BACK • BOSTON COLLEGE • 2nd YEAR HT: 6-2 • WT: 225 • BORN: 8/7/49 • (D-1 FOR '72)

PRO: Thomas aggravated an old shoulder injury in training camp, underwent surgery, and didn't join the active roster until the eighth game of his rookie season. "This training camp (1973)

will mean a lot to Bill," said Tom Landry. "He'll get to play a lot and we'll find out what he can do in serious competition. We know he has running ability — that's why we drafted him No. 1 — but he has to prove he can produce consistently."

COLLEGE: Troubled by injuries throughout his Boston College career, Bill still managed 931 yards rushing for a 4.5 average. He ran the 220 in the spring, lettering in track.

PERSONAL: Bill is a bachelor who lives in Dallas. He's a native of Peekskill, N. Y., where he captained his high school football team. His brother Gil, a defensive back who attended North Carolina A&T, signed with the Cowboys as a free agent last spring.

THOMAS' COWBOYS RECORDS Kickoff Returns Year No. Yds. Avg. Long TD 1972 2 50 25.0 30 0



Pat Toomay • 67

DEFENSIVE END • VANDERBILT • 4th YEAR HT: 6-5 • WT: 247 • BORN: 5/17/48 • (D-6 FOR '70)

PRO: Toomay took over the right defensive end position in 1972 and performed well despite a broken hand that limited his effectiveness

through much of the season. Tom Landry saw 1973 as a pivotal year for Toomay. "Pat has shown his ability to rush the passer," said Landry. "Still, he must continue to improve against the running game. He was somewhat inconsistent in '72 although he did make a lot of progress." Toomay has shown progress from the very first with the Cowboys, beginning with the 17 pounds of muscle he added after reporting to his first training camp in 1970. At that time he said, "I study what the offensive linemen do, but I try not to remember who they are. Some of those guys will scare you to death."

COLLEGE: Pat earned three varsity football letters at Vanderbilt and played in the Blue-Gray game.

PERSONAL: The son of a career Air Force officer, Pat was born in Highland, Calif., and attended high school in Alexandria, Va., where he was an All-American quarterback. He became a lineman in college, he says, "because I had two problems. I couldn't throw short, and I couldn't throw long." Pat and his wife Becky live in Dallas. He teamed with Jethro Pugh and Rayfield Wright on a tour of Far East military bases, hospitals and schools last spring.

> TOOMAY'S COWBOYS RECORDS Opponents' Fumble Recoveries Year No. Yds. Avg. Long TD 1972 I 0 0.0 0 0

Billy Truax • 87

TIGHT END • LOUISIANA STATE • 10th YEAR HT: 6-5 • WT: 240 • BORN: 7/15/43 • (D-2 for '64)

PRO: Billy's first two years with the Cowboys, except for sharing in the Super Bowl VI victory, were frustrating. He joined the club in the Lance Rentzel trade in the spring of 1971



after averaging 35 catches a season with the Los Angeles Rams. Leg injuries plagued him throughout the '71 campaign and he caught only 15 passes. Last year, coming off knee surgery, he played in just six games and caught four passes. "It's been a trying experience," said Truax. "I'm ready to show what I can do." Tom Landry agrees. "Billy has had injuries ever since he's been with us," said Landry last spring. "He's never reached the potential here he had with the Rams. But, with his knee apparently much better and with his efforts in the off-season program, I believe he has a chance to come back and have a big year." Truax becomes a 10-year veteran in '73 although he didn't turn 30 until July 15, and was by far the most experienced tight end in the Dallas camp with the retirement of Mike Ditka. COLLEGE: An All-Southeastern Conference choice at LSU, Truax captained the Bayou Bengals as a 20-year-old senior. He played in the Senior and All-American bowls.

PERSONAL: The Truax family — Billy, wife Nancy and children Kimberly (5/26/65), Rick (8/9/67) and Christopher (4/2/69) — live in Dallas where the head of the family is associated with James L. Terry Investments, Inc., dealing in raw land. Billy is a Gulfport, Miss., native and was a four-sport athlete at Holy Cross High School in New Orleans.

TRUAX'S LOS ANGELES RECORDS

TRUAX'S COWBOYS RECORDS

	Po	ISS R	eceivi	ing		
Year	N	lo.	Yds.	Ávg.	Long	TD
1965		6	108	18.0	59	1
1966		29	314	10.8	21	0
1967		37	487	13.2	41	4
1968		35	417	11.9	22	3
1969		37	431	11.6	49	5
1970		36	420	11.7	34	3
TOTAL			177	12.1	59	16

	Pass	Receiv	ina		
Year	No.	Yds.	Avg.	Long	TD
1971		232	15.5	25	1
1972	4	49	12.3	18	0
TOTALS		281	14.8	25	ĩ
CAREER		2458	12.4	59	17



Rodney Wallace • 71

TACKLE		•	N	EW MEXICO		3rd YEAR
HT: 6-5	•	WT: 255	•	BORN: 2/10/49	•	(D-10 FOR '71)

PRO: After showing promise as a rookie in 1971, Wallace reported to '72 training camp weighing 286 pounds. That's the kind of thing that makes coaches see red and makes young

football players see visions of milk shakes as they sit at the "Fat Man's Table." "The worst times were at night, before I went to sleep," says Wallace, recalling that grueling camp, "knowing what I had to do the next day." Extra work, a stringent diet and determination took off the extra 30 pounds and Rodney became a solid contributor to the Cowboys' special teams. He started one game at left tackle in place of the injured Ralph Neely, and showed so much promise that Tom Landry said Wallace would test four-time All-Pro Neely for the No. 1 job in 1973.

COLLEGE: Wallace was a defensive tackle at New Mexico, earning second team All-Western Athletic Conference honors his senior year.

PERSONAL: A bachelor, Rodney is a native of Pueblo, Colo., where he was an All-State football and basketball player in high school. He now makes his home year-around in Dallas.

WALLACE'S COWBOYS RECORDS Opponents' Fumble Recoveries Year No. Yds. Avg. Long TD 1971 0 0.0 0

Mark Washington • 46

CORNERBACK • MORGAN STATE • 4th YEAR HT: 5-10 • WT: 188 • BORN: 12/28/47 • (D-13 FOR '70)

PRO: "Mark Washington is now ready to compete," said Tom Landry in his pre-season analysis of the Cowboys. "He will be a big factor in the cornerback position this year." Washington

was sidelined most of the 1971 season with an injured knee that finally required surgery in the summer of '72. He returned to the active roster too late to make a real run at a starting berth, but as Landry indicated he was expected to have a shot at it in '73. Coaches remember Mark's rookie season, 1970, when he returned a kickoff 100 yards for a touchdown against the Washington Redskins, intercepted a pass and recovered a fumble despite limited playing time.

COLLEGE: Co-Captain of the Morgan State football team his senior year, Washington intercepted six passes that season to run his career total to 15.

PERSONAL: Mark and his wife Linda live in Dallas, where he spent the off-season in the Calculator Marketing Division of Texas Instruments. He is a native of Chicago.

			WASH	INGT	ON'S	COWBOYS RECORDS	
9424	Pass In					Opponents' Fumble Recoveries	
Year 1970	No.	Yds.	Avg. 0.0	Long	TD		TD
						1972 2 0 0.0 0	0
						TOTALS	0

Charlie Waters • 41

CORNERBACK • CLEMSON • 4th YEAR HT: 6-1 • WT: 193 • BORN: 9/10/48 • (D-3 FOR '70)

PRO: Waters, a free safety for 2½ seasons in the NFL, suddenly found himself starting at cornerback against San Diego in the eighth game of the 1972 campaign. He got off to a slow start,

giving up two touchdown passes to the Chargers, but came back the next week to intercept two against the St. Louis Cardinals and went on to play well the rest of the season. Charlie led the Cowboys in interceptions (repeating his rookie performance) and, except for a broken arm suffered in the NFC Championship Game at Washington, had a generally satisfying year. "One thing I enjoyed about last season," said Tom Landry, "was the way Charlie Waters played cornerback. He demonstrated what I thought he had — he's very





tough mentally. He can get beat and still come back and make the play. He played the best of our defensive backs the last four or five weeks of the year." Waters will play the 1973 season with a steel pin in his left arm, but it hasn't hurt his confidence. "I'll play cornerback and I'll play it well," he says.

COLLEGE: Waters caught 68 passes for 1,165 yards at Clemson. His favorite story about Tigers Coach Frank Howard concerns a time when four varsity quarterbacks were injured and Howard approached a lowly substitute. "Son," said the coach, "do you believe in magic?" "I guess so, sir," was the reply. "Well, then," said Howard, "Poof! You're our No. 1 quarterback."

PERSONAL: Charlie lives in Dallas. He was an eight-letter athlete (football, baseball and basketball) in high school at North Augusta, S. C.

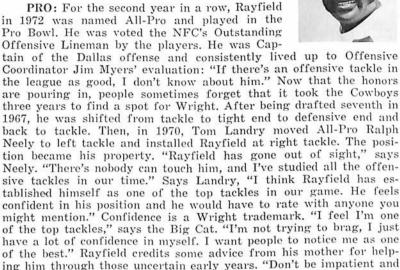
		w	ATERS	. COM	VBOYS RECORDS
Pass In	tercep	otions			Opponents' Fumble Recoveries
Year No. 1970 5 1971 2	45 37	9.0 18.5	20 20 30	TD 0	Year No. Yds. Avg. Long TD 1970 1 0 0.0 0 0 Punt Returns
1972 6 TOTALS 13 Kicko	132 214 ff Reft	22.0 16.5	56 56	ł	Year No. Yds. Avg. Long TD 1971 9 109 12.1 42 0 1972 9 56 6.2 17 0
Year No. 1970 1 1971 1 1972 2 TOTALS 4	Yds. 6 18 18 42	Avg. 6.0 18.0 9.0 10.5	Long 6 18 18 18	TD 0 0 0	TOTALS 18 165 9.2 42 0



Rayfield Wright • 70

FORT VALLEY STATE 7th YFAR TACKLE HT: 6-6 • WT: 255 • BORN: 8/23/45 • (D-7 FOR '67)

PRO: For the second year in a row, Rayfield in 1972 was named All-Pro and played in the Pro Bowl. He was voted the NFC's Outstanding Offensive Lineman by the players. He was Cap-



don't be discouraged," she told her son. "If you prove that you can handle the job, you'll get it."

COLLEGE: Wright lettered in football, basketball and track at Fort Valley State in Georgia, earning All-Conference honors in football and basketball. His athletic ability enabled him to play several positions on the football field, including defensive back. He ran a 50 flat 440.

PERSONAL: Rayfield, his wife Andrea and son LaRay Adrian (3/25/72) live in Dallas. He was born in Griffin, Ga. "I became an Eagle Scout and had 21 merit badges," Rayfield recalls. "I'm proud of that." Rayfield was one of three Cowboys, along with Jethro Pugh and Pat Toomay, to tour Far East military bases, hospitals and schools last May.

WRIGHT'S COWBOYS RECORDS

	Rushing		Receiving							
Year 1968	No. Yds. I —10 -	Avg. Long	TD 0	Year 1968 1969	No. 1 1 2	Yds. 15 12 27	Avg. 15.0 12.0 13.5	Long 15 12 15	1 0 1	

THE ROOKIES

(1973 Draftees)





DuPREE

RICHARDS

BILLY JOE DuPREE • Tight End • Michigan State Ht: 6-4 • Wt: 225 • Born: 3/7/50 • D-1 for '73

DuPree was the first player selected by the Cowboys in the 1973 draft because, according to Tom Landry, "He has the ability to go deep and he can catch the ball. His potential is great." DuPree caught 69 passes for 1,222 yards and six touchdowns in three seasons of varsity football at Michigan State. His senior totals were 23 catches for 406 yards with a run-oriented team that completed only 44 passes all year.

GOLDEN RICHARDS • Wide Receiver • Hawaii Ht: 6-0 • Wt: 172 • Born: 12/31/50 • D-2 for '73

"This guy has possibilities," said Tom Landry. "He can help our football team." Richards played his sophomore and junior seasons at Brigham Young before transferring to Hawaii for his senior year. He led the nation in punt returns as a junior, returning four kicks for touchdowns. "We drafted Richards for two reasons," said Landry, "punt returns and his speed (4.5 in the 40) as an outside receiver."

HARVEY BANKS MARTIN • Defensive Tackle • East Texas State Ht: 6-5 • Wt: 262 • Born: 11/16/50 • D-3 for '73

Martin is a native Dallasite who attended South Oak Cliff High School before moving on to East Texas, where he was a teammate of the Pittsburgh Steelers' Dwight White. "Martin has all the physical and mental tools you look for," says Tom Landry. "If a player like this hits, you've got one who will help you for 10 years."

DRANE	SCRIV	/ENER	•	Defensive	Back	•	Tulsa
Ht: 6-0	•	Wt: 176	•	Born: 1/28/	51 •	D-4	for '73
as "a go chance to	od atl make	hlete who c the club," s	ould said t	Cowboys Vice play for us." he scouting re field in the B	"He has	an e was t	xcellent

BRUCE WALTON • Tackle • UCLA Ht: 6-6 • Wt: 251 • Born: 6/14/51 • D-5 for '73

Bruce is the older brother of UCLA basketball star Bill Walton, and Cowboys coaches feel the football-playing brother has the size and athletic ability to play in the NFL. "Walton has good quickness, agility, balance and body control," says Cowboys Scout Red Hickey. The Cowboys are hoping Leyen will become as big a success as Dallas' last draft choice from Yale — Calvin Hill. "He will hit," says Red Hickey. "He's tough and he'll pay the price to win. Also, he's very smart and can learn." Leyen is a Tennessee native whose father is a doctor. Bob was a pre-med psychology major with a B average, and also was a judo letterman at Yale.

RODRIGC) BAI	RNES	٠	Linebacker		• Rice
Ht: 6-1	•	Wt: 215	•	Born: 2/10/50	٠	D-7 for '73

"This man is a warrior," said Tom Landry. "He may not have many friends after a couple of weeks in camp because he'll be knocking everybody down." Barnes' speed (4.75 in the 40) and aggressiveness encouraged the Cowboys to draft him despite a knee injury that slowed him in 1972. He was the first linebacker selected by Dallas in this year's draft.

DAN WE	RNER	٠	Quarter	back	•	Mich	nigan State
Ht: 6-4	•	Wt: 195	•	Born: 3/7,	/50	•	D-8 for '73

Werner entered the first game of his sophomore year midway in the second quarter, completed 16 of 35 passes for a school record of 314 yards, and was seldom heard from again. Injuries and the Spartans' switch to the Wishbone-T midway in the 1971 season combined to limit Werner to a backup role. "I like him because of his size and his rifle arm," said the Cowboys' Gil Brandt. "He'll remind you of the way Craig Morton looked when he came out of college. This guy is a prospect."

MIKE WHITE • Cornerback • Minnesota Ht: 6-0 • Wt: 196 • Born: 6/13/50 • D-9 for '73

White has 4.6 speed in the 40-yard dash. "Speed and quick feet are his major assets," read the scouting reports. "He has the ability to cover man-to-man." The only question on White concerned his ability to break up running plays. "But he played with pain all year — a slight shoulder separation," said the scouting report. "He's OK now and we think he's a good prospect."

CARL JOHNSON • Linebacker • Tennessee Ht: 6-1 • Wt: 225 • Born: 3/7/50 • D-10 for '73

A defensive end at Tennessee, Johnson was to be given a shot at a linebacking position with the Cowboys. His size and 4.75 speed indicated he could make the switch. "He's a fine competitor, in addition to his physical attributes," says Tom Landry. "He's just a real good athlete."

GERALD CASWELL • Guard • Colorado State Ht: 6-4 • Wt: 250 • Born: 9/14/50 • D-11 for '73

Caswell was a defensive tackle in college, but the Cowboys were to try him at offensive guard because of his size and speed. "This is the kind of a guy you draft on his potential," says Tom Landry of the Meadow, Tex., native. "If he comes through he could help you for a long time to come."

JIM A	ARNESO	• 14		Guard	•	Arizona
Ht: 6-3	3.	WT: 236	٠	Born: 1/7/51		D.12 for '72

Jim's brother, Mark, was an All-America at Arizona and now is the middle linebacker for the St. Louis Cardinals. Jim brings a lot of equipment with him, particularly speed, quickness and body control. He needs a lot of work, but is a competitor and has indicated he's willing to make a run at it.

JOHN SMITH • Wide Receiver • UCLA Ht: 6-1 • Wt: 187 • Born: 8/5/50 • D-13 for '73

Smith's football experience may be limited, but his athletic ability is unlimited. He's the world's premier quartermiler as the record holder at 44.5. He's also logged a 20.6-220. Scout Charlie Mackey worked Smith out at UCLA the first day of the draft. Asked what John did when he threw the ball to him, Mackey said: "He caught it." Smith had been introduced to football as a defensive back and flanker at Fremont High School in Los Angeles.

BOB THORNTON • Guard-Center • North Carolina Hr: 6-3 • Wr: 234 • Born: 5/25/51 • D-14 for '73

"Get him some strength and he's got a good chance to play," was the way scouts summed up Thornton, an industrial relations major. An all-around athlete in high school where he lettered in basketball, baseball and track, as well as football, in Charleston, S. C., Thornton went on to make the all-Atlantic Coast team as a junior.

WALT BAISY • Linebacker • Grambling Hr: 6-2 • Wt: 222 • Born: 11/28/49 • D-15 for '73

This native Texan (A. J. Moore High School in Waco) was expected to be one of the real "hitters" in training camp. Player Personnel Director Dick Mansperger saw him personally and said Baisy has the size, speed and athletic ability to deserve a good, long look in camp.

JOHN CONLEY • Tight End • Hawaii Ht: 6-2 • Wt: 228 • Born: 10/22/50 • D-16 for '73

Conley is much traveled, having played two years for Fullerton, California Junior College, one at California and his final season at Hawaii. He caught a lot of footballs for most all of them. "He doesn't say much and looks like he's in a bad humor all the time," says Scout Bobby Griffin. "Fortunately," adds Griff, "he plays that way, too."

LES STRAYHORN • Running Back • East Carolina Ht: 5-10 • Wt: 205 • Born: 9/1/51 • D-17 for '73

His college coach, former Cowboys receiver Sonny Randle, says Strayhorn has come a long way after being hampered early in his career with a shoulder injury. He has 4.65 speed, strong legs to break tackles and is regarded as a fairly good blocker.

How The Cowboys Were Built

NOTE: There were 45 players active with the Cowboys in 1972. Here is a look at how those 45 were acquired.

FROM THE DRAFT:

- 1961—Bob Lilly (1st, Texas Christian).
- 1962—George Andrie (6th, Marquette).
- 1963-Lee Roy Jordan (1st, Alabama).
- 1964—Mel Renfro (2nd, Oregon); *Bob Hayes (7th, Florida A&M); *Roger Staubach (10th, Navy).
- 1965—Craig Morton (1st, California); Jethro Pugh (11th, Elizabeth City State).
- 1966—John Niland (1st, Iowa); Walt Garrison (5th, Oklahoma State).
- 1967—Rayfield Wright (7th, Fort Valley State).
- 1968—Blaine Nye (5th, Stanford); D. D. Lewis (6th, Mississippi State); Larry Cole (16th, Hawaii).
- 1969—Calvin Hill (1st, Yale); Charlie Waters (3rd, Clemson); John Fitzgerald (4th, Boston College); Pat Toomay (6th, Vanderbilt); Mark Washington (13th, Morgan State).
- 1971—Tody Smith (1st, Southern California); Bill Gregory (3rd, Wisconsin); Rodney Wallace (10th, New Mexico).
- 1972—Bill Thomas (1st, Boston College); Robert Newhouse (2nd, Houston); John Babinecz (2nd, Villanova); Mike Keller (3rd, Michigan); Marv Bateman (3rd, Utah); Ralph Coleman (8th, North Carolina A&T); Jean Fugett (13th, Amherst).

*Drafted as future.

SIGNED AS FREE AGENTS:

- 1962—Cornell Green (Utah State).
- 1963—Dave Edwards (Auburn).
- 1964—Dave Manders (Michigan State).
- 1965-Dan Reeves (South Carolina).
- 1970-Cliff Harris (Ouachita).
- 1971-Toni Fritsch (Vienna, Austria).

1972—Benny Barnes (Stanford).

OBTAINED IN TRADES:

- 1961-Chuck Howley (West Virginia, from Chicago Bears).
- 1965-Ralph Neely (Oklahoma, from Baltimore Colts).
- 1969—Mike Ditka (Pittsburgh, from Philadelphia Eagles).
- 1970-Herb Adderley (Michigan State, from Green Bay Packers).
- 1971—Lance Alworth (Arkansas, from San Diego Chargers); Billy Truax (Louisiana State, from Los Angeles Rams).
- 1972—Mike Montgomery (Kansas State, from San Diego Chargers); Billy Parks (Long Beach State, from San Diego Chargers); Ron Sellers (Florida State, from New England Patriots).

Cowboys All-Time Roster

Adderley, Herb, CB, Mich. St., 1970-72 Adkins, Margene, WR, Henderson J.C., 1970-71 Alworth, Lance, WR, Arkansas, 1971-72 Andrie, George, DE, Marquette, 1962-72 Asher, Bob, T, Vanderbill, 1970 Babb, Gene, LB-RB, Austin College, 1960-61 Babinecz, John, LB, Villanova, 1972 Baker, Sam, P-K, Oregon State, 1962-63 Barnes, Benny, CB, Stanford, 1972 Baynham, Craig, RB, Georgia Tech, 1967-69 Belden, Bob, QB, Notre Dame, 1969-70 Bercich, Bob, SM, Chemson, 1963 Barens, Benny, CB, Stanford, 1972 Baynham, Craig, RB, Georgia Tech, 1967-69 Belden, Bob, QB, Notre Dame, 1969-70 Bercich, Bob, SM, Ichigan State, 1960-61 Bielski, Dick, TE, Maryland, 1960-61 Bielski, Dick, TE, Maryland, 1960-61 Braatz, Tom, LB, Marquette, 1960 Bradfute, Byron, T, So, Miss., 1960-61 Broak, Clyde, DT, Utah State, 1962-63 Brown, Otto, CB, Sc. III., 1962-64 Butler, S, Amos, RB, So: III., 1962-64 Butler, S, Chattanooga, 1960 Caffey, Lee Roy, LB, Texas A&M, 1971 Clark, Monte, T, Southern California, 1962-64 Butler, Bill, S, Chattanooga, 1960 Caffey, Lee Roy, LB, Texas A&M, 1972 Clarke, Frank, TE-WR, Colorado, 1960-67 Cole, Larry, DE, Hawaii, 1968-72 Coleman, Ralph, LB, N. Car., A&T, 1972 Colvin, Jim, DT, Houston, 1964-66 Connelly, Mike, C, Utah State, 1960-67 Connelly, Mike, C, Northwestern, 1961-62 Daniels, Dick, S, Pacific, 1960 Connelly, Mike, C, Northwestern, 1962-63 Davis, Donnie, WR, Southern, 1964-66 Davis, Donnie, WR, Southern, 1961-62 Daniels, Dick, S, Pacific, 1960 Cvercko, Andy, G, Northwestern, 1962-67 Doran, Gene, DE, Pacific, 1960 Dunn, Perry Lee, RB, Missispipi, 1964-65 Davis, Donnie, WR, Southern, 1962 Davis, Donnie, WR, Southern, 1964-65 Dordia, Mee, TE, Pirtsburgh, 1969-72 Doelling, Fred, S, Pennsylvania, 1960 Donhue Leon, G, San Jose State, 1960-61 Douglas, Merrill, RB, Utah, 1960 Dunn, Perry Lee, RB, Missispipi, 1964-6 Adderley, Herb, CB, Mich. St., 1970-72 Adkins, Margene, WR, Henderson J.C., 1970-71 Falls, Mike, G, Minnesota, 1960-61 Fisher, Ray, T, Eastern Illinois, 1960 Fitzgerald, John, G-C, Bost. Coll., 1971-72 Folkins, Lee, TE, Washington, 1962-64 Flowers, Richmond, S. Tennessee, 1969-71 Franckhauser, Tom, CB, Purdue, 1960-61 Frank, Bill, T, Colorado, 1964 Fritsch, Toni, K, Vienna, Austria, 1971-72 Frost, Ken, DT, Tennessee, 1961-62 Fry, Bob, T, Kentucky, 1960-64

Fugett, Jean, TE, Amherst, 1972 Gaechter, Mike, S, Oregon, 1962-69 Garrison, Walt, RB, Okla. St., 1966-72 Gent, Pete, WR-TE, Mich. St., 1964-68 Gibbs, Sonny, OB, Texas Christian, 1963 Gonzaga, John, DE, no college, 1960 Granger, Charlie, T, Southern, 1961 Green, Allen, P-K, Mississippi, 1961 Green, Cornell, CB-S, Utah State, 1962-72 Gregg, Forrest, G-T SMU, 1971 Gregory, Bill, DT-DE, Wisconsin, 1971-72 Greggory, Bill, DT-DE, Wisconsin, 1971-72 Gregtory, Giynn, WR-CB-S, SMU, 1961-62 Grottkau, Bob, G, Oregon, 1961 Guy, Buzz, G, Duke, 1960 Hagen, Halvor, C-G, Weber State, 1969-70 Hansen, Wayne, LB, Texas Western, 1960 Harris, Cliff, S, Ouachita, 1970-72 Harris, Jim, S, Oklahoma, 1961 Hayes, Bob, WR, Florida A&M, 1965-72 Hayes, Wendell, RB, Humboldt State, 1963 Hays, Harold, LB, So, Miss., 1963-67 Healty, Don, DT, Maryland, 1960-61 Heinrich, Don, OB, Wachington, 1060 Hayes, Wendell, RB, Humboldt State, 1963 Hays, Harold, LB, So. Miss., 1963-67 Healy, Don, DT, Maryland, 1960-61 Heinrich, Don, QB, Washington, 1960 Herchman, Bill, DT, Texas Tech, 1960-61 Hill, Calvin, RB, Yale, 1969-72 Homan, Dennis, WR, Alabama, 1968-70 Houser, John, C-G, Redlands, 1960-61 Howley, Chuck, LB, West Virginia, 1961-72 Howton, Bill, WR, Rice, 1960-63 Hoyem, Lynn, C-G, Long Beach, 1962-63 Humphrey, Buddy, QB, Baylor, 1961 Husmann, Ed, DT, Nebraska, 1960 Isbell, Joe Bob, G, Houston, 1962-65 Johnson, Mike, CB, Kansas, 1966-69 Johnson, Mike, CB, Kansas, 1966-69 Johnson, Mike, CB, Kansas, 1966-69 Johnson, Mike, LB, Michigan, 1972 Kiner, Steve, LB, Tennessee, 1970 Kowalczyk, Walt, RB, Michigan, 1972 Kiner, Steve, LB, Tennessee, 1970 Kuop, Jake, G, Washington, 1964-65 LeBaron, Eddie, QB, Pacific, 1960-63 Lewis, D. J., LB, Miss, St., 1968-72 Lewis, Woodley, WR, Oregon, 1960 Lilly, Bob, DE-DT, Texas Christian, 1961-72 Liscio, Tony, T, Tulsa, 1963-64, 1966-71 Livingston, Warren, CB, Arizona, 1961-66 Lockett J, W, RB Central Okla Livingston, Warren, CB, Arizona, 1961-66 Lockett, J. W., RB, Central Okla., 1961-62 Logan, Obert, S, Trinity (Tex.), 1965-66 Long, Bob, LB, UCLA, 1962 Lothridge, Billy, P-QB, Georgia Tech, 1964 Maegle, Dick, S, Rice, 1961 Manders, Dave, C, Mich. St., 1964-66, 1968-72 Marsh, Amos, RB, Oregon State, 1961-64 Mathews, Ray, WR, Clemson, 1960 McCreary, Bob, T, Wake Forest, 1961 McDaniels, David, WR, Miss. Val., 1968 McDonald, Tommy, WR, Oklahoma, 1964 Mclihenny, Don, RB, SMU, 1960-61 Memmelaar, Dale, G, Wyoming, 1962-63 Meredith, Don, QB, SMU, 1960-68 Meyers, John, DT, Washington, 1962-63 Montgomery, Mike, RB, Kansas State, 1972 Mooty, Jim, CB, Arkansas, 1960 Morton, Craig, QB, California, 1965-72 Murchison, Ola Lee, WR, Pacific, 1961

Neely, Ralph, G-T, Oklahoma, 1965-72 Newhouse, Robert, RB, Houston, 1972 Niland, John, G, Iowa, 1966-72 Nolan, Dick, S, Maryland, 1962 Norton, Jerry, S, Southern Methodist, 1962 Nutting, Ed, T, Georgia Tech, 1963 Nye, Blaine, G, Stanford, 1968-72 Overton, Jerry, S, Utah, 1963 Parks, Billy, WR, Long Beach State, 1972 Patera, Jack, LB, Oregon, 1960-61 Perkins, Don, RB, New Mexico, 1961-68 Poimboeuf, Lance, K, SW La., 1963 Porterfield, Garry, DE, Tulsa, 1965 Putha, Duane, G, Pacific, 1960 Randle, Sonny, WR, Virginia, 1968 Reeves, Dan, RB-QB, Sc. Car., 1965-72 Putnam, Duane, G, Pacific, 1960 Randle, Sonny, WR, Virginia, 1968 Reeves, Dan, RB-QB, S. Car., 1965-72. Rentrel, Lance, WR, Oklahoma, 1967-70 Rhome, Jerry, QB, Tulsa, 1965-68 Richardson, Gloster, WR, Jack. St., 1971 Ridgway, Colin, P-K, Lamar Tech, 1965 Schoenke, Ray, T, SMU, 1963-64 Sellers, Ron, WR, Florida State, 1972 Sherer, Dave, P, Southern Methodist, 1964 Sellers, RD, WR, Florida State, 1972 Sherer, Dave, LB, Georgia Tech, 1968 Smith, J. D., RB, N. Car. A&T, 1965-66 Smith, Jim Ray, G-T, Baylor, 1963-64 Smith, Tody, DE-DT, USC, 1971-72 Staubach, Roger, QB, Navy, 1969-72 Stephens, Larry, DE, Texas, 1963-67 Stiger, Jim, RB, Washington, 1963-65 Stincic, Tom, LB, Michigan, 1969-71 Stokes, Sims, WR, Northern Arizona, 1967 Stynchula, Andy, DE, Penn State, 1968 Talbert, Don, DE-T, Texas, 1962, 1965, 1971 Thomas, Bill, RB, Boston College, 1972 Thomas, Duane, RB, W. Texas St., 1970-71 Thomas, Ike, CB, Bishop, 1971 Toomay, Pat, DE, Vanderbilt, 1970-72 Townes, Willie, DE, Tulsa, 1966-68 Truax, Billy, TE, Louisiana State, 1971-72 Tubbs, Jerry, LB, Oklahoma, 1960-67 Tubbs, Jerry, LB, Oklahoma, 1960-67 Van Raaphorst, Dick, K, Ohio State, 1964 Villanueva, Danny, P-K, New Mex. St., 1965-67 Walker, Malcolm, C, Rice, 1966-69 Wallace, Rodney, G-T, New Mex., 1971-72 Washington, Mark, CB, Morgan St., 1970-72 Waters, Charlie, S-CB, Clemson, 1970-72 Wayt, Russell, LB, Rice, 1965 Welch, Claxton, RB, Oregon, 1969-71 Whitfield, A. D., RB, N. Texas St., 1965 Whittingham, Fred, LB, Cal. Poly, 1969 Widby, Ron, P. Tennessee, 1968-71 Wilbur, John, T. Stanford, 1966-69 Williams, Joe, RB, Wyoming, 1971 Wisener, Gary, WR, Baylor, 1960 Wright, Rayfield, TE-T, Ft. Val., 1967-72 Youmans, Maury, DE, Syracuse, 1964-65

Honor Roll by Colleges

Alabama 2; Amherst 1; Arizona 1; Arkansas 2; Auburn 2; Austin College 1; Baylor 6; Bishop 1; Boston College 2; Boston U. 1; California 1; California Poly 1; Central, Okla., State 1; Chattanooga 1; City College of Los Angeles 1; Clemson 4; Colorado 2; Dayton 1; Duke 1; Eastern Illinois 1; Elizabeth City State 1; Florida A&M 1; Florida State 1; Fort Valley State 1;

Georgia Tech 4; Hawaii 1; Heidelberg 1; Henderson J.C. 1; Houston 3; Humboldt State 1; Indiana 1; Iowa State 1; Iowa 1; Jackson State 1; Johnson C. Smith 1; Kansas 1; Kansas State 1; Kentucky 1; Lamar Tech 1; Long Beach State 3; Louisiana State 1; Marquette 2; Maryland 3; Michigan 2; Michigan State 5; Minnesota 1; Mississippi 2; Mississippi State 1; Mississippi Valley 1; Montana State 1; Morgan State 1; Naval Academy 1; Nebraska 1; New Mexico 2; New Mexico State 1;

North Carolina A&T 2; North Carolina State 1; North Texas State 1; Northern Arizona 1; Northwestern 2; Notre Dame 1; Ohio State 1; Oklahoma State 1; Oklahoma 5; Oregon 6; Oregon State 2; Ouachita 1; Pacific, Calif. 5; Pacific, Ore. 1; Penn State 1; Pennsylvania 1; Pittsburgh 1; Prairie View 1; Purdue 1; Redlands 1; Rice 5; San Jose State 1; South Carolina 1; Southern California 2; Southern Illinois 1; Southern California 2; Southern Illinois 1; Southern Methodist 9; Southern Mississippi 2; Southern ern U. 2;

Southwestern Louisiana 1; Stanford 3; Syracuse 2; Tennessee 4; Texas 3; Texas A&M 3; Texas Christian 2; Texas-El Paso 1; Texas Tech 1; Trinity, Tex. 1; Tulsa 4; UCLA 2; Utah 3; Utah State 3; Vanderbilt 2; Villanova 1; Virginia 2; Wake Forest 1; Washington 5; Weber State 1; West Texas State 1; West Virginia 1; Wisconsin 1; Wyoming 2; Yale 1.

Cowboys All-Time Draft

1961 (Drafted 1st) 1. (A) NO CHOICE Choice traded along with sixth choice to Washington for EDDIE LEBARON. 1. (B) BOB LILLY T, Texas Christian University, 6-5, 242 — Choice from Cleveland for first round pick in 1962. 2. E. J. HOLUB LB, Texas Tech, 6-4, 218 (went to AFL). **3. STEW BARBER** G, Penn State, 6-3, 230 (went to AFI 4. SONNY DAVIS E, Baylor, 6-2, 210. 5. NO CHOICE Choice traded to San Francisco for GENE BABB. 6. NO CHOICE Choice traded, along with first choice, to Washington for Le-BARON. 7. ART GILMORE HB, Oregon State, 6-0, 200. 8. DON TALBERT T, Texas, 6-5, 220 9. GLENN GREGORY HB, SMU, 6-2, 195. **10. NO CHOICE** Choice traded to Green Bay for FRED CONE. **11. NORRIS STEVENSON** HB, Missouri, 6-1, 205. 12. LOWNDES SHINGLER QB, Clemson, 6-1, 205. **13. DON GOODMAN** HB. Florida, 6-0, 200. 14. BILL SHAW T, Georgia Tech, 6-3, 222 (went to AFL). **15. JULIUS VARNADO** T, San Francisco State, 6-4, 220 (went to AFL). **16. JERRY STEFFEN** HB. Colorado, 6-0, 190. **17. EVERETT CLOUD** HB, Maryland, 6-0, 190. **18. RANDY WILLIAMS** HB. Indiana, 6-3, 208. **19. LYNN HOYEM** C, Long Beach State, 6-4, 225. 20. JERRY MORGAN QB, Iowa State, 6-3, 195. 1962 (Drafted 4th) 1. NO CHOICE Choice traded to Cleveland for first round pick in 1961 when Cowboys picked BOB LILLY. 2. SONNY GIBBS°

- QB, TCU, 6-7, 225. 3. (A) NO CHOICE Choice to Chicago for DON MERE-DITH.
- DITH. 3. (B) BOBBY PLUMMER G, TCU, 6-2, 235 — Choice from Cleveland for DUANE PUTNAM.

4. NO CHOICE Choice to San Francisco for BILL HERCHMAN. 5. NO CHOICE Choice to Los Angeles for JIMMY HARRIS 6. (A) DONNIE DAVIS Southern University, 6-2, 235. 6. (B) GEORGE ANDRIE E, Marquette, 6-7, 247 — Choice and ALLEN GREEN from New York for FRED DUGAN. 7. NO CHOICE Choice to Los Angeles for JOHN HOUSER 8. KEN TUREAUD B, Michigan, 6-1, 198. 9. NO CHOICE Choice to Baltimore for DON PERKINS. **10. JOHN M. LONGMEYER** G, Southern Illinois, 6-3, 230. **11. LARRY HUDAS** E, Michigan State, 6-4, 208. **12. NO CHOICE** Choice to Green Bay for STEVE MEILINGER. **13. ROBERT MOSES** E, Texas, 6-3, 211. 14. HAROLD HAYS^o G, Southern Mississippi, 6-3, 218. 15. GUY REESE T, SMU, 6-5, 238 **16. ROBERT JOHNSTON** T. Rice, 6-4, 215 **17. RAY JACOBS** T, Howard Payne, 6-3, 265 (went to AFL). **18. DAVE CLOUTIER®** B, Maine, 6-0, 195 (went to AFL) **19. PAUL HOLMES** T, Georgia, 6-5, 220. 20. AMOS BULLOCKS B, Southern Illinois, 6-1, 197. 1963 (Drafted 6th) 1. LEE ROY JORDAN LB, Alabama, 6-2, 210. 2. NO CHOICE Choice traded, along with ninth choice, to Chicago for CHUCK HOWLEY. 3. JIM PRICE LB. Auburn, 6-3, 225. WHALEY HALL^o G, Mississippi, 6-3, 230. 5. NO CHOICE Choice traded to New York for DICK NOLAN. NO CHOICE Choice traded to Green Bay for JOHN SUTRO. 7. MARV CLOTHIER G, Kansas, 6-4, 220. 8. NO CHOICE choice traded to Green Bay for LEE FOLKINS. 9. NO CHOICE Choice traded to Chicago. 10. ROD SCHEYER

T, Washington, 6-2, 220.

11. RAY SCHOENKE C, SMU, 6-3, 225. **12. BILL PERKINS** B. lowa, 6-2, 218. **13. PAUL WICKER®** , Fresno State, 6-5, 248. 14. LOU CIOCI LB, Boston College, 6-2, 225. **15. JERRY OVERTON** B Utab 6-2 192 **16. DENNIS GOLDEN** T, Holy Cross, 6-4, 235. **17. ERNEST PARKS®** G, M McMurry, 6-4, 230 (went to 18. BILL FRANK T. Colorado, 6-4, 250. **19. JIM STIGER** B, Washington, 5-11, 195. **20. TOMMY LUCAS** E, Texas, 6-3, 218. 1964 (Drafted 4th) 1. NO CHOICE Choice traded to Pittsburgh for BUDDY DIAL. 2. MEL RENFRO B. Oregon, 6-0, 195. 3. NO CHOICE Choice traded to Los Angeles for BOB LONG and JOHN MEYERS. 4. PERRY LEE DUNN B. Mississippi, 6-2, 205. 5. NO CHOICE Choice traded to Green Bay for GARY BARNES. 6. (A) BILLY LOTHRIDGE QB, Georgia Tech, 6-1, 188. 6. (B) JIM CURRY E. Cincinnati, 6-4, 215 - Choice from Cleveland for ANDY CVERCĸn 6. (C) JIMMY EVANS Texas Western, 6-1, 194 Choice from Green Bay for JERRY NORTON 7. BOB HAYES* WR, Florida A & M, 5-11, 189. 8. AL GEVERINK B. UCLA, 6-2, 190. 9. JAKE KUPP E, Washington, 6-3, 215, 10. ROGER STAUBACH^o QB, Navy, 6-2, 190. 11. BOBBY CRENSHAW Baylor, 6-3, 230 (went to G. B. AFL). **12. JOHNNY NORMAN** Northwestern Louisiana, 6-1, 185 **13. JERRY RHOME** QB, Tulsa, 6-0, 185. **14. JIM WORDEN** LB, Wittenberg, 6-1, 230. **15. BILL VAN BURKLEO** B. Tulsa, 5-11, 185. 16. PAUL CERCEL C. Pittsburgh, 6-2, 222.

- 17. HARRY ABELL
 - E. Missouri, 6-3, 212 (went to AFL).

18. NO SELECTION Player chosen not eligible. 19. H. D. MURPHY B. Oregon, 6-0, 190. **20. JOHN HUGHES** LB. STAU, 6-2, 220. 1965 (Drafted 5th) 1. CRAIG MORTON QB, California, 6-4 215. 2. MALCOLM WALKER LB, Rice, 6-4, 245. 3. NO CHOICE Choice traded to Green Bay (who traded it to New York) for JOHN RUVLH 4. (A) JIM SIDLE B, Auburn, 6-2, 215. 4. (B) BOB SVIHUS T, USC, 6-4, 240 (went to AFL) - Choice from Detroit for SONNY GIBBS. **5. ROGER PETTEE** LB, Florida, 6-4, 230. 6. SONNY UTZ RB, VPI, 5-11, 215. 7. BRIG OWENS B. Cincinnati, 5-11, 183. 8. RUSSELL WAYT LB, Rice, 6-4, 235. 9. JIM ZANIOS FB, Texas Tech, 6-0, 215 **10. GAYLON McCOLLOUGH** C. Alabama, 6-3, 215. **11. JETHRO PUGH** T, Elizabeth City State, 6-6, 255. **12. ERNIE KELLERMAN** QB. Miami (Ohlo), 6-0, 175. **13. JACK SCHRAUB** , California, 6-6, 210 **14. GARRY PORTERFIELD** E. Tulsa, 6-3, 235 15. GENE FOSTER B, Arizona State, 6-0, 195 (went to AFL). 16. DOUG McDOUGAL E. Oregon State, 6-4, 228. 17. MITCH JOHNSON T, UCLA. 6-4, 245. 18. MARTIN AMSLER T. Evansville, 6-5, 250 **19. MARV RETTENMUND** HB Ball State 5-10, 195. 20. RON BARLOW® T. Kansas State, 6-2, 230. 1966 (Drafted 5th) 1. JOHN NILAND G. Iowa, 6-3, 245. 2. WILLIE TOWNES^o DE, Tulsa, 6-5, 265. 3. NO CHOICE Choice to San Francisco for LEON DONOHUE. 4. NO CHOICE Choice to Baltimore for RALPH NEELY. 5. (A) NO CHOICE lice to San Francisco for J. D. SMITH. 5. (B) WALT GARRISON RB, Oklahoma State, 6-0, 209 -Choice from Baltimore thru Detroit for AMOS MARSH. 6. BOB DUNLEVY

E, West Virginia, 6-4, 195.

- 7. ART ROBINSON , Florida A & M, 6-0, 208. 8. DON KUNIT RB, Penn State, 6-2, 200. 9. DARRELL ELAM FL. West Virginia Tech, 6-2, 189. **10. MASON MITCHELL** RB, Washington, 6-1, 170. 11. AUSTIN DENNEY® E, Tennessee, 6-2, 225. 12. (A) LES SHY RB, Long Beach State, 6-1, 200 - Choice from Pittsburgh for LEE FOI KINS 12. (B) CRAIG BAYNHAM^o RB, Georgia Tech, 6-1, 200. **13. RONNIE LAMB** B, South Carolina, 6-2, 216. **14. LEWIS TURNER** RB, Norfolk State, 6-2, 183. 15. MARK GARTUNG^o DT, Oregon State, 6-4, 255. **16. TOM PIGGEE** RB, San Francisco State, 5-11, 200 **17. GEORGE ALLEN** T, West Texas State, 6-7, 245 (went to AFL). **18. STEVE ORR** DT, Washington, 6-4, 230. **19. BYRON JOHNSON** E. Central Washington State, 6-5, 20. LOU HUDSON FL, Minnesota, 6-5, 220. 1967 (Drafted 23rd) 1. NO CHOICE Choice given along with second and two fifths, to Houston for RALPH NEELY. 2. NO CHOICE NEELY trade. 3. PHIL CLARK DB, Northwestern, 6-2, 207. 4. CURTIS MARKER G, Northern Michigan, 6-2, 253. 5. (A) NO CHOICE Choice and JIM STEFFEN from Washington for BRIG OWENS, MITCH JOHNSON & JAKE KUPP: NEELY trade. 5. (B) NO CHOICE Choice from Cleveland for JOE BOB ISBELL: NEELY trade. 5. (C) NO CHOICE Choice to Green Bay for HENRY GREMMINGER. 6. SIMS STOKES E, Northern Arizona, 6-1, 198. 7. RAYFIELD WRIGHT T. Ft. Valley State, 6-7, 235. 8. STEVE LAUB QB, Illinois Wesleyan, 6-1, 190. 9. BYRON MORGAN DB. Findlay (Ohio), 6-3, 212. **10. EUGENE BOWEN** RB. Tennessee A&I. 5-8, 210. 11. PAT RILEY E, Kentucky, 6-2, 205. **12. HAROLD DETERS** K, North Carolina State, 6-0, 200 13. AL KERKIAN DE, Akron, 6-6, 235. 14. TOM BOYD
 - G, Tarleton State, 6-3, 250.

15. LEAVIE DAVIS DB, Edward Waters College (Florida), 6-4, 210. **16. PAUL BROTHERS** HB, Oregon State, 6-1, 195. 17. GEORGE ADAMS LB, Morehead State (Kentucky), 6-2, 218. 1968 (Drafted Alternately 20th, 19th, 21st) 1. DENNIS HOMAN FL, Alabama, 6-1, 2. DAVID McDANIELS Mississippi Valley, 6-4, 200. 3. (A) NO CHOICE Choice to Minnesota for LANCE RENTZEL. 3. (B) ED HARMON LB, Louisville, 6-4, 246 — Choice from Chicago for AUSTIN DEN-NEY and MAC PERCIVAL. 4. (A) NO CHOICE Choice to New Orleans for LARRY STEPHENS. 4. (B) JOHN DOUGLAS LB, Missouri, 6-2, 215 — Choice from New York for JIM COLVIN. - Choice 5. BLAINE NYE G, Stanford, 6-4, 255. 6. D. D. LEWIS LB, Mississippi State, 6-1, 210. 7. BOB TAUCHER T. Nebraska, 6-4, 251. 8. FRANK BROWN DE, Albany (Ga.) State, 6-3, 249. 9. KEN KMIEC 6-2, 187. DB, Illinois, 10. BEN OLISÓN FL, Kansas, 6-1, 170. 11. RON SHOTTS RB. Oklahoma, 6-0, 206. 12. WILSON WHITTY LB, Boston University, 6-3, 224. 13. CARTER LORD TE, Harvard, 6-2, 214. 14. RON WILLIAMS DB, West Virginia, 6-2, 190. 15. TOMMY LUNCEFORD P, Auburn, 6-2, 202. 16. LARRY COLE DE. Hawaii, 6-5, 250 **17. GEORGE NORDGREN** RB. Houston, 6-0, 200. 1969 (Drafted Alternately 24th, 23rd, 22nd) **1. CALVIN HILL** RB, Yale, 6-3, 230 2. RICHMOND FLOWERS WR, Tennessee, 6-0, 183. 3. (A) TOM STINCIC LB, Michigan, 6-2, 226. 3. (B) HALVOR HAGEN DE, Weber State, 6-5, 250 — Choice from San Francisco for HAROLD HAYS. 250 -4. NO CHOICE Choice to New Orleans for DAVE SIMMONS. 5. (A) NO CHOICE Choice to Baltimore for ANDY STYNCHULA. 5. (B) CHUCK KYLE LB, Purdue, 6-1, 220 - Choice from Los Angeles for COY BACON.

- 6. RICH SHAW FL, Arizona State, 6-4, 205. 7. LARRY BALES WR, Emory & Henry, 5-11, 185. 8. ELMER BENHARDT LB, Missouri, 6-2, 200 9. CLAXTON WELCH RB. Oregon, 5-11, 200. **10. STUART GOTTLIEB** G, Weber State, 6-5, 250, **11. CLARENCE WILLIAMS** DT, Prairie View A & M, 6-5, 250 **12. BOB BELDEN** QB. Notre Dame, 6-2, 210. 13. RENE MATISON WR, New Mexico, 6-0, 185. 14. GERALD LUTRI Northern Michigan, 6-4, 256. **15. BILL JUSTUS** DB, Tennessee, 6-1, 180. 16. FLOYD KERR DB, Colorado State, 6-3, 195. **17. BILL BAILEY** DT. Lewis & Clark, 6-4, 260. 1970 (Drafted 23rd) 1. DUANE THOMAS RB, West Texas, 6-1, 220. 2. (A) BOB ASHER T, Vanderbilt, 6-5, 250 ---- Choice from Chicago for CRAIG BAYN-HAM and PHIL CLARK. 2. (B) MARGENE ADXINS WR, Henderson J. C., 5-10, 183. 3. (A) CHARLIE WATERS CB, Clemson, 6-1, 193 - Choice from Houston through Cleveland for JERRY RHOME. 3. (B) STEVE KINER LB, Tennessee, 6-1, 220 - Choice from Cleveland for JERRY RHOME 3. (C) DENTON FOX S, Texas Tech, 6-2, 205. 4. JOHN FITZGERALD T, Boston College, 6+4, 265. 5. NO CHOICE Choice to St. Louis for BOBBY JOE CONRAD. PAT TOOMAY DE, Vanderbilt, 6-5, 230. 7. DON ABBEY LB, Penn State, 6-2, 252. 8. JERRY DOSSEY G, Arkansas, 6-4, 244. 9. ZENON ANDRUSYSHYN K, UCLA, 6-2, 212. **10. PETE ATHAS** S, Dade J. C., 6-0, 186. **11. IVAN SOUTHERLAND** DT, Clemson, 6-4, 246. 12. JOE WILLIAMS RB, Wyoming, 6-1, 193. **13. MARK WASHINGTON** CB, Morgan State, 5-11, 183. 14. JULIAN MARTIN WR, No. 6-3, 190. North Carolina Central, 15. KEN DeLONG TE, Tennessee, 6-2, 223. **16. SEABERN HILL** CB, Arizona State, 6-2, 195. **17. GLENN PATTERSON** C, Nebraska, 6-3, 220.
- DE, Southern California, 6-5, 250. 2. ISAAC THOMAS CB, Bishop, 6-2, 190. 3. (A) SAM SCARBER 3. (B) BILL GREGORY DE, Wisconsin, 6-5, 240. 4. (A) JOE CARTER TE, Grambling, 6-3, 219 — Choice from New Orleans for WILLIE TOWNES. 4. (B) BUDDY MITCHELL T, Mississippi, 6-5, 232. 5. RON KADZIEL LB, Stanford, 6-3, 215. 6. STEVE MAIER WR, Northern Arizona, 6-3, 192. 7. BILL GRIFFIN T-G, Catawba, 6-5, 250. 8. RON JESSIE WR, Kansas, 6-0, 183. 9. HONOR JACKSON WR, Pacific, 6-2, 190. 10. RODNEY WALLACE DT, New Mexico, 6-5, 260. 11. ERNEST BONWELL LB, Lane College, 6-4, 225. **12. STEVE GOEPEL** QB, Colgate, 6-11/2, 200. 13. JAMES FORD RB, Texas Southern, 6-0, 200. 14. TYRONE COUEY DB, Utah State, 6-11/2, 194. **15. BOB YOUNG** TE, Delaware, 6-5, 16. JOHN BRENNAN 250. Boston College, 6-21/2, 260. **17. JOHN BOMER** C, Memphis State, 6-3, 230. 1972 (Drafted 26th) 1. BILL THOMAS RB, Boston College, 6-2, 225 2. (A) ROBERT NEWHOUSE 225. RB, Houston, 5-10, 202 -- Choice from New England for HALVOR HAGEN and HONOR JACKSON. 2. (B) JOHN BABINECZ LB, Villanova, 6-1, 222 — Choice from New Orleans for MARGENE ADKINS. 2. (C) CHARLES MCKEE WR, Arizona, 6-2, 199, 3. (A) MIKE KELLER LB, Michigan, 6-4, 221 — Choice from New England for HALVOR HAGEN and HONOR JACKSON. 3. (B) MARV BATEMAN Utah 6-4 4. (A) TIM KEARNEY LB, Northern Michigan, 6-2, 225 — Choice from New Orleans for JOE WILLIAMS. 4. (B) ROBERT WEST WR, San Diego State, 6-4, 218 — Choice from New England for STEVE KINER. 4. (C) CHARLES ZAPIEC LB, Penn State, 6-2, 222 — Choice from Detroit for RON JESSIE. 4. (D) NO CHOICE Choice to New Orleans for DON TALBERT.

1971

(Drafted 25th)

1. TODY SMITH

- 5. NO CHOICE Choice to San Diego for TONY LISCIO. 6. CHARLES BOLDEN DB, lowa, 6-3, 195. 7. NO CHOICE Choice to Chicago for LEE ROY CAFFEY. 8. RALPH COLEMAN LB, North Carolina A&T, 6-4, 216. 9. ROY BELL RB Oklahoma 208. **10. RICHARD AMMAN** DE, Florida State, 6-5, 234. 11. LONNIE LEONARD T-G, North Carolina A&T, 6-4. 244 **12. JIMMY HARRIS** WR, Ohio State, 5-10, 180. 13. JEAN FUGETT TE, Amherst, 6-3, 21 14. ALAN THOMPSON 210 RB, Wisconsin, 6-0, 225. **15. CARLOS ALVAREZ** WR, Florida, 5-10, 184. 16. GORDON LONGMIRE QB, Utah, 6-1, 205. 17. ALFONSO CAIN DT, Bethune-Cookman, 6-3, 271, 1973 (Drafted Alternately 20th, 22nd and 21st) 1. BILLY JOE DUPREF TE, Michigan State, 6-4, 22 2. (A) GOLDEN RICHARDS WR, Hawaii, 6-0, 172 — Choice from Green Bay for RON WIDBY and IKE THOMAS. 2. (B) NO CHOICE Choice to Chicago as compensa-tion for signing JACK CONCAN-NON. 3. (A) HARVEY BANKS MARTIN DT, East Texas State, 6-5, 262 — Choice from Houston through New Orleans for TOM STINCIC. 3. (B) NO CHOICE Choice to New England for RON SELLERS. 4. DRANE SCRIVENER DB, Tulsa, 6-0, 176. 5. BRUCE WALTON T, UCLA, 6-6, 251. 6. BOB LEYEN G, Yale, 6-4, 256 7. RODRIGO BARNES LB, Rice, 6-1, 215. 8. DAN WERNER QB, Michigan State, 6-4, 195. 9. MIKE WHITE CB, Minnesota, 6-0, 196. **10. CARL JOHNSON** 18. Tennessee, 6-1, 225. **11. GERALD CASWELL** G, Colorado State, 6-4, 250. **12. JIM ARNESON** G, Arizona, 6-3, 236. 13. JOHN SMITH WR, UCLA, 6-1, 187. **14. BOB THORNTON** G-C, North Carolina, 6-3, 234. **15. WALT BAISY** LB, Grambling, 6-2, 222. **16. JOHN CONLEY** TE, Hawaii, 6-2, 228
- 17. LES STRAYHORN
 - RB, East Carolina, 5-10, 205.


Cowboys on Radio

Fifty-thousand-watt clear channel KRLD in Dallas is the flagship station for the six-state Cowboys Radio Network, largest in the NFL. More than 150 stations will carry the games in 1973.

The Cowboys Network broadcast team features Frank Glieber, Verne Lundquist and Al Wisk.

Listed below are the Texas stations on the network. Other states tuned in to the Cowboys on radio are Oklahoma, Arkansas, Louisiana, New Mexico and Mississippi.

KWKC, Abilene; KACT, Andrews; KOKE and KOKE-FM, Austin; KIOX, Bay City: KLVI, Beaumont: KWGH, Big Lake; KBST, Big Spring; KBBB, Borger: KNEL, Brady; KSTB, Breckenridge; KBOR, Brownsville; KBWD, Brownwood; WTAW, Bryan; KCAN, Canyon; KGAS, Carthage; KDET, Center; KSTA, Coleman; KVMC, Colorado City; KCOM, Comanche; KMCO, Conroe: KEYS, Corpus Christi; KAND, Corsicana; KIVY and KIVY-FM, Crockett; KXIT, Dalhart; KDDD, Dumas; KURV, Edinburg; KFJZ and KWXI, Fort Worth; KGAF, Gainesville; KILE, Galveston; KGTN and KGTN-FM, Georgetown; KGVL, Greenville; KCLW, Hamilton; KPAN, Hereford; KHBR, Hillsboro; KNUZ, Houston; KSAM, Huntsville; KERB, Kermit; KIXS and KIXS-FM, Killeen: KINE and KPUP, Kingsville; KPET, Lamesa; KVOZ, Laredo; KLVT, Levelland: KZZN, Littlefield: KLUE and KHER-FM, Longview: KLLL and KLLL-FM, Lubbock; KRBA, Lufkin; KMHT, Marshall; KNFM, Midland; KVKM, Monahans; KIMP-FM, Mt. Pleasant; KEEE and KEFM-FM, Nacogdoches; KWBC, Navasota; KNBO, New Boston; KNBT-FM, New Braunfels; KBZB, Odessa; KNET, Palestine; KGRO, Pampa; KPLT, Paris; KVWG, Pearsall; KIUN, Pecos; KEYE, Perryton; KVOP, Plainview; KTLU, Rusk; KSNY, Snyder; KBMF, Spearman; KDWT, Stamford; KSST, Sulphur Springs; KXOX, Sweetwater; KYLE, Temple; KTFS, Texarkana; KTUE, Tulia; KDOK and KNUE-FM, Tyler; KRZI, Waco; KNTO, Wichita Falls.



Dallas Cowboys 1973 Veteran Roster

NO.	NAME	POS.	нт.	WT.	BIRTHDATE	NFL YR.	COLLEGE
53∍	Babinecz, John	LB	6-1	222	7/27/50	2	Villanova
31	Barnes, Benny	CB	6-1	190	3/3/51	2	Stanford
8±-	Bateman, Marv		6-4	213	4/5/50	2	Utah
63	Cole, Larry	DE	6-4	250	11/15/46	6	Hawaii
86	Coleman, Ralph	LB	6-4	216	8/31/50	2	N. Carolina A&T
18=	Concannon, Jack	QB	6-3	200	2/25/43	9	Boston College
52	Edwards, Dave	LB	6-1	225	12/14/39	11	Auburn
62	Fitzgerald, John	C	6-5	250	4/16/48	3	Boston College
15	Fritsch, Toni	К	5-7	185	7/10/45	3	None
84	Fugett, Jean	ТЕ	6-3	219	12/16/51	2	Amherst
32	Garrison, Walt		6-0	205	7/23/44	8	Oklahoma State
34	Green, Cornell		6-3	208	2/10/40	12	Utah State
77	Gregory, Bill		6-5	255	12/14/49	3	Wisconsin
43	Harris, Cliff	S	6-0	184	11/12/48	4	Ouachita
22	Hayes, Bob	WR	5-11	185	12/20/43	9	Florida A&M
35	Hill, Calvin		6-4	227	1/2/47	5	Yale
55	Jordan, Lee Roy	LB	6-1	221	4/27/41	11	Alabama
57	Keller, Mike		6-4	221	12/13/49	2	Michigan
50	Lewis, D. D.		6-1	225	10/16/45	5	Mississippi State
74	Lilly, Bob		6-5	260	7/26/39	13	Texas Christian
51	Manders, Dave		6-2	250	2/20/41	9	Michigan State
-23	Montgomery, Mike "		6-2	210	7/10/49	3	Kansas State
-14-		-	6-4	214	2/5/43	9	California
73	Neely, Ralph		6-6	265	9/12/43	9	Oklahoma
44	Newhouse, Robert		5-10	202	1/9/50	2	Houston
76	Niland, John		6-3	245	2/29/44	8	lowa
61	Nye, Blaine		6-4	251	3/29/46	6	Stanford
75	Pugh, Jethro	DT	6-6	260	7/3/44	9	Eliz. City State
20	Renfro, Mel	CB	6-0	190	12/30/41	10	Oregon
12	Staubach, Roger	QB	6-3	197	2/5/42	5	Navy
-82-			6-2	188	2/25/49	3	Iowa State
	Talbert, Don		6-5	255	3/1/40	9	Texas
27>	Thomas, Bill	RB	6-2	225	8/7/49	2	Boston College
67	Toomay, Pat		6-5	247	5/17/48	4	Vanderbilt
-87	Truax, Billy		6-5	240	7/15/43	10	Louisiana State
71	Wallace, Rodney		6-5	255	2/10/49	3	New Mexico
46	Washington, Mark	CB	5-10	188	12/25/47	4	Morgan State
41	Waters, Charlie	CB	6-1	193	9/10/48	4	Clemson
70	Wright, Rayfield	T	6-6	255	8/23/45	7	Fort Valley State
					-,,	•	Tore tancy stall

Dallas Cowboys 1973 Rookie Roster

.

PLAYER POS.	HT.	WT.	BIRTHDATE		COLLEGE
Amos, Mike WR Arneson, Jim OL	6-0 6-3	180	6/18/51	FA	California Poly
Baisy, Walt LB	6-2	236 222	1/7/51	D12-'73 D15-'73	Arizona
Barnes, Rodrigo LB	6-1	215	2/10/50	D7-'73	Grambling Rice
Beale, Robert RB	5-11	198	12/24/49	FA	Norfolk State
Benton, Alvin OL	6-5	255	7/14/50	FA	Ohio U.
Buck, Ted OL	6-5	250	2/8/51	FA	Boise State
Caswell, Gerald OL	6-4	250	9/14/50	D11-'73	Colorado State
Coleman, Steve DL	6-4	246	8/8/50	FA	Delaware State
Conley, John TE	6-2	228		DI6-'73	Hawaii
Cross, Eric WR	5-11	180	10/22/50		
	5-11		10/17/51	FA	Stanford
Daisy, Tyrone DB		184	12/7/50	FA	Washington State
Dave, Alvin DB	6-0	190	9/15/50	FA	San Diego State
Dietz, Calvin DL	6-6	248	1/30/50	FA	New Mexico St.
DuPree, Billy Joe	6-4	225	3/7/50	D1-'73	Michigan State
Fahey, Howard DB	6-0	180	10/26/50	FA	Alfred
Gadson, Ben DB	6-3	180	6/29/50	FA	Fort Lewis, Colo.
Gamble, Ken	5-11	175	5/27/50	FA	Fayetteville State
Gartner, Chris	6-0	165	7/12/50	FA	Indiana
Gibbons, Mike OL	6-4	250	1/23/51	FA	SW Okla. State
Harris, LarryWR	6-3	196	1/1/51	FA	Tennessee State
Heater, Don RB	6-2	202	6/22/50	FA	Montana Tech
Hebert, Edward DL	6-4	250	6/13/48	FA	Texas Southern
Hunter, Steve P-DB	6-2	190	11/23/50	FA	Idaho
Johnson, Carl LB	6-1	225	3/7/50	D10-'73	Tennessee
Johnson, Greg DB	6-2	194	7/8/50	FA	Wisconsin
Jones, Larry DL	6-4	248	2/7/50	FA	Morehouse
Knott, Charles DL	6-3	250	11/30/51	FA	Bimidji State
Leyen, Bob OL	6-4	256	9/29/51	D6-'73	Yale
Martin, Harvey Banks DL	6-5	262	11/16/50	D3-'73	East Texas State
Pearson, Drew WR	6-0	175	1/12/51	FA	Tulsa
Pipp, Bill LB	6-3	220	8/1/51	FA	Indiana
Pritchett, Robert LB	6-4	230	6/25/50	FA	Utah
Ray, James QB	6-3	190		FA	Georgia
Redmond, Dennis QB		185	7/15/51	FA	Drake
Richards, Golden WR	6-2	185	8/2/51	PA D2-'73	Hawaii
Roberts, Willie DB	6-0		12/31/50		Houston
Roberts, writte DB	6-1	190	6/28/48	FA	
Robinson, Larry DB	6-4	210	4/6/51	FA	Tennessee
Roca, Robert P-K	5-10	190	6/12/48	FA	LSU-New Orleans
Rogers, Zackary WR	5-11	175	12/1/49	FA	Norfolk State
Ross, Nathaniel DB	6-1	190	4/16/50	FA	Bethune Cookman
Scrivener, Drane DB	6-0	176	1/28/51	D4-'73	Tulsa
Shoemake, Reggie P-K	5-9	158	2/16/50	FA-'72	lowa State
Smith, John WR	6-1	187	8/5/50	D13-'73	UCLA
Smith, Randall DL	6-6	224	3/22/50	FA	Geo. Washington
Spriggs, Dan DB	6-1	195	12/29/51	FA	New Mexico
Strayhorn, Les	5-10	205	9/1/51	D17-'73	East Carolina
Thomas, Gil DB	6-1	180	8/28/47	FA	N. Carolina A&T
Thomas, Ron TE	6-5	228	11/14/49	FA	Louisville
Thompson, Thomas RB	6-1	210	9/22/51	FA	Southern Illinois
Thornton, Bob OL	6-3	234	5/25/51	D14-'73	North Carolina
Tillman, Faddie DL	6-6	255	10/2/48	FA	Boise State
True, Mitchell RB	5-10	200	3/11/51	FA	Pacific
Vodika, David OL	6-6	260	4/2/51	FA	Cincinnati
Walton, Bruce OL	6-6	251	6/14/51	D5-'73	UCLA
Werner, Dan QB	6-4	195	3/7/50	D8-'73	Michigan State
White, Mike DB	6-0	196	6/13/50	D9-'73	Minnesota
Wyckoff, Dennis RB	6-1	221	7/29/49	FA	Hawaii
Wyckon, Dennis KB	0-1	TT 1	1/21/71		

Cowboys on the Road

Team and Publicist's Itinerary Subject to Slight Changes

LOS ANGELES (Friday, Aug. 3, 8 p.m. PDT). Arrive at Coliseum via bus from Thousand Oaks, return to Thousand Oaks immediately after game. Publicist — Available upon request. Will work out of Thousand Oaks.

OAKLAND (Saturday, Aug. 11, 8 p.m. PDT). Arrive via Western charter Friday. Stay at Edgewater Hyatt House (415/562-6100). Depart for Dallas after game via American charter. This game concludes training camp at Thousand Oaks. Publicist — Arrives Tuesday at Edgewater Hyatt House.

HOUSTON (Thursday, Aug. 23, 8 p.m. CDT). Arrive via Braniff charter Thursday. Stay at Marriott (713/747-6200). Publicist — Arrives Tuesday at Marriott.

CHICAGO (Sunday, Sept. 16, 1 p.m. CDT). Arrive via Braniff charter Saturday. Stay at Water Tower Hyatt House (312/943-5600).

Publicist — Arrives Tuesday at Water Tower Hyatt House.

WASHINGTON (Monday, Oct. 8, 9 p.m. EDT). Arrive via Braniff charter Sunday. Stay at Crystal City Marriott (202/521-5500).

Publicist — Arrives Tuesday at Crystal City Marriott.

LOS ANGELES (Sunday, Oct. 14, 1 p.m. PDT). Arrive via Braniff charter Saturday. Stay at Wilshire Hyatt House (213/381-7411).

Publicist — Arrives Tuesday at Wilshire Hyatt House.

- PHILADELPHIA (Sunday, Oct. 28, 1 p.m. EST). Arrive via Braniff charter Saturday. Stay at Marriott (215/667-0200). Publicist — Arrives Tuesday at Marriott.
- NEW YORK GIANTS (New Haven, Sunday, Nov. 11, 1 p.m. EST). Arrive via Braniff charter Saturday. Stay at New Haven Motor Inn (203/387-6651). Publicist — Arrives Monday at Essex House in New York (212/247-0300).
- DENVER (Sunday, Dec. 2, 1 p.m. MST). Arrive via Braniff charter Saturday. Stay at Regency (303/433-6131). Publicist — Arrives Tuesday at Regency.

ST. LOUIS (Sunday, Dec. 16, 1 p.m. CST). Arrive via Braniff charter Saturday. Stay at Stouffer's Riverfront Inn (314/241-9500).
 Bublicit Arrives Tuesday at Stauffarly Div. 6 at 1

Publicist — Arrives Tuesday at Stouffer's Riverfront Inn.

CHICAGO BEARS

Sept. 16 at Chicago

COWBOYS OPPONENTS

173 West Madison Street Chicago, III. 60602 President — George Halas, Jr. Publicity — Dan Desmond Office Phone — 312/332-5400 Home Phone — 312/465-8218 Colors — Orange, Navy Blue and White Soldier Field — 55,701 Capacity



1972 Record — Won 4, Lost 9, Tied 1; All-Time Record (53 seasons) — Won 405, Lost 216, Tied 42.

Head Coach — Abe Gibron (second season, Won 4, Lost 9, Tied 1); Assistants — Zeke Bratkowski, Jimmy Carr, Chuck Charundolo, Whitey Dovell, Perry Moss, Jerry Stoltz.

— SERIES HISTORY — (Chicago Leads Series 3-2)

Year	Site	Winner-Score	Att.	Year	Site	Winner-Score	Att.
1960	Chicago	Chicago, 17-7	39,951	1964	Chicago	Dallas, 24-10	47,527
1962	Dallas	Chicago, 34-33	12,692	1968	Chicago	Dallas, 34-3	46,667
				1971	Chicago	Chicago, 23-19	55.049

1972 Results (4-9-1)	1973 Schedule
21 °Atlanta 37 13 °L. Angeles 13 24 °Detroit 38 17 Green Bay 20 17 Cleveland 0 13 °Minnesota 10 27 St. Louis 10	Sept. 16—Dallas Sept. 23—Minnesota Sept. 30—@ Denver Oct. 7—@ N. O. Oct. 14—@ Atlanta Oct. 21—N. England
0 Detroit 14 17 °Green Bay 23 21 °S.F. 34 3 °Cincinnati 13 10 Minnesota 23 21 Philadelphia 12	0ct. 28—Houston Nov. 4—@ G. Bay Nov. 12—@ K. C. Nov. 18—Detroit Nov. 25—@ Minn.
21 Oakland 28 225 TOTALS 275 *Home Game	Dec. 2—Los Angeles Dec. 9—@ Detroit Dec. 16—Green Bay

1972 TEAM LEADERS

RUSHING

	Att.	Yds.	Avg.	TD
Bobby Douglass		968	6.9	8
Jim Harrison	167	622	3.7	2
Don Shy	91	342	3.8	1
Cyril Pinder		300	3.4	3

PASSING

	Att.	Comp.	Yds.	TD Int.	
Bobby Douglass	198	75	1,246	9 12	
John Huarte	. 5	2	14	0 0	

RECEIVING

	No.	Yds.	Avg.	TD
Earl Thomas	20	365	18.3	3
George Farmer	14	380	27.1	2
Jim Seymour	10	165	16.5	1
Don Shy	10	109	10.9	0

NEW ORLEANS SAINTS

Sept. 24 at Dallas 944 St. Charles New Orleans, La. 70130 President — John W. Mecom, Jr. Publicity — Larry Liddell Office Phone — 504/524-1421 Home Phone — 504/888-3116 Colors — Old Gold, Black and White Tulane Stadium — 80,997 Capacity



ROBERTS

MANNING

1972 Record — Won 2, Lost 11, Tied 1; All-Time Record (six seasons) Won 20, Lost 59, Tied 5.

Head Coach — J. D. Roberts (third season, 6-19-3); Assistants — Lynn Amadee, Jim Champion, Ernie Hefferle, Marv Matuszak, John North, Jim Royer, Bud Whitehead.

- SERIES HISTORY -

(Dallas Leads Series, 5-1)

Year	Site	Winner-Score	Att.	Year	Site	Winner-Score	Att.
1967	Dallas	Dallas, 14-10	52,562	1969	New Orleans	Dallas, 21-17	79,567
1967	New Orleans	Dallas, 14-10	52,562	1969	Dallas	Dallas, 33-17	68,282
1968	New Orleans	Dallas, 17-3	84,728	1971	New Orleans	N. O., 24-14	83,088

1972 Results	1973 Schedule
(2-11-1) 14 Los Angeles 34 17 °Kansas City 20 2 °S. F. 37 14 N.Y. Giants 45 14 °Atlanta 21 20 S. Francisco 20 21 °Phila. 3 6 Minnesota 37	Sept. 16—Atlanta Sept. 24—@ Dallas Sept. 30—@ Balt. Oct. 7—Chicago Oct. 14—Detroit Oct. 21—@ S. F. Oct. 28—Washington Nov, 4—Bulfalo
20 Atlanta 36 14 Detroit 27 19 °L. Angeles 16 17 N.Y. Jets 18 10 °N. England 17 20 °Green Bay 30 215 TOTALS 361 °Home Game	Nov. 11—@ L. A. Nov. 18—@ S. Diego Nov. 25—Los Angeles Dec. 2—@ G.B. (MI.) Dec. 9—S. F. Dec. 16—@ Atlanta

1972 TEAM LEADERS RUSHING Att. Yds. Avg. TD 381 3.2 3 Archie Manning 63 351 5.6 2 Bill Butler 54 233 4.3 0 37 Jim Strong 3.2 120 0 Joe Williams 31 72 n PASSING Att. Comp. Yds. TD Int. Archie Manning 448 230 Bob Gresham I 0 2,781 18 21 Bob Gresham 0 0 0 RECEIVING Yds. No. Avg. 12.3 TD Bob Newland 579 27 17.6 668 542 16.9 6 192 6.6 0 Bill Butler 25 226 9.0 2

ST. LOUIS CARDINALS

Sept. 30 at Dallas Dec. 16 at St. Louis 200 Stadium Plaza St. Louis, Mo. 63102 Managing General Partner — William V. Bidwell Publicity — Joe Rhein Office Phone 314/421-0777 Home Phone — 618/233-1431 Colors — Cardinal Red, White and Black Busch Stadium — Capacity 51,184





ANDERSON

1972 Record — Won 4, Lost 9, Tied 1; All-Time Record (51 seasons) — Won 243, Lost 332, Tied 35.

Head Coach — Don Coryell (first season); Assistants — Rod Dowhower, Joe Gibbs, Sid Hall, Jim Hanifan, Jackie Simpson, Ray Willsey.

(Dullus Leuds Selles, 11-10-17)								
Site	Winner-Score	Att.	Year	Site	Winner-Score	Att.		
St. Louis	St. Louis, 12-10	23,128	1966	St. Louis	Tie, 10-10	50,673		
Dallas	St. Louis, 31-17	20,500	1966	Dallas	Dallas, 31-17	76,965		
St. Louis	St. Louis, 31-13	15,384	1967	Dallas	Dallas, 46-21	68,787		
Dallas	St. Louis, 28-24	16,027	1968	St. Louis	Dallas, 27-10	48,296		
St. Louis	St. Louis, 52-20	14,201	1969	Dallas	Dallas, 24-3	62,134		
Dallas	St. Louis, 34-7	36,432	1970	St. Louis	St. Louis, 20-7	50,780		
St. Louis	Dallas, 28-24	12,695	1970	Dallas	St. Louis, 38-0	69,323		
Dallas	St. Louis, 16-6	36,605	1971	St. Louis	Dallas, 16-13	50,486		
St. Louis	Dallas, 31-13	28,253	1971	Dallas	Dallas, 31-12	66,672		
St. Louis	St. Louis, 20-13	32,034	1972	Dallas	Dallas, 33-24	65,218		
Dallas	Dallas, 27-13	38,499	1972	St. Louis	Dallas, 27-6	49,787		
	St. Louis Dallas St. Louis Dallas St. Louis Dallas St. Louis Dallas St. Louis St. Louis St. Louis	Site Winner-Score St. Louis St. Louis, 12-10 Dallas St. Louis, 31-17 St. Louis St. Louis, 31-17 Dallas St. Louis, 31-13 Dallas St. Louis, 28-24 St. Louis St. Louis, 34-7 St. Louis Dallas, 28-24 Dallas St. Louis, 16-6 St. Louis St. Louis, 20-13	Site Winner-Score Att. St. Louis St. Louis, 12-10 23,128 Dallas St. Louis, 31-17 20,500 St. Louis St. Louis, 31-17 20,500 St. Louis St. Louis, 31-17 20,500 St. Louis St. Louis, 28-24 16,027 St. Louis St. Louis, 52-20 14,201 Dallas St. Louis, 34-7 36,432 St. Louis Dallas, 28-24 12,695 Dallas St. Louis, 16-6 36,605 St. Louis Dallas, 31-13 28,253 St. Louis St. Louis, 20-13 32,034	Site Winner-Score Att. Year St. Louis St. Louis, 12-10 23,128 1966 Dallas St. Louis, 31-17 20,500 1966 St. Louis St. Louis, 31-17 20,500 1966 St. Louis St. Louis, 31-13 15,384 1967 Dallas St. Louis, 28-24 16,027 1968 St. Louis St. Louis, 52-20 14,201 1969 Dallas St. Louis, 34-7 36,432 1970 St. Louis Dallas, 28-24 12,695 1970 Dallas St. Louis, 16-6 36,605 1971 St. Louis Dallas, 31-13 28,253 1971 St. Louis St. Louis, 20-13 32,034 1972	Site Winner-Score Att. Year Site St. Louis St. Louis, 12-10 23,128 1966 St. Louis Dallas St. Louis, 31-17 20,500 1966 Dallas St. Louis St. Louis, 31-13 15,384 1967 Dallas Dallas St. Louis, 31-13 15,384 1967 Dallas St. Louis St. Louis, 28-24 16,027 1968 St. Louis Dallas St. Louis, 52-20 14,201 1969 Dallas Dallas St. Louis, 34-7 36,432 1970 St. Louis Dallas St. Louis, 16-6 36,605 1971 Dallas Dallas St. Louis Dallas, 31-13 28,253 1971 Dallas St. Louis St. Louis, 20-13 32,034 1972 Dallas	Site Winner-Score Att. Year Site Winner-Score St. Louis St. Louis, 12-10 23,128 1966 St. Louis Tie, 10-10 Dallas St. Louis, 31-17 20,500 1966 Dallas Dallas, 31-17 St. Louis St. Louis, 31-17 15,384 1967 Dallas Dallas, 46-21 Dallas St. Louis, 28-24 16,027 1968 St. Louis Dallas, 27-10 St. Louis St. Louis, 52-20 14,201 1969 Dallas Dallas, 24-3 Dallas St. Louis, 34-7 36,432 1970 St. Louis St. Louis, 20-7 St. Louis Dallas, 28-24 12,695 1970 Dallas St. Louis, 20-7 St. Louis Dallas, 28-24 12,695 1970 Dallas St. Louis, 38-0 Dallas St. Louis, 16-6 36,605 1971 St. Louis Dallas, 16-13 St. Louis Dallas, 31-13 28,253 1971 Dallas Dallas, 33-12 St. Louis St. Louis, 20-13		

1972 Results (4-9-1) 10 Baltimore 3 10 Washington 24 19 *Pittsburgh 25 19 Minnesota 17 3 *Washington 33 21 N.Y. Giants 27 10 *Chicago 27 6 Philadelphia 6 24 Dallas 33 7 *N.Y. Giants 13 10 Miami 31 6 *Dallas 27 24 *Los Angeles 14 24 *Phila. 23	1973 Schedule Sept. 16—@ Phila. Sept. 23—Wash. Sept. 20—@ Dallas Oct. 7—Oakland Oct. 14—Philadelphia Oct. 21—@ Wash. Oct. 28—N.Y. Giants Nov. 4—Denver Nov. 11—@ G. Bay Nov. 18—@ Giants Nov. 25—@ Cinn. Dec. 2—Detroit
193 TOTALS 303	Dec. 9—@ Atlanta

1972 TEAM LEADERS

RUSHING

	Att.	Yds.	Avg.	TD
Donny Anderson	153	536	3.5	4
Johnny Roland		414	3.9	2
Leon Burns		69	2.7	2
PAS	SING			
Att.	Comp.	Yds	. TD	Int.
Gary Cuozzo 158		89		11

Gary Cuozzo158	69	897	5	11
Jim Hart 119	60	857	5	5
Tim Van Galder 79	40	434	1	7

RECEIVING

	No.	Yds.	Avg.	TD
Johnny Roland	38	321	8.4	2
Walker Gillette	.33	550	16.7	2
Bobby Moore	29	500	17.2	3
Donny Anderson	28	298	10.4	2
Jackie Smith	26	407	15.7	2

WASHINGTON REDSKINS

Oct. 8 at Washington Dec. 9 at Dallas P. O. Box 17247 Dulles International Airport Washington, D. C. 20041 President — Edward B. Williams Publicity — Joe Blair Office Phone — 703/471-9100 Home Phone — 301/589-6773 Colors — Burgundy and Gold RFK Memorial Stadium — 53,039 Capacity



ALLEN

BROWN

1972 Record — Won 11, Lost 3 (Lost to Miami in Super Bowl VII, 14-7); All-Time Record (36 seasons) — Won 207, Lost 212, Tied 21.

Head Coach — George Allen (third season, 20-7-1); Assistants — Bill Austin, Dick Bielski, Ralph Hawkins, Paul Lanham, Ted Marchibroda, Jack Pardee, LaVern Torgeson, Charlie Waller.

l'aldee, Lavein folgeson, Oname Waner.								
	- SERIES HISTORY -							
			(Dallas	Leads	Series, 1	4-10-2)		
Year	Site	Winn	er-Score	Att.	Year	Site	Winner-Score	Att.
1960	Wash.	Wash	1., 26-14	21,142	1966	Wash.	Dallas, 31-30	50,927
1961	Dallas		28-28	17,500	1966	Dallas	Wash., 34-31	64,198
1961	Wash.		1., 34-24	21,451	1967	Wash.	Dallas, 17-14	50,566
1962	Dallas		35-35	15,730	1967	Dallas	Wash., 27-20	75,538
1962	Wash.		s, 38-10	49,888	1968	Wash.	Dallas, 44-24	50,816
1963	Wash.		1., 21-17	40,101	1968	Dallas	Dallas, 29-20	66,076
1963	Dallas		is, 35-20	18,838	1969	Wash.	Dallas, 41-28	50,474
1964	Dallas		is, 24-18	25,158	1969	Dallas	Dallas, 20-10	56,924
1964	Wash.		1., 28-16	49,219	1970	Wash.	Dallas, 45-21	50,415
1965	Dallas		is, 27-7	61,577	1970	Dallas	Dallas, 34-0	57,936
1965	Wash.		1., 34-31	50,205	1971	Dallas	Wash., 20-16	72,000
1303	Wash.	11031	1., 54-51	30,203	1971	Wash.	Dallas, 13-0	53.041
					1 1972	Wash.	Wash., 24-20	53,041
1	972 Results (11-3)		1973 Sch	edule	1972	Dallas	Dallas, 34-24	
24	Minnesota	21	Sept. 16-S	an Diego	1972*			65,136
24	°St. Louis	10	Sept. 23-@	St. L.	2023/25		Wash., 26-3	53,129
23	New England	24	Sept. 30-@	Phila.	*NFC	Champion	ship Game	
14	° Phila.	0	Oct. 8-Dall	as		1072	TEAM LEADER	
33	St. Louis	3	Oct. 14-@	Giants		1972	TEAM LEADER	5
24 23	°Dallas N.Y. Giants	20 16	Oct. 21-St.	Louis			RUSHING Att. Yds.	Avg. TD
35	N.Y. Jets	17	Oct. 28-@	N. O.	Larry	Brown .		4.3 8
	°N.Y. Giants	13	Nov. 5-@		Char	ley Harra	away 148 567	3.8 6
24	°Atlanta	13	Nov. 11-S.				PASSING	
21	*Green Bay	16	Nov. 18-Ba		Billy	Kilmer	Att. Comp. Yd. 225 120 1.64	. TD Int.
23 24	Philadelphia Dallas	7	Nov. 22-@				59 39 63	
17	Buffalo	24	Dec. 2-N.Y			•	RECEIVING	
	1.0						No. Yds.	Avg. TD
336	TOTALS :	218	Dec. 9-@ 1	Danas	Char	ley Taylor	49 673	13.7 7

Roy Jefferson

Larry Brown

35

32 473

550

15.7 3

14.8 4

Dec. 16-Phila.

° Home Game

LOS ANGELES RAMS

Oct. 14 at Los Angeles 10271 West Pico Blvd. Los Angeles, Calif. 90064 President — Carroll Rosenbloom Publicity — Jack Geyer and Jerry Wilcox Office Phone - 213/277-4700 Home Phone -Gever 213/823-3517 Wilcox 714/962-3912 Colors - Royal Blue, Gold and White L. A. Memorial Coliseum - 76,000 Capacity

COWBOYS OPPONENTS



KNOX

HADL

1972 Record — Won 6, Lost 7, Tied 1; All-Time Record (35 seasons) - Won 214, Lost 200, Tied 19.

Head Coach - Chuck Knox (first season); Assistants - Lee Bennett, Tom Catlin, Jack Faulkner, Ray Malavasi, Ken Meyer, Ray Prochaska, Dick Vermeil, Jim Wagstaff.

- SERIES HISTORY -(Los Angeles Leads Series, 4-2)

Year	Site	Winner-Score	Att.	Year	Site	Winner-Score	Att.
1960	Dallas	L. A., 38-13	16,000	1969	L. Angeles	L. A., 24-23	79,105
1962	L. Angeles	Dallas, 27-17	26,907	1969*	Miami	L. A., 31-0	31,151
1967	Dallas	L. A., 35-13	75,229	1971	Dallas	Dallas, 28-21	66,595
*Playe	off Bowl Ga	me					

	2 Result	s	1973 Schedule
34 °N 13 31 34 Ph 15 °C 17 20 ° 10 41 °N	2 Result: (6-7-1) I. Orleans Chicago Atlanta *S. F. iladelphia incinnati Oakland Atlanta Ponver Jinnesota wy Orleans	14 13 31 7 3 12 45 7 16 45	Sept. 16—@ K. C. Sept. 23—Atlanta Sept. 30—@ S. F. Oct. 7—@ Houston Oct. 14—Dallas Oct. 21—Green Bay Oct. 28—@ Minn. Nov. 4—@ Atlanta Nov. 11—N. Orleans
26 S. 14 S 17	Francisco St. Louis Detroit OTALS		Nov. 18—S. F. Nov. 25—@ N. O. Dec. 2—@ Chicago Dec. 10—N.Y. Giants Dec. 16—Cleveland

1972 TEAM LEADERS

RL	SHING			
	Att.	Yds.	Avg.	TD
Willie Ellison	170	764	4.5	5
Jim Bertelsen	123	581	4.7	5
Bob Thomas	77	433	5.6	3
Larry Smith	60	276	4.6	2

PASSING

	Att.	Comp.	Yds.	TD	Int.
Roman Gabriel			2,027	12	
Pete Beathard	48	19	255	1	7

RECEIVING

	No.	Yds.	Avg.	TD
Jack Snow	30	590	19.7	4
Jim Bertelsen	29	331	11.4	1
Bob Klein	29	330	11.4	1
Lance Rentzel	27	365	13.5	1
Willie Ellison	23	275	11.9	1

NEW YORK GIANTS

Oct. 21 at Dallas Nov. 11 at New York

10 Columbus Circle New York, N. Y. 10019 President — Wellington T. Mara Publicity — Ed Croke Office Phone — 212/582-7272

Home Phone - 914/631-1631

Colors — Red, White and Blue

Yankee Stadium — 62,892 Cap.



WEBSTER

SNEAD

1972 Record — Won 8, Lost 6; All-Time Record (48 seasons) _ Won 333, Lost 228, Tied 29.

Head Coach — Alex Webster (fifth season, Won 27, Lost 29); Assistants — Jim Garrett, Matt Hazeltine, Jim Katcavage, Y. A. Tittle, Emlen Tunnell, Joe Walton, Ray Wietecha.

			DERIES F	IJJIOK					
	(Dallas Leads Series 13-8-2)								
Year	Site	Winner-Score	Att.	Year	Site	Winner-Score	Att.		
1960	New York	Tie, 31-31	55,033	1966	New York	Dallas, 17-7	62,735		
1961	Dallas	New York, 31-10	41,500	1967	Dallas	Dallas, 38-24	66.209		
1961	New York	Dallas, 17-16	60,254	1968	Dallas	New York, 27-21			
1962	Dallas	New York, 41-10	45,668	1968	New York	Dallas, 28-10	62,617		
1962	New York	New York, 41-31	62,694	1969	Dallas	Dallas, 25-3	58,964		
1963	New York	New York, 37-21	62,889	1970	Dallas	Dallas, 28-10	57,236		
1963	Dallas	New York, 34-27	29,635	1970	New York	New York, 23-20	62.938		
1964	Dallas	Tie. 13-13	33,225	1971	Dallas	Dallas, 20-13	68.378		
1964	New York	Dallas, 31-21	63,031	1971	New York	Dallas, 42-14	62,815		
1965	Dallas	Dallas, 31-2	59,366	1972	New York	Dallas, 23-14	62,725		
1965	New York	Dallas, 38-20	62,871	1972	Dallas	New York, 23-3	64,602		
1966	Dallas	Dallas, 52-7	60,010				01,002		

1

1972 Results (8-6)	1973 Schedule
(8-6) 16 Detroit 30 14 *Dallas 23 27 Philadelphia 12 45 *N. Orleans 21 23 San Francisco 17 23 San Francisco 17 26 *Washington 23 29 *Denver 17 13 St. Louis 7 62 *Phila. 10 10 Cincinnati 13 33 TOTALS 247 *Home Game * *	Sept. 16—Houston Sept. 23—Phila. Sept. 30—@ Cleve. Oct. 7—Green Bay Oct. 14—Washington Oct. 21—@ Dallas Oct. 28—@ St. L. Nov. 4—@ Oakland Nov. 11—Dallas Nov. 18—St. Louis Nov. 25—@ Phila. Dec. 2—@ Wash. Dec. 10—@ L. A. Dec. 16—Minnesota

1972 TEAM LEADERS

RUSHING

Att.	Yds.	Ava.	TD
Ron Johnson	1,182	4.0	9
Charlie Evans 91	317	3.5	4
Vin Clements	221	4.8	0
Joe Orduna	129	3.6	i

PASSING

		Att.	Comp.	Yds.	TD Int.	
	Snead		196	2,307		
Randy	Johnson	17	10	230	3 3	

RECEIVING

No	. Yds.	Ava.	TD
Bob Tucker	764	13.9	4
Ron Johnson	451	10.0	5
Dave Hermann	422	15.1	5
Rich Houston	468	17.3	3
Charlie Evans	182	7.0	ĩ

PHILADELPHIA EAGLES

Oct. 28 at Philadelphia Nov. 18 at Dallas

Broad St. and Pattison Ave. Philadelphia, Pa. 19148 President — Leonard H. Tose Publicity — Jim Gallagher Office Phone — 215/463-2500

Home Phone - 215/279-7989

Colors — Kelly Green and White Veterans Stadium — 65,720 Cap.



McCORMACK

GABRIEL

1972 Record — Won 2, Lost 11, Tied 1; All-Time Record (40 seasons) — Won 199, Lost 273, Tied 21.

Head Coach — Mike McCormack (first season); Assistants — Boyd Dowler, John Idzik, Dick LeBeau, John Mazur, Walt Michaels, John Sandusky, Jerry Wampfler.

aasnij	- SERIES HISTORY -							
			allas Leads					
Year	Site	Winner-Score	Att.	Year	Site	Winner-Score	Att.	
1960	Dallas	Phil., 27-25	18,500	1966	Phil.	Phil., 24-23	60.658	
1961	Dallas	Phil., 43-7	25,000	1967	Phil.	Phil., 21-14	60,740	
1961	Phil.	Phil., 35-13	60.127	1967	Dallas	Dallas, 38-17	55,834	
1962	Dallas	Dallas, 41-19		1968	Phil.	Dallas, 45-13	60,858	
1962	Phil.	Phil., 28-14	58,070	1968	Dallas	Dallas, 34-14	72,083	
1963	Phil.	Phil., 24-21	60,671	1969	Phil.	Dallas, 38-7	60,658	
1963	Dallas	Dallas, 27-20		1969	Dallas	Dallas, 49-14	71,509	
1964	Dallas	Phil., 17-14	55,972	1970	Phil.	Dallas, 17-7	59,728	
1964	Phil.	Phil., 24-14	60,671	1970	Dallas	Dallas, 21-17	55,736	
1965	Dallas	Phil., 35-24	56,249	1971	Phil.	Dallas, 42-7	65,358	
1965	Phil.	Dallas, 21-19		1971	Dallas	Dallas, 20-7	60,178	
1966	Dallas	Dallas, 56-7	69.372	1972	Dallas	Dallas, 28-6	55,850	
1000	Dunus	Danas, 507	03,072	1 1972	Phil.	Dallas, 28-7	65,720	
1 1	972 Results	1973	Schedule	15/2	1	Dunus, Lo i		
	(2-11-1)	Sent 16	-St. Louis		1972	TEAM LEADER	S	
6	Dallas	28 6. 22	—@ Giants			RUSHING		
17 12	°Cleveland °Giants	27 Sept. 23- 27 Sept. 30-					Avg. TD	
12	Washington		@ Buffalo	Ron	James	182 565	3.1 0	
3	°L. Angeles	34 001 14	-@ St. L.	Tony	Baker		3.6 0	
21	Kansas City	20	-@ Minn.	Larr	y Watkins	67 262	3.9 1	
3	New Orleans °St. Louis	21 0ct. 21- 6 0ct. 28-				PASSING		
18	Houston		N. England			Att. Comp. Yds.		
7	° Dallas	28 Nov. 11-		Johr	Reaves .			
10	N.Y. Giants	62	-@ Dallas	Pete	Liske	138 71 973	3 3 /	
	°Washington	22	-N.Y. Giants			RECEIVING		
12 23	°Chicago St. Louis	21 Nov. 25- 24 Dec. 2-					Avg. TD	
descent of the			W.Y. Jets		old Jackso		16.9 4	
145			–@ Wash.		Hawkins . old Carmi	A A A A A A A A A A A A A A A A A A A	17.1 I 13.8 2	
Hor	ne Game	1 Dec. 16-	- e wasn.		James	cilder Lo Lite	7.8 Î	

COWBOYS OPPONENTS CINCINNATI BENGALS

Nov. 4 at Dallas 200 Riverfront Stadium Cincinnati, Ohio 45202 President — John Sawyer Publicity - Al Heim Office Phone - 513/621-3550 Home Phone - 513/752-9116 Colors - Orange, Black and White Riverfront Stadium - 56,200 Cap.



BROWN

ANDERSON

1972 Record - Won 8, Lost 6; All-Time Record (five seasons) -Won 27, Lost 43, Tied 1,

Head Coach - Paul Brown (sixth season, Won 27, Lost 43, Tied 1); Assistants - Vince Costello, Jack Donaldson, Bill Johnson, Chuck Studley, Bill Walsh, Chuck Weber.

- SERIES HISTORY -

This is the first meeting between the Bengals and Cowboys.

1 1972 TEAM		
	1973 Schedule	1972 Results
RUSHI	Sept. 16-@ Denver	31 New England 7
,	Sept. 23—Houston	15 °Pittsburgh 10
Essex Johnson		6 Cleveland 27
Doug Dressler	Sept. 30—@ S. D.	21 *Denver 10
Jess Phillips	Oct. 7—Cleveland	23 Kansas City 16
HARD DATE OF THE PROPERTY OF T	Oct. 14—Pittsburgh	12 Los Angeles 15
PASSI	Oct. 21—Kan. City	30 °Houston 7
Att. Co	Oct. 28-@ Pitts.	17 Pittsburgh 40
Ken Anderson 301 I	Nov. 4-@ Dallas	14 °Oakland 20 19 °Baltimore 20
Virgil Carter 82	Nov. 11-@ Buffalo	19 °Baltimore 20 13 Chicago 3
RECEIVI	Nov. 18-N.Y. Jets	13 °N.Y. Giants 10
	Nov. 25-St. Louis	24 °Cleveland 27
No		61 Houston 17
Chip Myers57	Dec. 2-Minnesota	
Bob Trumpy44	Dec. 9-@ Cleveland	299 TOTALS 229
Doug Dressler	Dec. 16—@ Houston	*Home Game
Essex Johnson		

1972 TEAM LEADERS

RUSHING


	A	Ħ.	Yds	. Avg	. TD
Essex Johnson	23	2	825	3.6	4
Doug Dressler	12	8	465	4.4	6
Jess Phillips	4	8	207	4.3	1
PA	SSIN	G			
At	t. Co	mp.	Yd	s. TD	Int.
Ken Anderson 30	1 17	1	1,91	8 7	7
Virgil Carter 8	2 4	7	57	9 3	4
REG	EIVIN	١G			
	No.	Y	ds.	Avg.	TD
Chip Myers					
Bob Trumpy		50	0	11.4	2
Doug Dressler	39	34	8	89	1

420

14.4 2

COWBOYS OPPONENTS MIAMI DOLPHINS

Nov. 22 at Dallas 330 Biscayne Blvd. Miami, Fla. 33132 President — Joseph Robbie Publicity — Mike Rathet Office Phone — 305/379-1851 Home Phone — 305/966-3537 Colors — Aqua and Orange Orange Bowl — 80,010 Capacity



1972 Record — Won 14, Lost 0 (Defeated Washington in Super Bowl VII, 14-7); All-Time Record (seven seasons) — Won 49, Lost 46, Tied 3.

Head Coach — Don Shula (fourth season, 34-7-1); Assistants — Bill Arnsparger, Monte Clark, Tom Keane, Bill McPeak, Mike Scarry, Carl Taseff.

- SERIES HISTORY -

(Dallas Leads Series, 1-0)

 Year
 Site
 Winner-Score
 Att.

 1971*
 New Orleans Dallas, 24-3
 81,035

 *Super Bowl VI, Jan. 16, 1972

	1972 Results (14-0)		1973 Schedule
30 52 28	Kansas City "Houston Minnesota N.Y. Jets "San Diego "Buffalo Baltimore Buffalo "N. England "N.Y. Jets "St. Louis New England N.Y. Giants "Baltimore	10 13 14 17 10 23 0 16 0 24 10 21 13 0	Sept. 16—S. F. Sept. 23—@ Oakland Sept. 30—N. England Oct. 7—@ N. Y. Jets Oct. 15—@ Cleve. Oct. 21—Bulfalo Oct. 28—@ N. Eng. Nov. 4—N. Y. Jets Nov. 11—Baltimore Nov. 18—@ Bulfalo Nov. 22—@ Dallas Dec. 3—Pittsburgh Dec. 9—@ Balt.
	TOTALS 3 ne Game	171	Dec. 15-Detroit

1972 TEAM LEADERS

RUSHING

	Att.	Yds.	Avg.	TD
Larry Csonka	213	1,117	5.2	6
	190	1,000	5.3	12
Jim Kiick	137	521	3.8	5

PASSING

	Att.	Comp.	Yds.	TD	Int.
Earl Morrall	150	83	1,360		7
Bob Griese		53	638	4	4

RECEIVING

	No.	Yds.	Avg.	TD
Paul Warfield	29	606	20.9	3
Jim Kiick	21	147	7.0	1
Howard Twilley	20	364	18.2	3
Marlin Briscoe		279	17.4	4
Mercury Morris		168	11.2	0

COWBOYS OPPONENTS DENVER BRONCOS

Dec. 2 at Denver 5700 Logan Street Denver, Colo. 80216 President — Allan R. Phipps Publicity — Bob Peck Office Phone — 303/623-8778 Home Phone — 303/986-0772 Colors — Burnt Orange, Academy Blue and White Mile High Stadium — 51,656 Cap.



RALSTON

LITTLE

1972 Record — Won 5, Lost 9; All-Time Record (13 seasons) — Won 53, Lost 123, Tied 6.

Head Coach — John Ralston (second season, Won 5, Lost 9); Assistants — Max Coley, Joe Collier, Dick Coury, Jerry Frei, Bob Gambold, Myrel Moore, Doc Urich.

- SERIES HISTORY -

This is the first meeting between the Broncos and Cowboys.

1972 Results	1973 Schedule	1972 TEAM LE	ADERS	5	
(5-9)	Sept. 16—Cincinnati	RUSHING			
30 °Houston 17 14 San Diego 37 24 °Kan. City 45 10 Cincinnati 21 20 °Minnesota 23 30 Oakland 23 20 °Cleveland 27 17 N.Y. Giants 29 16 Los Angeles 10 20 °Oakland 37	Sept. 23—S. F. Sept. 30—Chicago Oct. 7—@ Kan. City Oct. 14—@ Houston Oct. 22—Oakland Oct. 28—@ Jets Nov. 4—@ St. Louis Nov. 11—San Diego	Att. Floyd Little 216 Bobby Anderson 72 Joe Dawkins 56 PASSING Att. Comp Chas. Johnson 238 132 Steve Ramsey 137 65	859 319 243	4.0 4.4 4.4 TD	9 1 2
20 Atlanta 23	Nov. 18—@ Pitts.	RECEIVING			
21 Kansas City 24 38 °San Diego 13	Nov. 25—Kansas City	No.		lvg.	TD
45 °N. England 21	Dec. 2—Dallas			7.4	34
325 TOTALS 350	Dec. 9—@ San Diego	Billy Masters 25	393 1	5.7	3
°Home Game	Dec. 16—@ Oakland			9.3	1
		Riley Odoms	320 1	5.2	1



The 1972 Season At A Glance

Cowboys 28, Eagles 6

At Dallas, September 17

DALLAS	0	7	14	7 28
PHILADELPHIA	3	3	0	<u>ه — ۵</u>
Eagles-Dempsey 30 fie	ld	goal	•	

Eagles—Dempsey 42 field goal. Cowboys—Sellers 37 pass from Morton

(Fritsch kick).

Cowboys-Alworth 13 pass from Morton (Fritsch kick).

Cowboys-Hill 3 run (Fritsch kick).

Cowboys-Newhouse | run (Fritsch kick). Attendance-55,850.

Team Statistics

	Cowboys	Eagles
First Downs		17
Net Yards Gained		315
Net Yards Rushing	154	70
Net Yards Passing	235	245
Passes		20-36
Passes Intercepted By		2
Punts-Average	3-37.0	4-44.0
Fumbles-Fumbles Lost	2-1	2-1
Penalties-Yards	10-85	7-57

Rushing

Cowboys—Hill, 17 for 65, 1 touchdown; Garrison, 9 for 35; Montgomery, 7 for 30; Newhouse, 4 for 23, 1 touchdown; Hayes, 1 for 1; Reeves, 1 for 0. Eagles—James, 13 for 28; Watkins, 9 for 24; Jackson, 1 for 7; Sullivan, 4 for 7; Hawkins, 1 for 3; Reaves, 1 for 2; Baker, 1 for minusel.

I for minus-1.

Passing

Cowboys—Morton, 13 of 26 for 235 yards, 2 touchdowns, 2 interceptions; Mont-

gomery, 0 of 1; Reeves, 0 of 2. Eagles—Reaves, 11 of 19 for 143 yards, 2 interceptions; Liske, 9 of 17 for 107 yards, 1 interception.

Receiving

Cowboys—Sellers, 3 for 88, 1 touchdown; Alworth, 3 for 46, 1 touchdown; Montgom-ery, 2 for 63; Hill, 2 for 16; Ditka, 1 for 14; Hayes, 1 for 5; Garrison, 1 for 3, Eagles—Jackson, 9 for 161; Hawkins, 3 for 43; James, 2 for 17; Bailey, 2 for 9; Ballman, 1 for 11; Sullivan, 1 for 6; Car-michael, 1 for 4; Watkins, 1 for minus-1.

Cowboys 23, Giants 14

At New York, September 24

DALLAS	. 7	3	3	10 23
NEW YORK	Ó	7	ō	7 - 14
Cowboys—Garrison 1	run	(Frit	sch	kick).
Cowboys—Fritsch 54 field goal.				
Giants-Houston 55 pass from Snead				
(Gogolak kick).				

Cowboys—Fritsch 13 field goal. Cowboys—Fritsch 8 field goal. Giants—Houston 94 pass from Snead

(Gogolak kick)

Cowboys-Alworth 3 pass from Morton (Fritsch kick).

Attendance-62,725.

Team Statistics

	Cowboys	Giants
First Downs		14
Net Yards Gained	297	355
Net Yards Rushing		84
Net Yards Passing		271
Passes		19-28
Passes Intercepted By	1	0
Punts-Average		3-51.3
Fumbles-Fumbles Lost	0-0	3-1
Penalties-Yards		4-20

Rushing

Cowboys-Hill, 20 for 91; Garrison, 15

for 44, I touchdown; Newhouse, I for 4. Giants-Ron Johnson, 14 for 42; Evans, 10 for 37; Randy Johnson, I for 4; Morri-son, I for 1.

Passing

Cowboys-Morton, 15 of 27 for 158 yards, 1 touchdown; Hill, 0 of 1. Giants-Snead, 19 of 256 for 298 yards, 2 touchdowns, 1 interception; Randy John-son, 0 of 1; Ron Johnson, 0 of 1.

Receiving

Cowboys—Parks, 4 for 49; Garrison, 4 for 43; Truax, 3 for 43; Hill, 2 for 5; Sell-ers, I for 15; Alworth, I for 3. Giants—Houston, 5 for 175, 2 touch-downs; Evans, 4 for 21; Ron Johnson, 4 for 15; Tucker, 3 for 42, Herrmann, 2 for 32; Dubon 1 for 12

33; Duhon, I for 12.

Packers 16, Cowboys 13 At Green Bay, October 1

GREEN BAY 3 7 0-13 7 3 3 --- 16 GREEN BAL Cowboys—Fritsch 46 field goal. Packers—Marcol 44 field goal. Packers—Brockington 2 run (Marcol kick). Cowboys—Fritsch 9 field goal. Cowboys—Garrison 10 run (Fritsch kick). Packers—Marcol 26 field goal. Packers—Marcol 22 field goal. Attendance-47.103.

Team Statistics

	Cowboys	Packers
First Downs		- H
Net Yards Gained		168
Net Yards Rushing		124
Net Yards Passing		44
Passes		4-18
Passes Intercepted By .	0	3
Punts-Average		6-48.0
Fumbles-Fumbles Lost		0-0
Penalties-Yards		Ī-5

Rushing

Cowboys-Hill, 18 for 87; Garrison, 14 for 51, 1 touchdown.

Packers-Brockington, 26 for 91, 1 touch-down; Lane, 12 for 33; Hunter, 2 for 0.

Passing

Cowboys-Morton, 16 of 27 for 169 yards, 3 interceptions.

Packers—Hunter, 4 of 17 for 53 yards; Staggers, 0 of 1.

Receiving

Cowboys—Alworth, 4 for 55; Garrison, 4 for 10; Hayes, 3 for 72; Hill, 3 for 18; Ditka, 1 for 8; Truax, 1 for 6. Packers—Glass, 2 for 31; Dale, 1 for 14;

Lane, I for 8.

Cowboys 17, Steelers 13

At Dallas, October 8

DALLAS				0 17 0 13
Steelers—Gerela 39 fie Cowboys—Fritsch 40 fi Steelers—Gerela 39 fie Steelers—Blount 35 fun (Gerela kick). Cowboys—Hill I run [I Cowboys—Sellers 55 p (Fritsch kick). Attendance—65,682.	eld Id o Ible Frit:	goal goal retu sch k	l. urn lick).	

Team Statistics

	Cowboys	Steelers
First Downs		14
Net Yards Gained		272
Net Yards Rushing		130
Net Yards Passing		142
Passes		12-39
Passes Intercepted By	1	2
Punts-Average		5-43.8
Fumbles-Fumbles Lost		3-1
Penalties-Yards	8-79	7-54

Rushing

Cowboys—Hill, 23 for 108, 1 touchdown; Garrison, 12 for 76; Hayes, 1 for 7; Mont-gomery, 3 for 2; Fugett, 1 for minus-2. Stealers—Pearson, 1 for 51; Bradshaw,

4 for 32; Fuqua, 7 for 29; Harris, 3 for 16; Bankston, 1 for 2.

Passing

Cowboys-Morton, 11 of 29 for 142 yards, 2 interceptions; Hill, 1 of 1 for 55 yards, 1 touchdown.

Steelers-Bradshaw, 12 of 39 for 166 yards, I interception.

Receiving

Cowboys—Hill, 4 for 27; Sellers, 2 for 75, 1 touchdown; Ditka, 2 for 36; Garrison, 2 for 30; Montgomery, 1 for 16; Hayes, 1 for 13.

Steelers—Shanklin, 5 for 64; Lewis, 3 for 54; D. Smith, I for 25; Fuqua, I for 9; Harris, I for 8; Pearson, I for 6.

Cowboys 21, Colts 0 At Baltimore, October 15

DALLAS	0	7	7	7 21
BALTIMORE	0	0	0	0 — 0
Cowboys-Hill I run	(Frite	sch k	ick).	
Cowboys-Hill 16 pa	ss fro	mΜ	ortoi	ר
(Fritsch kick).			× .	
Cowboys-Sellers 44 (Fritsch kick).	pass	11011	MO	rton

Attendance-58,992.

Team Statistics

	Cowboys	Colts
Total First Downs		14
Net Yards Gained		175
Net Yards Rushing		105
Net Yards Passing		70
Passes		13-26
Passes Intercepted By	I	2
Punts-Average	3-41.0	4-34.7
Fumbles-Fumbles Lost		4-2
Penalties-Yards	11-139	5-67

Rushing

Cowboys-Garrison, 19 for 85; Hill, 13 for 39, 1 touchdown; Newhouse, 1 for 7;

Monigomery, 4 for minus-6. Colts—McCauley, 11 for 36; Nottingham, 7 for 29; Doughty, 1 for 16; Unitas, 2 for 13; Havrilak, 1 for 8; Domres, 1 for 3.

Passing

Cowboys—Morton, 22 of 30 for 279 yards, 2 touchdowns, 2 interceptions. Colts—Unitas, 11 of 22 for 97 yards, 1

interception; Domres, 2 of 4 for 12 yards.

Receiving

Cowboys-Sellers,7 for 113, 1 touchdown;

Hill, 7 for 86, 1 touchdown; Garrison, 4 for 34; Parks, 3 for 33; Dirka, 1 for 13. Colts—T. Mitchell, 3 for 38; Doughty, 3 for 31; Havrilak, 2 for 14; McCauley, 2 for 1; Speyrer, 1 for 14; Nottingham, 1 for 8; L. Mitchell, 1 for 3.

Redskins 24, Cowboys 20

At Washington, October 22

DALLAS	3	7	0 — 20
WASHINGTON 0	7	10	7 - 24

Cowboys-Fritsch 13 field goal.

- Cowboys—Sellers 39 pass from Morton (Fritsch kick).
- Cowboys—Fritsch 12 field goal.
- Redskins-Brown 19 pass from Jurgensen (Knight kick)
- Cowboys—Garrison I run (Fritsch kick). Redskins—Brown 34 run (Knight kick).
- Redskins—Knight 42 field goal.

Redskins-Harraway 13 run (Knight kick). Attendance-53,039.

Team Statistics

Cowboys Redskins

Total First Downs	17
Net Yards Gained	296
Net Yards Rushing	124
Net Yards Passing	172
Passes 14-27	11-16
	2
Punts-Average 3-42.7	4-40.5
Fumbles-Fumbles Lost	2-1
Penalties-Yards 2-20	5-47

Rushing

Cowboys-Hill, 14 for 61; Garrison, 11 for 54, I touchdown; Montgomery, I for I. Redskins—Brown, 26 for 95, I touchdown; Harraway, 10 for 38, I touchdown; Jurgen-

Passing

son, I for minus-9.

Cowboys—Morton, 14 of 27 for 174 yards, 1 touchdown, 2 interceptions.

Redskins-Jurgensen, 11 of 16 for 180 yards, I touchdown.

Receiving

Cowboys—Hayes, 3 for 46; Hill, 3 for 11; Sellers, 2 for 45, 1 touchdown; Ditka, 2 for 20; Garrison, 2 for 18; Parks, 1 for 18; Al-

worth, 1 for 16. Redskins-Brown, 7 for 100, 1 touchdown; Taylor, 2 for 26; Smith, 1 for 28; Jefferson, 1 for 26.

Cowboys 28, Lions 24

At Dallas, October 30

DALLAS	 	7	0	7 28
DETROIT	 0	14	3	7 — 24

Cowboys—Parks 38 pass from Morton (Fritsch kick).

- Cowboys—Hill 33 pass from Morton (Fritsch kick).
- Lions—Landry 2 run (Mann kick). Cowboys—Montgomery I run

(Fritsch kick)

Lions—Taylor 40 pass from Landry (Mann kick).

Lions-Mann 17 field goal.

Cowboys—Montgomery 15 pass from

Morton (Fritsch kick). Lions-L. Walton 21 pass from Landry

(Mann kick) Attendance-65.378.

Team Statistics

Cowhovs

Lions

Total First Downs	19	14
Net Yards Gained		283
Net Yards Rushing	159	59
Net Yards Passing	206	224
Passes		12-21
Passes Intercepted By	0	1
Punts-Average	.3-39.6	5-41.0
Fumbles-Fumbles Lost	1-1	0-0
Penalties, Yards	8-60	1-5

Rushing

Cowboys-Hill, 20 for 81; Montgomery, 10 for 38, 1 touchdown; Garrison, 9 for 37; Newhouse, 2 for 3; Morton, 1 for 0; Reeves, I for 0.

Lions-Landry, 9 for 46, 1 touchdown: Owens, 2 for 7; Farr, 11 for 5; Taylor, 6 for 1.

Passing

Cowboys—Morton, II of 19 for 206 yards, 3 touchdowns, I interception. Lions—Landry, II of 20 for 217 yards, 2 touchdowns; McCullough, I of I for 23 vards.

Receiving

Cowboys—Garrison, 3 for 42; Parks, 2 for 53, 1 touchdown; Montgomery, 2 for 42, 1 touchdown; Fugett, 2 for 30; Hill, 1 for 3; Ditka, 1 for 6. Lions—Sanders, 3 for 82; Farr, 3 for 59; Taylor, 2 for 47, 1 touchdown; Walton, 2 for 30, 1 touchdown; Jessie, 1 for 17; Current 1 for 5

for 30, 1 touc Owens, 1 for 5.

Cowboys 34, Chargers 28

At San Diego, November 5

DALLAS 10	14	777	3 - 34
SAN DIEGO 0	0		21 - 28
	-		Z

Cowboys—Montgomery 54 fumble recovery (Fritsch kick).

Cowboys—Fritsch 25 field goal. Cowboys—Garrison 9 run (Fritsch kick). Cowboys—Ditka I pass from Morton

(Fritsch kick).

Cowboys-Morton 7 run (Fritsch kick).

- Chargers-Dicus 46 pass from Hadl (Partee kick).
- Chargers-Garrison 42 pass from Hadi (Partee kick).
- Chargers-Dicus 20 pass from Had! (Partae kick).

Cowboys—Fritsch 31 field goal. Chargers—Williams 47 pass from Hadl (Partee kick).

Attendance-54.476.

Team Statistics

Cowboys Chargers

First Downs 17	
Net Yards Gained	17 346
Net Yards Rushing Inn	144
Net Yards Passing	202
Passes 16-23	11-26
Passes Intercepted By 3	1
Punts-Average 4-35.5	5-42.6
Fumbles, Fumbles Lost 1-1	4-1
Penalties-Yards 7-52	3-45

Rushing

Cowboys—Garrison, 13 for 44, 1 touch-down; Hill, 10 for 25; Montgomery, 6 for 17; Reeves, 1 for 14; Morton, 2 for 5, 1 touchdown; Fugett, 1 for minus-5. Chargers—Garrett, 17 for 88; Edwards,

10 for 57; Hadl, 2 for minus-1.

Passing

Cowboys-Morton, 15 of 21 for 161 yards, 1 touchdown, 1 interception; Mont-gomery, 1 of 1 for 31 yards; Hill, 0 of 1. Chargers-Hadl, 11 of 26 for 211 yards,

4 touchdowns, 3 interceptions,

Receiving

Cowboys—Ditka, 4 for 36, 1 touchdown; Hill, 4 for 32; Sellers, 3 for 79; Garrison, 1 for 23, Parks, 1 for 23; Alworth, 1 for 8; Montgomery, 1 for 6; Hayes, 1 for minus-15;

Chargers-Dicus, 4 for 77, 2 touchdowns; Garrison, 3 for 52, 1 touchdown; Williams, 1 for 47, 1 touchdown; Edwards, 1 for 20; Garrett, 1 for 10; Mackey, 1 for 5.

Cowboys 33, Cardinals 24

At Dallas, November 12

DAL	LAS	 10	13	7	3 — 33
ST.	LOUIS	 0	10	7	7 24

Cowboys—Fritsch 27 field goal. Cowboys—Sellers 41 pass from Morton (Fritsch kick).

Cowboys-Hill 6 run (Fritsch kick). Cardinals-Smith 68 pass from Cuozzo

(Bakken kick)

Cowboys—Fritsch 14 field goal. Cowboys—Fritsch 50 field goal. Cardinals—Bakken 34 field goal. Cowboys—Waters 28 interception return (Fritsch kick).

Cardinals-Roland 12 pass from Cuozzo (Bakken kick).

Cowboys—Fritsch 38 field goal. Cardinals—Hayden i run (Bakken kick).

Attendance-65.218.

Team Statistics

Cowboys Cardinals

First Downs	16
Net Yards Gained	328
Net Yards Rushing	54
Net Yards Passing	274
Passes 16-28	15-38
Passes Intercepted By 2	i
Punts-Average 2-37.5	5-40.8
Fumbles-Fumbles Lost	2-1
Penalties-Yards	4-40

Rushing

Cowboys—Hill, 25 for 93, 1 touchdown; Garrison, 14 for 83; Newhouse, 7 for 52; Montgomery, 2 for 2.

Cardinals—Roland, 9 for 36; Anderson, 5 for 13; Moore, 1 for 8; Hayden, 1 for 1, 1 touchdown; Baynham, 2 for minus-4.

Passina

Cowboys-Morton, 16 of 28 for 197 yards, 1 touchdown, 1 interception.

Cardinals—Cuozzo, 15 of 37 for 282 yards, 2 touchdowns, 2 interceptions; Anderson, 0 of 1.

Receiving

Cowboys—Sellers, 7 for 111, 1 touch-down; Hill, 5 for 45; Garrison, 2 for 22; Parks, 1 for 12; Fugett, 1 for 7.

Cardinals—Smith, 5 for 110, 1 touch-down; Gillette, 3 for 59; Moore, 3 for 55; Anderson, 3 for 46; Roland, 1 for 12.

Cowboys 28, Eagles 7

At Philadelphia, November 19

DALLAS	10	7	9 — 28
PHILADELPHIA 7	0	0	0 — 7

Cowboys-Safety, Bradley tackled in end zone by Fugett and Washington.

Eagles—Watkins 15 run (Dempsey kick).

Cowboys-Garrison 3 pass from Morton (Fritsch kick)

Cowboys-Fritsch 42 field goal.

Cowboys-Niland end zone fumble recovery (Fritsch kick).

Cowboys-Safety, Smith centered out of end zone.

Cowboys-Hill 6 run (Fritsch kick).

Attendance-65.720.

Team Statistics

	Cowboys	Eagles
First downs	20	12
Net Yards Gained	321	126
Net Yards Rushing	163	120
Net Yards Passing	158	6
Passes	12-24	10-17
Passes Intercepted By	1	2
Punts-Average	3-28.3	2-39.5
Fumbles-Fumbles Lost	3-1	3-2
Penalties-Yards	8-50	6-44

Rushing

Cowboys-Hill, 15 for 100, 1 touchdown; Garrison, 11 for 48; Newhouse, 8 for 12; Morton, 1 for 3.

Eagles-Watkins, 10 for 61, 1 touchdown; James, 15 for 45; Reaves, 1 for 10; Baker, I for 4.

Passing

Cowboys-Morton, 11 of 21 for 167 yards, I touchdown, I interception; Staubach, 1 of 3 for 16 yards, 1 interception.

Eagles-Reaves, 10 of 16 for 85 yards. I interception; Liske, 0 of 1.

Receiving

Cowboys—Hayes, 3 for 56; Garrison, 3 for 28. I touchdown: Parks, 2 for 40; Fugett, 2 for 39; Hill, 2 for 20.

Eagles—James, 5 for 63; Jackson, 1 for 16; Hawkins, 1 for 10; Carmichael, 1 for 1; Sullivan, 1 for minus-2; Watkins, 1 for minus-3.

49ers 31. Cowboys 10

At Dallas, November 23

DALLAS	. 7	3	0	0 — 10	
SAN FRANCISCO	0	14	7	10 31	
Cowboys-Garrison 7 run (Fritsch kick).					
49ers—Vanderbundt 73 fumble return					
(Gossett kick).					
	<u> </u>		1.2 - L	1	

Gowboys—Fritsch 23 field goal.

49ers-Kwalick 12 pass from Spurrier (Gossett kick).

49ers—Gossett 18 field goal. 49ers—Vanderbundt 21 interception return (Gossett kick)

Attendance-65,124.

Team Statistics

	Cowboys	49ers
First Downs		17
Net Yards Gained		280
Net Yards Rushing		123
Net Yards Passing	201	157
Passes		16-24
Passes Intercepted By	0	2
Punts-Average	6-40.1	7-40.4
Fumbles-Fumbles Lost	3-2	2-1
Penalties-Yards		2-14

Rushing

Cowboys—Garrison, 12 for 57, 1 touch-down; Hill, 12 for 29; Staubach, 2 for 21. 49ers—V. Washington, 16 for 77: Schrei-ber, 9 for 26; Reed, 3 for 22; Willard, 5 for 0, 1 touchdown; Thomas, 1 for minus-2.

Passing

Cowboys—Morton, 18 of 34 for 255 yards, 2 interceptions; Staubach, 1 of 5 for 12 yards.

49ers-Spurrier, 16 of 24 for 177 yards, I touchdown.

Receiving

Cowboys—Garrison, 6 for 64; Sellers, 4 for 84; Parks, 4 for 70; Ditka, 3 for 24; Fugett, I for 13; Alworth, I for 12. 49ers—V. Washington, 6 for 31; Kwalick, 4 for 68, I touchdown; G. Washington, 2 for 49; Thomas, 2 for 17; Willard, I for 11; Schreiber, I for 1 Schreiber, 1 for 1.

Cowboys 27, Cardinals 6

At St. Louis, December 3

DALLAS	3	7	7	10 - 27		
ST. LOUIS	0	0		0 — 6		
Cowboys-Fritsch 29	field	αoa	I.			
Cowboys-Garrison	18 pa	ss fr	om N	forton		
(Fritsch kick).						
Cowboys-Garrison	Cowboys-Garrison 3 run (Fritsch kick).					
Cardinals—Smith 3 pass from Hart						
(Bakken kick blocked by Wright).						
Compose Consister 26 mars from Martin						

boys—Garrison 26 pass from Morton (Fritsch kick).

Cowboys—Fritsch 42 field goal. Attendance-49,787.

Team Statistics

	Cowboys	Cardinals
First Downs		10
Max Varde Gained		[4]
Not Varde Rushing	209	52
Net Yards Passing		89
D	11.73	14-36
Parror Intercepted BV		2
Dunks Augusta	2-39 5	8-31.9
Fumbles Fumbles Lost		7-4
Penalties-Yards	8-68	4-81

Rushing

Cowboys-Hill. 26 for 120; Garrison, 12 for 33, 1 touchdown; Staubach, 2 for 20; Newhouse, 3 for 11; Neely, 1 for 10; Fu-gett, 1 for 9; Morton, 3 for 6.

Cardinals-Roland, 8 for 34; Hayden, 6 for 7; Anderson, 3 for 7; Hart, 2 for 4.

Passina

Cowboys-Morton, 10 of 20 for 131 yards, 2 touchdowns, 2 interceptions; Stau-bach, 1 of 3 for 21 yards.

Cardinals-Hart, 13 of 30 for 98 yards. touchdown, 1 interception; Cuozzo, 1 of 6 for 6 yards.

Receiving

Cowboys—Alworth, 3 for 41; Hill, 3 for 23; Garrison, 2 for 44, 2 touchdowns; Sell-ers, 1 for 24; Ditka, 1 for 15; Fugett, 1 for Ε.

Cardinals-Roland, 6 for 24; Gillette, 4 for 46; Moore, 2 for 22; Smith, 2 for 12, 1 touchdown.

Cowboys 34, Redskins 24

At Dallas, December 9

DALLAS	4	14	3	3 — 34
WASHINGTON	0	3	7	14 — 24

Cowboys-Hill 10 run (Fritsch kick).

Cowboys—Hill 26 pass from Morton (Fritsch kick).

Cowboys-Garrison 25 run (Fritsch kick).

Redskins—Knight 16 field goal.

Cowboys—Morton 12 run (Fritsch kick).

Redskins—Taylor 10 pass from Kilmer (Knight kick).

Cowboys—Fritsch 36 field goal.

Redskins-Jefferson 10 pass from Kilmer (Knight kick).

Redskins—Taylor 6 pass from Kilmer (Knight kick).

Cowboys—Fritsch 26 field goal.

Attendance-65,136.

Team Statistics

Cowboys Redskins

First Downs 14	19
Net Yards Gained	312
Net Yards Rushing	143
Net Yards Passing	169

× _

Passes	14-29
Passes Intercepted By	0
Punts-Average	4-36.2
Fumbles-Fumbles Lost	4-2
Penalties-Yards	5-55

Rushing

Cowboys—Garrison, 10 for 121, 1 touchdown; Hill, 24 for 111, 1 touchdown; Morton, 1 for 12, 1 touchdown; Alworth, 1 for 2.

Redskins-Mul-Key, 8 for 60; Brunet, 19 for 57; Harraway, 12 for 26.

Passing

Cowboys—Morton, 7 of 17 for 61 yards, 1 touchdown.

Redskins—Kilmer, 14 of 29 for 178 yards, 3 touchdowns, 2 interceptions.

Receiving

Cowboys-Hill, 5 for 39, 1 touchdown; Alworth, 1 for 14; Garrison, 1 for 8.

Redskins—Taylor, 5 for 50, 2 touchdowns; Jefferson, 3 for 38, 1 touchdown; Mul-Key, 2 for 38; Smith, 2 for 35; Harraway, 1 for 9; Brunet, 1 for 8.

Giants 23, Cowboys 3

At Dallas, December 17

DALLAS NEW YORK		3	0	0 — 3 3 — 23
			-	3 - 23
Giants—Gogolak 49 fie	ld (goal	•	
Giants-Gogolak 22 fie	ld i	goal		
Cowboys-Fritsch 43 fi	eld	goa	1.	
Giants—Ron Johnson 9 (Gogolak kick).	pa	ss fre	om \$	nead
Giants—Houston 12 pa (Gogolak kick).	ss f	rom	Snea	ď
Giants—Gogolak 26 fie	ld (goal	•	

Attendance-64,602.

Team Statistics

	Cowboys	Giants
First Downs		25
Net Yards Gained		349
Net Yards Rushing		174
Net Yards Passing		175
Passes		16-28
Passes Intercepted By	1	3
Punts-Average	4-40.2	4-37.5
Fumbles-Fumbles Lost	3-1	2-0
Penalties-Yards		5-52

Rushing

Cowboys—Hill, 8 for 26; Garrison, 6 for 16; Newhouse, 2 for 4; Staubach, 2 for 4; Montgomery, 2 for minus-3.

Giants—Clements, 23 for 105; Johnson, 22 for 53; Thompson, 3 for 13; Orduna, 1 for 3; Morrison, 2 for 0; Snead, 1 for 0.

Passing

Cowboys—Morton, 6 of 11 for 61 yards, 2 interceptions; Staubach, 6 of 9 for 49 yards, 1 interception; Montgomery, 0 of 1.

Giants—Snead, 16 of 28 for 175 yards, 2 touchdowns, 1 interception.

Z touchdowns, I interception

Receiving

Cowboys—Hayes, 3 for 23; Garrison, 2 for 21; Hill, 2 for 9; Montgomery, 2 for 4; Ditka, 1 for 26; Sellers, 1 for 19; Newhouse, 1 for 8.

Giants—Johnson, 5 for 50, 1 touchdown; Herrmann, 3 for 39; Tucker, 3 for 39; Houston, 3 for 27, 1 touchdown; Clements, 2 for 20.

1972 Team Statistics

	DALLAS	OPP.
TOTAL FIRST DOWNS		217
By Rushing		81
By Passing		113
By Penalty	12	23
By Penalty TOTAL NET YARDS		3755
Total Offensive Plays	897	842
Avg Gain per Play	5.0	4.5
Avg Gain per Game		268.2
NET YARDS RUSHING	2124	1515
Total Rushing Plays		428
Avg Gain per Rush		3.5
Avg Gain per Game	151.7	108.2
NET YARDS PASSING	2342	2240
Lost Attempting Pass	31/238	32/268
Gross Yards Passing	2580	2508
Attempts/Completions	367/196	382/187
Parcent Completed	53.4	49.0
Had Intercepted Avg Net per Game PUNTS/AVERAGE PUNT RETURNS/AVERAGE	23	16
Ava Not per Game	167.3	0.001
PLINITS / AVERAGE	51/38.2	65/40.6
DUNT DETURNS AVERAG	F 78/4.8	15/2.7
KICKOFF RETURNS/AVG	50/21.6	52/24.5
MISC. RETURNS/YARDS	7/121	8/123
INTERCEPTS/AVG RET	14/13.3	23/13.1
PENALTIES/YARDS	90/841	59/586
FUMBLES/BALL LOST	27/15	40/17
TOTAL POINTS	319	240
Avg Points per Game .	22.8	17.1
Touchdowns	36	28
By Rushing	17	7
By Passing	16	18
Dy rassing	3	
By Returns	21/34	15/34
Field Goals	21/20	27/28
Conversions		21/20
Safety		U

Dallas Cowboys Final 1972 Statistics

RESULTS AND ATTENDANCE (10-4)

(W)	28	PHILADELPHIA	(55.850)	6
(W)	23	At N. Y. Giants	(62,725)	14
(L)	13	At Green Bay	(47,103)	16
(W)	17	PITTSBURGH	(65,682)	13
(\mathbf{W})	21	At Baltimore	(58,992)	0
111	20	At Washington	(53.039)	24
iŵ)	28	DETROIT	(65,378)	24
(W)	34	At San Diego	(54,476)	28
(W)	33	ST. LOUIS	(65,218)	24
(W)	28	At Philadelphia	(65.720)	7
(L)	10	SAN FRANCISCO	(65,124)	31
(W)	27	At St. Louis	(49,797)	6
(W)	34	WASHINGTON	165,136)	24
(L)	3	N. Y. GIANTS	(64,602)	23

SCORE BY QUARTERS

COWBOYS	83	101	76	59-319*
OPPONENTS	25	86	50	79—240

SCORING

Player	TDR	TDP	TDRt	FG	PAT	TP
Fritsch	. 0	0	0	21-36	36-36	99
Garrison	7	3	0	0-0	0-0	60
Hill	6	3	0	0-0	0-0	54
Sellers	0	5	0	0-0	0-0	30
M'tgomer	y I	1	1	0-0	0-0	18
Alworth	. 0	2	0	0-0	0-0	12
	2	0	0	0-0	0-0	12
Ditka		1	0	0-0	0-0	6
Newhouse		0	0	0-0	0-0	6
Niland		0	1	0-0	0-0	6
Parks		1	0	0-0	0-0	6
Waters		0	1	0-0	0-0	6
TOTALS		16	3	21-36	36-36	319*
OPP. TOT		18	3	15-34	27-28	240
*Includes	two	safei	ies.			

RUSHING

Player	Att.	Yds.	Avg.	Lg.	TD
Hill		1036	4.2	26	6
Garrison	167	784	4.7	41	Ž
Newhouse		116	4.1	19	1
Montgomery	35	81	2.3	10	1
Staubach	6	45	7.5	20	0
Morton	8	26	3.3	121	2
Reeves	3	14	4.7	14	0
Neely	1	10	10.0	10	0
Hayes	2	8	4.0	7	0
Fugett	3	2	0.7	9	Ó
Alworth	1	2	2.0	2	0
TOTALS		2124	4.3	41	17
OPP. TOT	428	1515	3.5	34t	7

R	EĊE	IVING			
Player 1 Hill	No.	Yds.		Lg.	TD
Hilí	43	364	8.5	33t	3
Garrison	3/	390	10.5	261	3
Sellers	31	653	21.1	55t	5
Parks Ditka	18	298 198	16.6	381	1
Hayes	16	200	13.3	26 29	1
Alworth	15	195	13.0	30	2
Montgomery Fugett Truax Newhouse	8	131	16.4	46	î
Fugett	7	94	13.4	29	ò
Truax	4	49	12.3	18	ŏ
Newhouse	1	8	8.0	8	Ó
TOTALS	96	2580	13.2	55t	
OPP. TOT	87	2508	13.4	94t	18
OPP. TOT1 Player No Bateman 51 OPP. TOT65	ruN	TING	A	1	
Player No	, 1	ds.		Lg. I	
	: -	949 636	38.2	6Î 63	0
	FPĈ	EPTIO			-
Player	No.	Yde	Avg. 22.0	La.	TD
Player Waters	6	132	22.0	56	1
Harris	3	40	13.3	23	ò
Harris Jordan Green	2	18	9.0	23 12	Õ
Green	. 2	1	0.5	1	0
Others: Lewis	- 171	15; Ho	wley I	/7; R	ел-
fro I/O.					
TOTALS	16	213 302	13.3	56 45	1
fro I/0. TOTALS OPP. TOT. 2 KICK	3	302	13.1	45	1
KICK Player Harris Newhouse Thomas Waters Others: Monto	No	Yde Yde	Ava	Lg.	τn
Harris	26	A15	23.7	44	10
Newhouse	18	382	21.2	30	ŏ
Thomas	2	50	25.0	30	ō
Waters	. 2	18	9.0	18	0
Others: Monto TOTALS OPP. TOT.	om	ery 1/	15; Fu	jett l	/0.
TOTALS	50	1080	21.6	44	Q
OPP. 101.	15	12/2	24.5	55	0
OPP. 101. Player Ni Harris IS Waters S TOTALS 28 OPP. TOT. 18 FIL Player 1-19		C VA	N 3 r Ava	1.0	TD
Harris 19) I	λ 79	2. Avg	21	ö
Waters 9	, ·	7 56	6.2	īż	ŏ
TOTALS 28	2	2 134	4.8	21	ŏ
OPP. TOT IS	5 2	6 41	2.7	14	ō
FIL	ELD	GOAL	.5		
Player 1-19 Fritsch 6-6 OPPONENT 3-4	20	-29 30	-39 40	-49 5	0+
Fritsch 6-6	5	-5 3	-6 5-	13 2	-6
OPPONENT 3-4	4	-7 4	-5 4-	15 0	-3
FRIISCH FGs	IBe	oldface	e, goo	31: 1	46)
(54, 13, 8) (40, 20 /2) (12 12 1	7)	140, 4	4, 50,	33) (27
14 50 32 391 1	42	401 1	23, 47,	29	47
50) (47 36 74)	147	777 VA			74,
OPP. FGs: 130	. 42	44.5	3) (45.	24) (44.
26, 22, 16, 27.	ii)"'	(39, 3	9, 50.	4 1) (48
48) (42, 43, 37)	14	3, 17)	(50) (34) (47
OPPONENT 3-4 FRITSCH FGS [54, 13, 8] (46, 39, 42) (13, 12, 1 4, 50, 32, 38) (50) (42, 36, 26) OPP. FGS: [30 26, 22, 16, 27, 4 48) (42, 43, 37) 42) (18) [49] (1	6)	22, 49	7, 22, 2	:6).	

PASSING

					1 1 1 3 3						
	A II .	Comp.	Pct.	Yds.	TD	Pct. TD	Lg.	Int.	Pct. Int.	Av. Gn.	TT/Lost
Morton	339	185	54.6	2396	15	4.4	46	21	6.2	7.1	23/179
Staubach	20	9	45.0	98	Ō	0.0	21	ż	10.0	4.9	8/59
HIII	3	1	33.3	55	1	33.3	55t	0	0.0	18.3	0/0
Montgomery	. 3	1	33.3	31	0	0.0	31	0	0.0	10.3	0/0
Reeves	2	0	0.0	0	0	0.0	0	0	0.0	0.0	0/0
	367	196	53.4	2580	16	4.4	55t	23	6.3	7.0	31/238
OPP. TOT.	382	187	49.0	2508	18	4.7	94t	16	4.2	6.6	32/268

SAN FRANCISCO, Dec. 23 — The Cowboys were in the NFL playoffs for the seventh year in a row, but this time as the "Wild Card" entry. For the first time since 1965, despite a 10-4 record, Dallas did not win its division title.

The 49ers looked as if they were out to repeat a 31-10 Thanksgiving Day victory over the Cowboys when Vic Washington returned the opening kickoff 97 yards for a touchdown. Larry Schreiber scored three more San Francisco touchdowns, and when Dallas took over on its 45 with 2:02 remaining, the score was 49ers 28, Cowboys 16.

In the space of one minute and 10 seconds Roger Staubach threw touchdown passes to Billy Parks and Ron Sellers. The most remarkable pressure comeback in Dallas history gave the Cowboys the victory, 30-28, and they were headed for the NFC finals at Washington.

Cowboys 30, 49ers 28						
Dallas	3	10	0	17	30	
San Francisco	7	14	7	0 —	28	
49ers — V. Washington 97 kickoff return (Gossett kick). Cowboys — Fritsch 37 field goal.						

49ers - Schreiber I run (Gossett kick).

49ers — Schreiber I run (Gossett kick).

Cowboys — Fritsch 45 field goal.

Cowboys - Alworth 28 pass from Morton (Fritsch kick).

49ers — Schreiber I run (Gossett kick).

Cowboys — Fritsch 27 field goal.

Cowboys — Parks 20 pass from Staubach (Fritsch kick).

Cowboys - Sellers 10 pass from Staubach (Fritsch kick).

Attendance — 61,214.

TEAM STATISTICS

(Cowboys	49ers
First Downs	22	13
Net Yards Gained	402	255
Net Yards Rushing	165	105
Net Yards Passing	237	150
Passes		12-22
Passes Intercepted By	2	2
Punts, Average		6-37.3
Fumbles, Fumbles Lost		5-I
Penalties, Yards		7-56

RUSHING

Cowboys — Hill, 18 for 125; Staubach, 3 for 23; Garrison, 9 for 15; Morton, 1 for 2.

49ers — V. Washington, 10 for 56; Schreiber, 26 for 52, 3 touchdowns; Thomas I for minus-3.

PASSING

Cowboys — Staubach, 12 of 20 for 174 yards, 2 touchdowns; Morton, 8 of 21 for 96 yards, 1 touchdown, 2 interceptions.

49ers — Brodie, 12 of 22 for 150 yards, 2 interceptions.

RECEIVING

Cowboys — Parks, 7 for 136, 1 touchdown; Garrison, 3 for 24; Alworth, 2 for 40, 1 touchdown; Sellers, 2 for 21, 1 touchdown; Montgomery, 2 for 19; Hayes, 1 for 13; Ditka, 1 for 9; Hill, 1 for 6; Truax, 1 for 2.

49ers — Riley, 4 for 41; G. Washington, 3 for 76; Schreiber, 3 for 20; V. Washington, 1 for 8; Kwalick, 1 for 5.

National Conference Finals

WASHINGTON, D. C., Dec. 31 — The Cowboys' reign as World Champions ended with a thud on the last day of 1972. For the Redskins, Billy Kilmer completed 14 of 18 passes for 194 yards and two touchdowns, both to Charley Taylor. Curt Knight kicked four field goals from distances of 18, 39, 46 and 45 yards. Larry Brown carried 30 times for 88 yards.

For the Cowboys, there were no miracles this time. Only Toni Fritsch's 35-yard field goal in the second quarter kept Dallas from being shut out for the first time in more than two years.

"We were never able to achieve the consistency this year that you need to be the champion," said Tom Landry. "That will be our major goal next time around."

"Well," said Lee Roy Jordan, staring at the locker room floor, "now we'll just have to go home and start thinking about next year."

Redskins 26, Cowboys 3

Dallas	0	3	0	0		3
Washington	0	10	0	16	_	26
Redskins - Knight 18 fie	eld goa	ıl.				
Redskins — Taylor 15 pa	ss from	n Kilmer	(Knight	kick).		
Cowboys - Fritsch 35 fi	eld go	al.				
Redskins — Taylor 45 pa	ss from	n Kilmer	(Knight	kick).		
Redskins — Knight 39 fie	eld goa	ıl.				
Redskins - Knight 46 fie	eld goa	d.				
Redskins — Knight 45 fie Attendance — 53,129.	ld goa	1.				

TEAM STATISTICS

	Cowboys	Redskins
First Downs		16
Net Yards Gained	169	316
Net Yards Rushing	96	122
Net Yards Passing	73	194
Passes	9-21	14-18
Passes Intercepted By	0	0
Punts, Average	7-43 1	4-36.0
Fumbles, Fumbles Lost	1-1	2-1
Penalties, Yards	4-30	4-38

RUSHING

Cowboys - Staubach, 5 for 59; Hill, 9 for 22; Garrison, 7 for 15. Redskins - Brown, 30 for 88; Harraway, 11 for 19; Kilmer, 3 for 15.

PASSING

Cowboys - Staubach, 9 of 20 for 98 yards; Hill, 0 of 1. Redskins — Kilmer, 14 of 18 for 194 yards, 2 touchdowns.

RECEIVING

Cowboys - Sellers, 2 for 29-; Garrison, 2 for 18; Hill, 2 for 11; Parks, I for 21; Alworth, I for 15; Ditka, I for 4. Redskins — Taylor, 7 for 146, 2 touchdowns; Harraway, 3 for 13;

Jefferson, 2 for 19; Brown, 2 for 16.

THE RECORDS

Cowboys Leaders By Years

		- KOOKI	5				
	F	USHING					NFL/ NFC
Year	Player	Att.	Yds.	Avg.	Long	TD	Rank
1960	Dupre, L. G.	104	362	3.5	18	3	20
1961	*Perkins, Don		815	4.1	47	4	6
1962	Perkins, Don	222	945	4.3	35	7	Š
1963	Perkins, Don	149	614	4.1	19	7	ıŏ
1964	Perkins, Don		768	4.4	59	6	5
1965	Perkins, Don		690	3.9	43	ŏ	7
1966	Reeves, Dan		757	4.3	67	8	6
1967	Perkins, Don		823	4.1	30	6	6
1968	Perkins, Don		836	4.4	28	4	6
1969	*Hill, Calvin	204	942	4.6	55	8	2
1970	*Thomas, Duane		803	5.3	47	5	8/5
1971	Thomas, Duane		793	4.5	56	Ĥ	11/7
1972	Hill, Calvin	245	1,036	4.2	26	6	7/3
			•				NFL/
	1	PASSING					NFC
Year	Player Att		Pct.	Yds.	TD	Int	Rank
1960	LeBaron, Eddie 22	5 111	49.3	1,736	12	25	8
1961	LeBaron, Eddie 23	6 120	50.8	1,741	14	16	9
1962	LeBaron, Eddie 16	695	57.2	1,436	16	9	ś
1963	Meredith, Don 31	D 167	53.9	2,381	17	18	10
1964	Meredith, Don 32	3 158	48.9	2,143	9	16	15
1965	Meredith, Don 30	5 141	46.2	2,415	22	13	8
1966	Meredith, Don 34	4 177	51.5	2,805	24	12	4
1967	Meredith, Don 25	5 128	50.2	1.834		16	8
1968	Meredith, Don 30	9 171	55.3	2,500	21	12	2°
1969	Morton, Craig 30	2 162	53.6	2,619	21	15	5
1970	Morton, Craig 20	7 102	49.3	1,819	15	7	5/4
1971	Staubach, Roger 21	120	59.7	1,882	15	4	1/1
1972	Morton, Craig 33	9 185	54.6	2,396	15	21	15/7
							NFL/
		ECEIVING					NFC
Year		-	ds.		Long	TD	Rank
1960	Doran, Jim		54	17.9	75	3	21
1961	Howton, Billy	, oc	85	14.0	53	4	6
1962	Howton, Billy		06	14.4	69	6	15
	Clarke, Frank	•• •	43	22.2	66	14	18
1963	Clarke, Frank	13 C	133	19.4	75	10	3
1964	Clarke, Frank	55 7	73	15.0	49	5	3
1965	*Haves, Bob	10 I'r	03	21.8	82	12	13
1966	Haves, Bob	54 I.Z	32	19.3	95	13	4
1967	Rentzel, Lance	ל טכ	96	17.2	74	8	4
1968	Rentzel, Lance	54 I,C	09	18.7	65	6	
1969	Rentzel, Lance	43 9	60	22.3	75	12	3
1970	Hayes, Bob	34 8	89	26.1	89		20
1971	Garrison, Walt		96	9.9	36	10 4	15/26
1972			64	8.5	33	2	23/10
				0.5	22	3	18/9

78

						NFL/
Year		INTING	A	1	Had	NFC
	Player	No.	Avg.	Long		d Rank
1960 1961	Sherer, Dave		42.5	67	1	7
1962	*Green, Allen		36.7 45.4	53 72	1 0	14 3
1963	Baker, Sam Baker, Sam		44.2	64	ŏ	7
1964	*Lothridge, Billy		40.3	75	ĩ	15
1965	Villanueva, Danny		41.8	58	ò	10
1966	Villanueva, Danny		39.2	58	ĭ	13
1967	Villanueva, Danny		40.4	57	Ó	9
1968	Widby, Ron		40.9	84	ō	5
1969	Widby, Ron		43.3	62	ŏ	2
1970	Widby, Ron		41.3	59	ĭ	10/2
1971	Widby, Ron		41.6	59	i	8/3
1972	•		38.2	61	ò	24/13
1772	Bateman, Marv	51	38.2	01	U	24/13
						NFL/
		ORING			.	NFC
Year	Player	TD	PAT	FG	Tot.	Rank
1960	Cone, Fred	0	21	6	39	27 22
1961	Clarke, Frank	9	0	0	54	
1962	Baker, Sam	0	50	14	92	6
1963	Baker, Sam	0	38	9	65	14
1964	*VanRaaphorst, Dick	0	28	14	70	13
1965	Villanueva, Danny	0	37	16	85	10
1966	Villanueva, Danny	0	56	17	107	2
1967	Hayes, Bob	11	0	0	66	16
1968	Clark, Mike	0	54	17	105	2
1969	Clark, Mike	0	43	20	103	. –
1970	Clark, Mike	0	35	18	89	12/8
1971	Clark, Mike	0	47	13	86	• • •
1972	Fritsch, Toni	0	36	21	99	7/3
						NFL/
	KICKO	FF RETU	RNS			NFC
Year	Player No.	Yds.	Avg.	Long	TD	Rank
1960	Franckhauser, Tom26	526	20.2	46	0	19
1961	*Marsh, Amos 26	667	25.7	79	0	13
1962	Marsh, Amos 29	725	25.0	101	I	10
1963	*Stiger, Jim 18	432	24.0	66	0	12
1964	*Renfro, Mel 40	1,017	25.4	65	0	7
1965	Renfro, Mel 21	630	30.0	100	1	4
	*Hayes, Bob 17	450	26.5	66	0	7
1966	Renfro, Mel 19	487	25.6	87	1	9
1967	Garrison, Walt 20	366	18.3	36	0	23
1968	Baynham, Craig 23	590	25.7	40	0	7
1969	*Flowers, Richmond. 11	283	25.7	30	0	29
1970	*Thomas, Duane 19	416	21.9	33	0	23/10
1971	Harris, Cliff 29	823	28.4	77	0	4/4
1972	Harris, Cliff	615	23.7	44	0	23/11

			GOALS				NFL/ NFC
Year		Att.		A		1	Rank
1960	Player Cone, Fred	13		• Avg .462		Long 45	12
1961			6			42	13
			6	.667			
1962	Baker, Sam		14	.519		53	3
	Baker, Sam	. 20	9	.450		53	12
1964	*VanRaaphorst, Dick	29	14	.483		43	8
1965	Villanueva, Danny	27	16	.593		41	7
1966	Villanueva, Danny	31	17	.548		37	8
1967	Villanueva, Danny	23	9	.391		34	14
1968	Clark, Mike	29	17	.586		50	7
1969	Clark, Mike	36	20	.555		47	5
1970	Clark, Mike	27	18	.667		43	7/4
1971	Clark, Mike Fritsch, Toni	25	13	.520		48	19/9
1972	Fritsch, Toni	36	21	.583		54	18/8
	p	INT D	ETURNS				NFL/ NFC
Year		lo.	Yds.	Avg.	1	TD	Rank
1960	·	3	131	10.1	Long 46		2
1961		4	71	5.1		0	
1962		8	45	5.6	19	0	14
1963		4	141	10.1	17	0	14
1964		2	418	13.1	45	0	6
1965		4	145		69	1	3
1966	· · · · · · · · · · · · · · · · · · ·	7	145	6.0 6.2	35	0	9
1967	Hayes, Bob		276	0.2	18	0	7
1968		5	312	20.8	69	1	2
1969	Hayes, Bob		179	20.8	90	2	1
1970	Hayes, Bob		116	7.7	50	0	3
1971		7	129	7.6	34 35	0	20/7
1972		9	78	4.1	21	0	11/4
	•	•		7.1	21	0	21/11
	11	ITERCI	EPTIONS				NFL/
Year		lo.	Yds.	Avg.	Long	**	NFC
1960	Bishop, Don		13	4.3	13	TD	Rank
	Franckhauser, Tom		ii	3.7	9	0	25
1961	Bishop, Don	8	172	21.5	57	0	25
1962	Bishop, Don	-	134	22.3	44	0	2
1963	Green, Cornell	7	211	30.1	55	0	9
1964	*Renfro, Mel	7	Ĩio	15.7	39	1	6
1965	Green, Cornell		49	16.3	43	ò	4
.,05	Livingston, Warren		5	1.7	5	ŏ	27
	*Logan, Obert	3	5	1.7	3	ŏ	27 27
1966	Green, Cornell	4	88	22.0	41	ĭ	21
1967	Green, Cornell	7	52	7.4	28	ò	7
	Renfro. Mel	7	38	5.4	30	ŏ	9
1968	Howley, Chuck		115	19.2	58	ĭ	11
1969	Renfro, Mel		115	11.8	41	ò	1
1970	*Waters, Charlie		45	9.0	20	ŏ	16/9
1970	Adderley, Herb	5 6	182	30.3	46	0	
1971		-			40 56	U I	9/4
14/2	Waters, Charlie	6	132	22.0	20	1	7/3

Cowboys Statistical History

(ALL FIGURES ARE PER GAME AVERAGE)

OFFENSE . 1960 1966 1967 1968 1969 1961 1962 1963 1964 1965 1970 1971 1972 30.0 31.1 29.7 33.6 34.1 No. Rushes 25.8 29.6 31.0 34.3 38.0 37.3 36.6 35.6 120.8 114.9 151.6 135.7 Yards Rushing 87.4 103.0 145.7 128.2 149.3 162.6 164.3 160.6 151.7 143.8 170.5 215.9 199.9 Yards Passing 175.3 190.1 205.1 176.3 216.1 203.3 174.6 199.0 167.3 350.9 304.5 264.6 285.4 367.5 335.6 365.5 365.8 320.0 338.9 359.6 319.0 30.1 27.1 26.8 28.9 25.9 29.5 29.8 28.5 25.4 21.2 25.B 26.2 Pass Comp. . . . 13 6 15.4 14.3 14.3 13.7 12.0 15.3 15.0 15.5 13.5 10.4 14 7 14.0 Had Int. 2.8 1.9 1.2 1.5 1.7 1.3 10 2.0 13 1.3 1.0 1.1 1.6 46.4 51.8 54.4 Pct. Comp. 46.0 50.9 52.6 53.3 47.5 50.4 53.2 50.2 57.1 53.4 TD Passes 1.9 1.4 1.6 2.2 1.4 0.7 1.8 2.0 1.8 1.5 1.3 1.6 1.1 21.2 First Downs 17.6 17.7 16.4 15.1 20.5 18.6 19.6 16.4 15.0 17.1 20.6 18.3 28.4 21.8 17.9 23.2 31.8 24.4 30.8 26.4 21.4 29.0 22.8 Points Scored 14.8 16.9 2.9 4.0 3.2 3.9 3.1 2.5 3.6 2.6 Touchdowns 1.9 2.1 3.6 2.9 2.1 1.9 2.0 1.9 2.4 FG Attempts 1.1 1.7 1.9 1.4 2.1 2.2 1.6 2.6 2.6 0.5 0.6 1.0 1.1 1.2 0.6 1.2 1.4 1.3 1.3 1.5 FGs Made 0.5 1.0 5.2 4.6 4.8 4.2 4.5 4.9 No. Punts 5.0 4.4 4.1 5.1 5.6 4.0 3.6 41.3 39.2 40.4 40.9 Punting Avg. 41.3 36.7 45.4 44.2 38.9 43.3 41.3 41.6 38.2 1.8 3.3 2.3 2.1 2.8 2.2 1.6 1.9 1.5 2.0 2.1 2.1 1.9 Fumbles 1.4 1.2 0.7 1.0 1.0 0.9 Fumbles Lost 1.4 15 1.4 1.1 0.9 1.5 1.1 5.2 3.4 4.4 4.8 6.9 5.6 5.9 5.8 5.5 5.8 6.2 6.7 4.4 Penalties 50.7 58.9 56.1 53.6 60.0 66.7 68.0 60.1 Yards Penalized 50.0 30.5 45.6 44.8 68.0 Yds. Lost Att. 35.9 22.0 21.0 17.8 to Pass 23.7 18.4 17.4 23.6 26.4 26.1 21.1 17.2 17 0 3.1 4.9 3.9 3.0 3.0 2.4 3.1 2.2 Times Trapped 2.8 2.3

DEFENSE 1960 1962 1963 1964 1965 1966 1967 1968 1969 1970 1971 1972 1961 27.6 29.6 25.2 30.6 . . 37.3 31.3 30.1 25.4 24.2 26.4 22.4 No. Rushes 32 4 32.5 186.8 77.2 108.2 107.9 107.4 103.1 84.0 85.3 75.0 118.3 81.7 Yds. Rushina 154.4 149.6 Yds. Passing 177.5 173.6 262.4 230.8 160.4 196.3 170.1 199.3 174.1 189.8 159.0 166.0 160.0 299.4 254.1 276.5 259.5 265.5 277.3 247.7 268.2 364.3 328.0 370.3 380.4 267.9 Total Yards 30.1 27.3 32.8 23.3 31.2 28.8 26.9 30.3 32.6 34.4 30.5 32.7 28.5 Pass Att. 15.1 18.6 15.7 16.8 13.8 14.9 13.4 Passes Comp. 13.3 12.0 16.6 14.4 12.3 14.6 1.7 1.3 1.2 2.1 1.9 1.8 1.7 1.9 1.1 1.3 1.8 1.4 1.9 Opp. Had Int. 49.6 49.0 46.4 53.9 51.4 51.3 48.4 Pct. Comp. 49.8 51.5 53.4 50.I 45.6 48.4 0.7 1.3 1.8 1.5 2.4 2.2 1.6 1 2 1.2 1.5 1.4 1.6 1.1 **TD** Passes 18.0 15.1 17.1 15.8 16.9 14.4 14.5 14.6 14.3 15 5 First Downs 18.1 19.6 19.0 15.9 17.1 19.1 13.3 15.9 15.8 17 1 Points 30.8 27.1 28.7 27.0 20.6 20.0 2.0 2.1 2.5 1.6 2.0 1.7 1.8 Touchdowns 3.8 3.5 3.7 3.4 2.4 2.4 1.8 2.4 FG Attempts 2.1 2.0 1.6 2.3 1.9 2.0 2.2 1.6 1.6 1.7 1.8 0.9 0.6 0.6 0.6 1.2 1.1 1.1 1.4 1.0 1.2 FGs Made 0.9 1.1 1.2 5.1 5.5 5.8 5.3 4.6 4.6 No. Punts 4.2 3.1 4.5 3.7 5.7 5.1 5.6 41.3 45.5 40.6 41.5 43.5 42.9 42.4 42.5 40.5 42.2 41.1 41.5 40.6 Punting Avg. 1.8 2.1 2.4 1.6 1.9 2.6 1.6 1.9 1.5 1.6 1.8 2.9 2.9 Fumbles 1.2 Fumbles Lost 0.9 1.3 0.8 1.4 1.4 1.0 1.4 1.0 0.8 1.0 1.8 1.1 4.2 Penalties 6.0 2.7 4.0 3.7 5.4 3.6 4.5 4.6 3.9 4.1 5.0 4.4 41.9 Yds. Penalized 56.0 25.9 55.8 34.5 55.6 50.5 46.9 48.6 52.3 46.2 40.6 34.2 Yds. Lost Att. to Pass 14.6 14.6 23.2 22.5 30.0 26.2 28.5 32.3 22.4 24.0 19.1 16.4 11.5 4.3 3.2 3.7 3.9 2.9 3.1 2.3 **Times Trapped** 1.4 3.2 2.8

Dallas Cowboys All-Time Leaders

RUSHING

Player	Att.	Yds.	Avg.	Long	TD
1. Perkins, Don (1961-68)	1500	6217	4.1	59	42
2. Hill, Calvin (1969-72)		3023	4.3	55	26
3. Garrison, Walt (1966-72)	681	3017	4.4	41	19
4. Marsh, Amos (1961-64)	427	2065	4.8	71	14
5. Reeves, Dan (1965-72)	535	1990	3.7	67	25
6. Thomas, Duane (1970-71)	326	1596	4.9	56	16
7. Meredith, Don (1960-68)	242	1216	5.0	28	15

PASSING

Player A	Att.	Comp.	Pct.	Yds.	TD	Int,
1. Meredith, Don (1960-68)2	308	1170	50.7	17,199	135	111
2. Morton, Craig (1966-72)1	274	670	52.3	10,102	77	72
3. LeBaron, Eddie (1960-63)	692	359	51.9	5,331	45	52
4. Staubach, Roger (1969-72)	360	202	56.1	2,943	18	16

RECEIVING

Player	No.	Yds.	Avg.	Long	TD
1. Hayes, Bob (1965-72)	. 336	6817	20.3	95	67
2. Clarke, Frank (1960-67)	. 281	5214	18.6	80	50
3. Rentzel, Lance (1967-70)	183	3521	19.2	86	31
4. Howton, Billy (1960-63)	. 161	2368	14.7	69	17
5. Perkins, Don (1961-68)	146	1310	9.0	39	3
6. Reeves, Dan (1965-72)	129	1693	13.1	60	17
7. Norman, Pettis (1963-70)	. 124	1672	13.5	49	14
8. Garrison, Walt (1966-72)	. 122	1268	10.4	53	6

SCORING

Player	TD	PAT	FG	Totai
I. Hayes, Bob (1965-72)		<u> </u>		432
2. Clark, Mike (1968-71)		179	68	383
3. Clarke, Frank (1960-67)				306
4. Perkins, Don (1961-68)	45	—		270
5. Villanueva, Danny (1965-67)	—	134	42	260
6. Reeves, Dan (1965-72)		l (ru	in) —	253

PU	NTI	NG	
----	-----	----	--

PUN	ring			
Player	No.	Avg.	Long	Blk.
I. Sherer, Dave (1960)	57	42.5	67	1
2. Widby, Ron (1968-71)	247	41.8	84	2
3. Baker, Sam (1962-63)	128	40.5	72	0
4. Lothridge, Billy (1964)		40.3	75	I
5. Villanueva, Danny (1965-67)		40.3	58	1
6. Bateman, Marv (1972)	51	38.2	61	1
7. Green, Allen (1961)	61	36.7	53	1
INTERCE	PTIONS			
Player No.	Yds.	Avg.	Long	TD
I. Renfro, Mel (1964-72)40	434	10.9	90	2
2. Green, Cornell (1962-72)32	550	17.2	59	2
3. Howley, Chuck (1961-72)24	395	16.5	58	2
4. Bishop, Don (1960-63)	364	16.5	57	0
5. Gaechter, Mike (1962-69)21	420	20.0	100	1
6. Jordan, Lee Roy (1963-72)18	285	15.8	49	2
7. Tubbs, Jerry (1960-67)	176	11.7	44	0
PUNT RE	TURNS			
Player No.	Yds.	Avg.	Long	TD
1. Hayes, Bob (1965-72)	1147	11.2	90	3
2. Waters, Charlie (1970-72) 18	165	9.2	42	0
3. Renfro, Mel (1964-72)	842	7.8	69	1
4. Rentzel, Lance (1967-70)	152	6.3	27	0
5. Harris, Cliff (1970-72)	207	5.8	35	0
KICKOFF	RETURNS			
Player No.	Yds.	Avg.	Long	TD
I. Renfro, Mel (1964-72)	2246	26.4	100	2
2. Harris, Cliff (1970-72) 56	1460	26.1	77	0
3. Marsh, Amos (1961-64)	1561	24.0	101	1
4. Garrison, Walt (1966-72)41	813	19.8	36	0
FIELD	GOALS			
Player	Att.	Made	Pct.	Long
1. Clark, Mike (1968-71)		68	.581	50
2. Villanueva, Danny (1965-67)		42	.519	41
3. Fritsch, Toni (1971-72)		26	.591	54
4. Baker, Sam (1962-63)		23	.489	53
5. Van Raaphorst, Dick (1964)		14	.483	43
6. Cone, Fred (1960)		6	.462	45
7. Bielski, Dick (1961)		6	.667	42

,

COWBOYS RECORDS

Team Season Records

	MOST POINTS SCORED
Cowboys	
	FEWEST POINTS SCORED
Cowboys	
Cowboys	
	MOST TOUCHDOWNS SCORED 56 in 1966 — Opponents
Cowboys	
	FEWEST TOUCHDOWNS SCORED
Cowboys	
Cowboys	
	MOST FIRST DOWNS
Cowboys	274 in 1968 — Opponents
	FEWEST FIRST DOWNS
Cowboys	
Cowboys	
	MOST FIRST DOWNS RUSHING
Cowboys	
	FEWEST FIRST DOWNS RUSHING 57* in 1960 — Opponents
Cowboys	
COWDOYS	
• •	MOST FIRST DOWNS PASSING 144 in 1971 — Opponents
Cowboys	
A .	FEWEST FIRST DOWNS PASSING
Cowboys	
• •	MOST FIRST DOWNE BY DEMALTICE
Cowboys	
	FEWEDI FIRST DOWNS BY DENALTIES
Cowboys	
• •	MOST NET YARDS OFFENSE
Cowboys	5,145 in 1966 — Opponents 5.325 in 1963
• •	FEWEST NET YARDS OFFENSE
Cowboys	$3, 153^*$ in 1960 Opponente 3.468 in 1971
Cowboys	
0	MOST NET YARDS RUSHING
Cowboys	MOSI NET YARDS RUSHING 2,300 in 1970 — Opponents2,242* in 1960
Cowboys	
Cowboys	
C I	MOST NET YARDS PASSING
Cowboys	
Cowboys	
	*12 Games

	MOST TOTAL YARDS PASSING			
Cowboys			in	1962
	FEWEST TOTAL YARDS PASSING 2,388* in 1960 — Opponents 2,445 in 1970			
Cowboys		2,226	in	1970
Cowboys	2,445 in 1970			
C 1	MOST TIMES TACKLED PASSER 60 in 1966 - Opponents			
Cowboys	60 in 1966 — Opponents		iл	1964
C 1	MOST YARDS LOST ATTEMPTING TO PA	ISS		
Cowboys	503 in 1964 — Opponents		in	1966
C 1	FEWEST YARDS LOST ATTEMPTING TO	PASS		
Cowboys	238 in 1972 — Opponents		in	1963
C 1	MOST FUMBLES 46 in 1961 — Opponents			
Cowboys		40 in 1971	å	1972
^ 1	MOST FUMBLES LOST			
Cowboys	21 in 1961 & 1971 - Opponents		in	1971
<u> </u>	FEWEST FUMBLES			
Cowboys		21*	in	1960
Cowboys	21 in 1968 — Opponents		in	1968
	EEW/ECT DACC ATTEMBTC			
Cowboys	10 in 1966 — Opponents	11*	in	1960
	- Opponents	11 in 1963	&	1969
	MOST PASS ATTEMPTS			
Cowboys	422 in 1961 — Opponents		in	1967
	FEWEST PASS ATTEMPTS			
Cowboys			in	1960
	Opponents		in	1961
	MOST PASS COMPLETIONS			
Cowboys	217 in 1968 — Opponents	260	in	1967
	FEWEST PASS COMPLETIONS			
Cowboys		146*	în	1960
	Opponents	168	in	1961
	MOST PASSES INTERCEPTED			
Cowboys	29 in 1967 Opponents	33*	in	1960
	FEWEST PASSES INTERCEPTED			
Cowboys		14 in 1966	&	1971
Cowboys				
	MOST PENALTIES			
Cowboys		75	in	1964
	FEWEST PENALTIES			
Cowboys			in	1961
	MOST YARDS PENALIZED			
Cowboys			in	1964
	FEWEST YARDS PENALIZED			
Cowboys	FEWEST YARDS PENALIZED 		in	1961
	MOST PUNTS			
Cowboys		82	in	1969
	EEWEST PIINTS			
Cowboys			in	1961
•	*12 Games			

Team Single Game Records Includes Post-Season Games MOST POINTS

		MOST POINTS	_
Cowboys	59	vs. Detroit (59-13)	September 15, 1968
Opp.	54	Minnesota (54-13)	Öctober 18, 1970
Combined	86	vs. Buffalo (49-37)	September 19, 1971
		MOST FIRST DOWNS	
Cowboys	32	vs. Philadelphia	October 9, 1966
Opp.	29	Pittsburgh	October 22 1967
Opp.	27	FEWEST FIRST DOWNS	
Cowboys	8	vs. Cleveland	October 16 1960
Cowboys	•	vs. Pittsburgh	Mayamban 12 1041
		vs. Pittsburgn	November 12, 1901
		vs. St. Louis	December 10, 1961
		vs. Green Bay	November 29, 1964
	_	vs. Philadelphia	November 1, 1970
Орр.	5	Philadelphia	
-		MOST FIRST DOWNS RUSHIN	
Cowboys	16	vs. Washington	November 16, 1969
		vs. Washington	December 6, 1970
		vs. San Francisco	January 3, 1971
Opp.	15	Cleveland	December 3, 1961
		Pittsburgh	
		FEWEST FIRST DOWNS RUSHI	NG
Cowboys	0	vs. Philadelphia	November 1970
	Ö	Philadelphia	
Орр.	0	Pittsburgh	
		MOST FIRST DOWNS PASSIN	
• •			
Cowboys	23	vs. San Francisco	November 10, 1963
Орр.	21	Chicago	November 11, 1962
		FEWEST FIRST DOWNS PASSI	
Cowboys	3	vs. Cleveland	
		vs. St. Louis	
		vs. Washington	September 26, 1965
		vs. St. Louis	December 4, 1966
		vs. Minnesota	
		vs. Atlanta	October 11, 1970
		vs. Detroit	
		vs. Washington	
Opp.	2	Philadelphia	November & 1966
opp.	-	New York Jets	December 4, 1971
		MOST FIRST DOWNS BY PENAL	
Cowboys	5		
Cowboys	5	vs. Detroit	
~	-	vs. Philadelphia	December 10, 1967
Орр.	5	Cleveland MOST NET YARDS TOTAL OFFI	November 21, 1965
<u> </u>		MOSI NET TARDS TOTAL OFFI	ENSE
Cowboys	652	vs. Philadelphia	October 9, 1966
Орр.	527	St. Louis	
		FEWEST NET YARDS TOTAL OF	FENSE
Cowboys	126	vs. St. Louis	December 10, 1961
Opp.	63	Green Bay	October 24, 1965
		MOST NET YARDS RUSHING	G
Cowboys	276	vs. Washington	December 6, 1970
Opp.	289	Philadelphia	October 22 1941

		FEWEST NET YARDS RUSHII	NG
Cowboys	41	vs. San Francisco	
Орр.	7	Pittsburgh	
. .		MOST NET YARDS PASSIN	G
Cowboys	440	vs. Philadelphia	
Орр.	437	Chicago FEWEST NET YARDS PASSIN	November 18, 1962
Court	-10	vs. Green Bay	
Cowboys Opp.	-10	Green Bay	October 24, 1965
Opp.	—.	MOST GROSS YARDS PASSI	NG
Cowboys	460	vs. San Francisco	
Opp.	466	Chicago	
		FEWEST GROSS YARDS PASS	ING
Cowboys	42	vs. Green Bay	October 24, 1965
Орр.	27	New York Jets	December 4, 1971
	мо	ST YARDS LOST ATTEMPTING	TO PASS
Cowboys	66	vs. San Francisco	November 23, 1972
Орр.	79	Philadelphia	November 19, 1972
		MOST TIMES TACKLING PAS	SER
Cowboys	12	vs. Pittsburgh	November 22, 1966
Opp.	9	Green Bay	Uctober 24, 1965
		San Francisco	November 23, 1972
		MOST INTERCEPTIONS	Santambar 20 1940
Cowboys	7	vs. Philadelphia vs. Philadelphia	September 30, 1900
0	5	St. Louis	November 5 1961
Орр.	5	MOST FILMRI FS	
Cowboys	7	vs. New York Giants	October 11, 1971
Opp.	7	Washington	November 28, 1965
- F F -		St. Louis	December 3, 1972
		MOST FUMBLES LOST	
Cowboys	5	vs. New Orleans	November 3, 1968
		vs. New York Giants	October 11, 1971
Орр.	5	New York Giants	October 11, 1971
		MOST PENALTIES	0.1.1
Cowboys	13	vs. Philadelphia	
		vs. Washington	November 20, 1903
•		vs. Buffalo Chicago	November 1 1964
Орр.	11	FEWEST PENALTIES	November 1, 1704
C I	0	vs. St. Louis	December 10 1961
Cowboys	0	Pittsburgh	October 21 1962
Орр.	0	Philadolphia	December 5, 1965
		Philadelphia Detroit	December 26, 1970
		Miami	January 16, 1972
		MOST VARDS LOST ON PENA	LTIES
Cowboys	161	vs Washington	November 22, 1970
Opp.	149	Los Angeles	November 6, 1960
• • •		MOST PUNTS	
Cowboys	10	vs. Pittsburgh	November 12, 1961
•		vs. Detroit	October 13, 1963
		vs. Cleveland	October 17, 1965
Орр.	II	Los Angeles	September 30, 1962

Miscellaneous Records

INDIVIDUAL

- Most Consecutive Passes Completed Don Meredith, 10 vs. Philadelphia, Nov. 17, 1963; Craig Morton, 10 vs. Philadelphia, Oct. 19, 1969, and 10 vs. Baltimore, Oct. 15, 1972.
- Most Consecutive Passes Without an Interception Don Meredith, 166; (began vs. Phila., Dec. 5, 1965, ended vs. St. Louis, Oct. 16, 1966).

Most Consecutive Games to Rush for TD - Dan Reeves, 4 in 1966.

- Most Consecutive Games to Catch TD Passes Frank Clarke, 7 (final game of 1961 season, first six games in '62); Bob Hayes, 7 (final three games of 1965 season, first four games in 1966).
- Most Consecutive Games Intercept Pass Don Bishop, 5 in 1961.
- Most Consecutive PATs Mike Clark, 99 (last 17 in 1969, all 35 in 1970 and all 47 in 1971).
- Most Consecutive Games at Least One Pass Catch—Lance Rentzel, 36 (final six games of 1967 season, all of 1968 and 1969, first two games of 1970).
- Most Consecutive Games Kick FG—Mike Clark, 10 (Final nine games of 1969 season, first game of 1970).
- Most Consecutive Games Played Bob Lilly, all 168 from 1961 through 1972.

TEAM

Most Consecutive Games Intercept Pass — 28 (every game in '62 and '63).

- Most Consecutive PATs 138 ('69, '70, '71, '72).
- Most Consecutive Games Without Losing Fumble—2 in 1962; 2 in 1964; 2 in 1966, and 2 twice in 1970.

PAT record - 21 of 23 in '60 - last 17 straight.

29 of 29 in '61- all 29. 50 of 51 in '62 - first 33, last 17. 38 of 40 in '63 - first 32. 28 of 30 in '64 - last 23. 37 of 38 in '65 - last 24. 56 of 56 in '66 - all 56. 41 of 44 in '67 - first 8, last 1. 54 of 54 in '68 - all 54. 43 of 44 in '69 - first 26, last 17. 35 of 35 in '70 - all 35. 50 of 50 in '71 - all 50. 36 of 36 in '72 - all 36.

Individual Season Records

RUSHING

Most Yards Gained	1,036 — Calvin Hill		1972
Most Carries	245 — Calvin Hill		 1972
Best Avg. (50 plus carries).	5.6 — Amos Marsh	•	 1962
Most Touchdowns	11 — Duane Thomas		1971

PASSING

Most Attempts	344 — Don Meredith	1966
Most Completions	185 — Craig Morton	1972
Most Yards Gained	2,805 — Don Meredith	1966
Most Touchdowns	24 — Don Meredith	1966
Best Percentage	59.7 — Roger Staubach	1971
Most Interceptions	25 — Eddie LeBaron	1960
Best Avg. Gain Per Attempt	8.9 — Roger Staubach	1971
Poorest Percentage	37.7 — Don Heinrich	1960

37.7 — Don Heinrich 1960

RECEIVING

Most Receptions		 1964
Most Yards Gained	1,232 — Bob Hayes	 1966
	14 — Frank Clarke	 1962
Best Avg. Gn. Per Reception	32.2 — Frank Clarke	1960

SCORING

Most Points	107 — Danny Villanueva	1966
Most Touchdowns	16 — Dan Reeves	1966
Most PATs	56 — Danny Villanueva	1966
Most Field Goals	21 — Toni Fritsch	1972
Most PAT Attempts	56 — Danny Villanueva	
Most FG Attempts	36 — Mike Clark	1969
	Toni Fritsch	

DEFENSE

Most Unassisted Tackles		
Most Assisted Tackles	101 — Jerry Tubbs	1960
Most Tackles, Combined	152 — Lee Roy Jordan	1968
Most Intercepted Passes	10 — Mel Renfro	1969
Most Yds. Ret. Int. Passes	211 — Cornell Green (seven int.)	1963
Most Kickoff Returns	40 — Mel Renfro	1964
Most Yds. on Kickoff Returns I,	017 — Mel Renfro	1964
Most Punt Returns	32 — Mel Renfro	1964
Most Yards Punt Returns	418 — Mel Renfro	1964

Individual Single-Game Records

MOST YARDS GAINED RUSHING Calvin Hill vs. Washington Nov. 16, 1969 150 Cowboys 232 Opp. MOST CARRIES 30 Cowboys 27 Dick James, Washington Dec. 17, 1961 Opp. LONGEST RUN FROM SCRIMMAGE Amos Bullocks vs. Chicago Nov. 18, 1962 Cowbovs 73 Ed Sutton, N. Y. Giants Dec. 4, 1960 75 Opp. MOST PASSES ATTEMPTED Don Meredith vs. San Francisco Nov. 10, 1963 48 Cowboys Bill Wade, Chicago Nov. 18, 1962 46 Opp. Sonny Jurgensen, Washington Nov. 13, 1966 Tarkenton, (43) Wood (3), Giants Dec. 15, 1968 MOST PASSES COMPLETED 30 Cowboys Bill Wade, Chicago Nov. 18, 1962 28 Opp. MOST YARDS GAINED PASSING Don Meredith vs. San Francisco Nov. 10, 1963 Bill Wade, Chicago Nov. 18, 1962 Cowbovs 460 466 Opp. MOST TOUCHDOWN PASSES 5 Cowbovs Don Meredith vs. Philadelphia Oct. 9, 1966 Don Meredith vs. Philadelphia Sept. 29, 1968 Craig Morton vs. Philadelphia Oct. 19, 1969 Y. A. Tittle, N. Y. Giants Dec. 16, 1962 Opp. 6 LONGEST COMPLETION Don Meredith to Bob Hayes Cowboys 95 vs. Washington Nov. 13, 1966 94 Norm Snead to Rich Houston. Opp. N. Y. Giants Sept. 24, 1972 MOST PASSES HAD INTERCEPTED Eddie LeBaron vs. Philadelphia Sept. 30, 1960 Cowboys 5 Eddie LeBaron vs. St. Louis Nov. 5, 1961 Pete Liske, Philadelphia Sept. 26, 1971 Opp. 6 MOST PASS RECEPTIONS Lance Rentzel vs. Washington Cowboys 13 Lance Rentzel vs. Washington Nov. 19, 1967 J. R. Wilburn, Pittsburgh Oct. 22, 1967 12 Opp.

90

Combana	M 63	OST YARDS LOST ATTEMPTING TO PA Roger Staubach vs. St. Louis	
Cowboys Opp.	66	Ron Smith, Pittsburgh	
		MOST YARDS ON PASS RECEPTIONS	i i
Cowboys Opp.	246 195	Bob Hayes vs. Washington Raymond Berry, Baltimore	
opp.		• •	
<u> </u>		ST TOUCHDOWNS ON PASS RECEPTI	
Cowboys	4	Bob Hayes vs. Houston	
Орр.	3	Raymond Berry, Baltimore	Uct. 30, 1960
		Tommy McDonald, Philadelphia	Nov. 20, 1901
		Del Shofner, N. Y. Giants Joe Walton, N. Y. Giants	Dec. 16, 1962
		MOST POINTS SCORED	
Cowboys	24	Dan Reeves vs. Atlanta	Nov. 5, 1967
,		Bob Hayes vs. Houston	
		Calvin Hill vs. Buffalo	Sept. 19, 1971
		Duane Thomas vs. St. Louis	Dec. 18, 1971
Орр.	24	Dick James, Washington	Dec. 17, 1961
		MOST TOUCHDOWNS	
Cowboys	4	Dan Reeves vs. Atlanta	Nov. 5, 1967
		Bob Hayes vs. Houston	Dec. 20, 1970
		Calvin Hill vs. Buffalo	Sept. 19, 1971
		Duane Thomas vs. St. Louis	Dec. 18, 1971
Орр.	4	Dick James, Washington	Dec. 17, 1961
		MOST EXTRA POINTS CONVERTED	
Cowboys	8	Mike Clark vs. Detroit	Sept. 15, 1968
		Danny Villanueva vs. Philadelphia	Oct. 9, 1966
Орр.	7	Gerry Perry, St. Louis	Dec. 9, 1962
		MOST EXTRA POINTS ATTEMPTED	
Cowboys	8	Mike Clark vs. Detroit Danny Villanueva vs. Philadelphia	Sept. 15, 1968
		Danny Villanueva vs. Philadelphia	Oct. 9, 1966
Орр.	7	Sam Baker, Cleveland	Oct. 16, 1960
		Gerry Perry, St. Louis	Dec. 9, 1962
		MOST FIELD GOALS MADE	
Cowboys	4	Danny Villanueva vs. Cleveland	Nov. 24, 1966
Орр.	4	Ed Khayat, Washington	Oct. 9, 1960
		Tommy Davis, San Francisco	Nov. 20, 1960
		Sam Baker, Philadelphia	Dec. 5, 1965
		Fred Cox, Minnesota	Oct. 18, 1970
	_	MOST FIELD GOALS ATTEMPTED	N
Cowboys	7	Mike Clark vs. Chicago	INOV. 24, 1968
Орр.	7	Sam Baker, Philadelphia	Dec. 4, 1765
		LONGEST FIELD GOAL	c . c
Cowboys	54	Toni Fritsch vs. New York Giants	Sept. 24, 1972
Opp.	54	Pete Gogolak, New York Giants	Nov. 8, 1970

COWBOYS DEFENSE

Most unassisted tackles 12 — Lee Roy Jordan vs.
St. Louis
Most assisted tackles
Most tackles, combined 20 — Lee Roy Jordan vs.
St. Louis
Most interceptions
PhiladelphiaSept. 26, 1971
Most yds. gn. ret. int
Washington (two)Nov. 3, 1963
Longest ret. of int. pass100 — Mike Gaechter vs.
Philadelphia Oct. 14, 1962
Most kickoff returns 8 - Mel Renfro vs. Green Bay Nov. 29, 1964
Most yds. KO rets
Washington (4 returns) Nov. 22, 1964
Longest KO ret. 101 Amos Marsh vs.
Philadelphia
Ike Thomas vs. N. Y. Jets Dec. 4 1971
Most punt returns
Longest punt return
Most yds. punt returns
Pittsburgh (3 returns) Dec. 8, 1968

COWBOYS ATTENDANCE RECORDS

t

TOTAL ATTENDANCE

IOTAL ATTENDANCE						
Home Year Games (No.) 1960— 128,500(6)	Avg.	Percent Change	Road Games (No.)	Pre-Season P Games(No.)	ost-Season Games	Grand Total
1760 172,000 7	21,417 24,571	+33.9%	214,820(6)	120,284(6)		463,604
1962- 152,446(7)	21.778	-11.4%	251,443(7) 278,807(7)	97,584(5)	—	521,027
1963 188,727(7)	26,961	+23.8%	280,062 (7)	178,683 (5) 214,290 (5)		609,936
1964 268,661 7	38,380	+42.3%	356,339 71	207,751 (5)	_	683,079 832,751
1965— 388,912(7) 1966— 473,373(7)	55,559 67,625	+44.8%	366,390(7)	199,395(5)	65,569	1.020.266
1967 460.476 71	65,782	+21.7%	408,889 (7)	238,186(5)	75,504	1,195,952
1968- 470,110(7)	67,158	+ 2.1%	402,843(7) 401,626(7)	278,511(5) 300,909(6)	121,647	1,263,477
1969— 443,352 [7]	63,336	- 5.7%	434,477 (7)	300,909(6) 384,095(6)	104,458 100,472	1,277,103
1970— 411,531(7) 1971— 466,220(7)	58,790	- 7.2%	398,377(7)	347,327 (6)	212,847	1.370.082
1972 446.9901 7	66,603 63,856	+13.3%	416,043(7)	375,250 (6)	196,716	1,454,229
Totals 4,471,298(90)	49,681	- 4.1%	391,852 (7)	474,273 (7)	114,343	1,427,458
		_	4,601,968(90)	3,416,538(72)	991,556	13,481,360

*LARGEST CROWDS

Home

80,259 — Dallas 26, Cleveland 14; Nov. 24, 1966. 76,965 — Dallas 31, St. Louis 17; Dec. 4, 1966.

Awav

84,850 — Cleveland 42, Dallas 10; Nov. 2, 1969. 84,728 — Dallas 17, New Orleans 3; Nov. 3, 1968.

SMALLEST CROWDS

Home

+10,000 --- San Francisco 26, Dallas 14; Nov. 20, 1960. 12,692 --- Chicago 34, Dallas 33; Nov. 18, 1962.

Away

12,695 — Dallas 28, St. Louis 24; Dec. 15, 1963. 14,102 — St. Louis 52, Dallas 20; Dec. 9, 1962. *Cowboys-Rams played before 87,381 in pre-season, Aug. 8, 1969 in Los Angeles. #Estimated; no turnstiles in Cotton Bowl in 1960 and 1961.

Cowboys Longest Plays

LONG RUNS FROM SCRIMMAGE

73-Amos Bullocks vs. Chicago, Nov. 18, 1962 (TD).

71-Amos Marsh vs. New York, Oct. 15, 1961.

70-Amos Marsh vs. Washington, Nov. 4, 1962.

68-Les Shy vs. Philadelphia, Oct. 9, 1966.

67—Dan Reeves vs. Washington, Dec. 11, 1966 (TD).

64—Jim Stiger vs. Washington, Nov. 22, 1964.

59-Don Perkins vs. Pittsburgh, Sept. 27, 1964.

56-Frank Clarke vs. New Orleans, Nov. 12, 1967.

56—Duane Thomas vs. New England, Oct. 24, 1971 (TD).

55-Calvin Hill vs. New Orleans, Nov. 9, 1969.

LONG FORWARD PASSES

95-Don Meredith to Bob Hayes vs. Washington, Nov. 13, 1966 (TD).

89—Craig Morton to Bob Hayes vs. Kansas City, Oct. 25, 1970 (TD).

86-Craig Morton to Lance Rentzel vs. Philadelphia, Nov. 1, 1970 (TD).

85-Eddie LeBaron to Amos Marsh vs. Los Angeles, Sept. 30, 1962 (TD).

85-Roger Staubach to Bob Hayes vs. N. Y. Giants, Dec. 12, 1971 (TD).

84-Don Meredith to Pete Gent vs. Pittsburgh, Oct. 30, 1966 (TD).

LONG PUNTS

84-Ron Widby vs. New Orleans, Nov. 3, 1968.

75-Billy Lothridge vs. New York, Oct. 11, 1964.

75-Sam Baker vs. Los Angeles, Sept. 30, 1962.

71-Billy Lothridge vs. St. Louis, Sept. 12, 1964.

71-Sam Baker vs. New York, Dec. 16, 1962.

LONG PUNT RETURNS

90-Bob Hayes vs. Pittsburgh, Dec. 8, 1968 (TD).

69-Bob Hayes vs. St. Louis, Nov. 23, 1967 (TD).

69-Mel Renfro vs. Green Bay, Nov. 29, 1964 (TD).

63-Bob Hayes vs. New York, Dec. 15, 1968 (TD).

51-Mel Renfro vs. Cleveland, Oct. 4, 1964.

50-Bob Hayes vs. Washington, Nov. 16, 1969.

LONG KICKOFF RETURNS

101-Amos Marsh vs. Philadelphia, Oct. 14, 1962 (TD).

101-Ike Thomas vs. New York Jets, Dec. 4, 1971 (TD).

100-Mark Washington vs. Washington, Nov. 22, 1970 (TD).

100-Mel Renfro vs. San Francisco, Nov. 7, 1965 (TD).

89—Ike Thomas vs. Los Angeles, Nov. 25, 1971 (TD).

87-Mel Renfro vs. Pittsburgh, Oct. 30, 1966 (TD).

LONG INTERCEPTION RETURNS

100-Mike Gaechter vs. Philadelphia, Oct. 14, 1962 (TD).

90-Mel Renfro vs. St. Louis, Oct. 4, 1965 (TD).

86-Mike Gaechter vs. Washington, Nov. 3, 1963.

LONG FUMBLE RETURNS

97-Chuck Howley vs. Atlanta, Oct. 2, 1966 (TD).

84-Don Bishop vs. St. Louis, Oct. 28, 1962 (TD).

63—Jim Ridlon vs. Philadelphia, Dec. 6, 1964 (TD).

LONG RETURNS OF FIELD-GOAL ATTEMPTS

94—Jerry Norton vs. St. Louis, Dec. 9, 1962 (TD). 60—Mike Gaechter vs. Washington, Nov. 28, 1965 (TD).

60—Obert Logan vs. New York, Dec. 19, 1965 (TD).

Cowboys Big Days

RUSHING

(includes all 100-vard davs) 150-Calvin Hill vs. Washington, Nov. 16, 1969 (27 carries) 143-Duane Thomas vs. San Francisco, Jan. 3, 1971 (27 carries) 138—Calvin Hill vs. New Orleans, Sept. 28, 1969 (23 carries) 137-Don Perkins vs. N. Y. Giants, Oct. 11, 1964 (17 carries) 137-Don Perkins vs. St. Louis, Oct. 28, 1962 (24 carries) 135-Duane Thomas vs. Detroit, Dec. 26, 1970 (30 carries) 134-Duane Thomas vs. Kansas City, Oct. 25, 1970 (20 carries) 133-Don Perkins vs. Green Bay, Oct. 24, 1965 (22 carries) 123-Don Perkins vs. Cleveland, Dec. 3, 1961 (20 carries) 123-Duane Thomas vs. Washington, Dec. 6, 1970 (19 carries) 121-Walt Garrison vs. Washington, Dec. 9, 1972 (10 carries) 120-Calvin Hill vs. St. Louis, Dec. 3, 1972 (26 carries) 117-Amos Marsh vs. Cleveland, Dec. 2, 1962 (17 carries) 117—Calvin Hill vs. Philadelphia, Sept. 20, 1970 (25 carries) 117—Calvin Hill vs. Atlanta, Oct. 11, 1970 (29 carries) 115-Duane Thomas vs. Houston, Dec. 20, 1970 (17 carries) 114-Dan Reeves vs. Cleveland, Sept. 17, 1967 (18 carries) 112-Duane Thomas vs. New York Jets, Dec. 4, 1971 (14 carries) 111-Don Perkins vs. Cleveland, Nov. 24, 1966 (23 carries) 111-Don Perkins vs. Atlanta, Nov. 5, 1967 (2) carries) 111-Calvin Hill vs. Washington, Dec. 9, 1972 (24 carries) 109-Calvin Hill vs. New Orleans, Nov. 9, 1969 (13 carries) 109-Amos Marsh vs. Washington, Nov. 4, 1962 (10 carries) 109-Don Perkins vs. Washington, Sept. 29, 1963 (25 carries) 108-Don Perkins vs. Minnesota, Sept. 24, 1961 (17 carries) 108-Don Perkins vs. Pittsburgh, Oct. 21, 1962 (20 carries) 108-Dan Reeves vs. Washington, Dec. 11, 1966 (10 carries) 108-Calvin Hill vs. Pittsburgh, Oct. 8, 1972 (23 carries) 104-Duane Thomas vs. Washington, Nov. 22, 1970 (16 carries) 103-Don Perkins vs. Washington, Nov. 17, 1968 (13 carries) 102-Walt Garrison vs. N. Y. Giants, Oct. 27, 1969 (16 carries) 101-Duane Thomas vs. St. Louis, Nov. 7, 1971 (26 carries) 100-Calvin Hill vs. Philadelphia, Nov. 19, 1972 (15 carries)

PASSING

460-Don Meredith vs. 49ers, Nov. 10, 1963 (30 of 48). 406-Don Meredith vs. Redskins, Nov. 13, 1966 (21 of 29). 394-Don Meredith vs. Eagles, Nov. 6, 1966 (14 of 24). 358-Don Meredith vs. Giants, Sept. 18, 1966 (14 of 24). 349-Craig Morton vs. Houston, Dec. 20, 1970 (13 of 17). 345-Eddie LeBaron vs. Steelers, Sept. 24, 1960 (15 of 28). 326-Don Meredith vs. Cardinals, Dec. 11, 1965 (16 of 30). 306-Don Meredith vs. Eagles, Oct. 13, 1968 (21 of 38). 302-Don Meredith vs. Eagles, Nov. 17, 1963 (25 of 33).

Cowboys Big Days (Cont.)

RECEIVING

246-Bob Hayes vs. Redskins, Nov. 13, 1966 (9 catches).

241-Frank Clarke vs. Redskins, Sept. 16, 1962 (10 catches).

223-Lance Rentzel vs. Redskins, Nov. 19, 1967 (13 catches).

195-Bob Hayes vs. Giants, Sept. 18, 1966 (6 catches).

190—Frank Clarke vs. 49ers, Nov. 10, 1963 (8 catches). 187—Bob Haves vs. Houston, Dec. 20, 1970 (6 catches).

177—Bob Hayes vs. Eagles, Oct. 10, 1970 (8 catches).

170—Bob Hayes vs. Steelers, Oct. 22, 1967 (7 catches).

168—Frank Clarke vs. Giants, Oct. 20, 1963 (4 catches).

The Last Time . . .

Punt Returned for TD

By Cowboys — Bob Hayes (63 yds.) vs. New York Giants, Dec. 15, 1968.

By Opponent — Johnny Roland, St. Louis (74 yds.), Nov. 16, 1970.

Kickoff Returned for TD

By Cowboys — Ike Thomas (101 yds.) vs. New York Jets, Dec. 4, 1971.

By Opponent — Vic Washington, San Francisco (97 yds.), Dec. 23, 1972.

Intercepted Pass Returned for TD

By Cowboys — Charlie Waters (28 yds.) vs. St. Louis, Nov. 12, 1972. By Opponent —Skip Vanderbundt, San Francisco (21 yds.), Nov. 23, 1972.

Fumble Returned for TD

By Cowboys — John Niland (1 yd.) vs. Philadelphia, Nov. 19, 1972. By Opponent — Skip Vanderbundt, San Francisco (73 yds.), Nov. 23, 1972.

Punt Blocked

By Cowboys --- Tody Smith vs. Philadelphia, Nov. 14, 1971.

By Opponent — John Mooring, New York Jets, Dec. 4, 1971.

Shutout Scored

By Cowboys — Dallas 21, Baltimore 0, Oct. 15, 1972.

By Opponent — St. Louis 38, Dallas 0, Nov. 16, 1970.

PAT Unsuccessful

By Cowboys - Mike Clark vs. New Orleans, Nov. 9, 1969.

By Opponent — Jim Bakken, St. Louis, Dec. 13, 1972.

Cowboys Honors

COLLEGE ALL-STAR GAME

(Includes only rookies who later played for Cowboys)

- 1960—Fred Doelling, DB, Pennsylvania; Don Meredith, QB, Southern Methodist; Jim Mooty, RB, Arkansas; Don Perkins, RB, New Mexico.
- 1961-Glynn Gregory, HB, Southern Methodist; Bob Lilly, DT, Texas Christian.

1967-None.

1963—Sonny Gibbs, QB, Texas Christian; Lee Roy Jordan, LB, Alabama.

1964-Mel Renfro, DB, Oregon; Perry Lee Dunn, RB, Mississippi.

1965—Bob Hayes, WR, Florida A&M; Craig Morton, QB, California; Ralph Neely, T, Oklahoma; Roger Staubach, QB, Navy; Malcolm Walker, C, Rice; Russell Wayt, LB, Rice.

1966-Walt Garrison, RB, Oklahoma State; John Niland, G, Iowa.

1967-Phil Clark, DB, Northwestern.

1968-Dennis Homan, WR, Alabama; D. D. Lewis, LB, Mississippi State.

1969-Calvin Hill, RB, Yale.

- 1970-Bob Asher, T. Vanderbilt; Duane Thomas, RB, West Texas State; Charlie Waters. DB. Clemson.
- 1971-Ike Thomas, DB, Bishop; Bill Gregory, DT, Wisconsin.
- 1972—John Babinecz, LB, Villanova; Mike Keller, LB, Michigan; Robert Newhouse. RB. Houston.
- 1973-None.

PRO BOWL

- 1961-Jim Doran, WR (1st appearance).
- 1962-Dick Bielski, TE (1); Don Perkins, RB (1). 1963-Don Bishop, CB (1); Eddie LeBaron, QB (1); Bob Lilly, DE (1); Don Perkins. RB (2); Jerry Tubbs, LB (1).
 - 1964—Sam Baker, K (1); Lee Folkins, TE (1); Don Perkins, RB (3).
 - 1965-Bob Lilly, DT (2); Mel Renfro, S (1).

1966-Cornell Green, CB (1); Mel Renfro, S (2); Chuck Howley, LB (1); George Andrie, DE (1); Bob Lilly, DT (3); Bob Hayes, WR (1).

1967—George Andrie, DE (2); Cornell Green, CB (2); Bob Hayes, WR (2); Chuck Howley, LB (2); Bob Lilly, DT (4); Dave Manders, C (1); Don Meredith, QB (1); Don Perkins, RB (4); Mel Renfro, S (3).

đ

- 1970—George Andrie, DE (5); Calvin Hill, RB (1); Chuck Howley, LB (5); Lee Roy Jordan, LB (3); Bob Lilly, DT (7); Ralph Neely, T (2); John Niland, G (2; Mel Renfro, S (6).

1971-Bob Lilly, DT (8); John Niland, G (3); Mel Renfro, CB (7).

- 1972—Bob Lilly, DT (9); John Niland, G (4); Mel Renfro, CB (8); Cornell Green, S (4); Rayfield Wright, T_(1); Roger Staubach, QB (1); Ron Widby, P (1); Chuck Howley, LB (6); Duane Thomas (1, injured).
- 1973—Bob Lilly, DT (10, injured); Mel Renfro, CB (9); Cornell Green, S (5); John Niland, G (5); Calvin Hill, RB (2); Rayfield Wright, T, (2); Walt Garrison (1). ALL-PRO

1962-Don Perkins, RB (1), (AP, NEA); Jerry Tubbs, LB (1), (Sporting News).

1963—Chuck Howley, LB (1), (Sporting News)

1964-Frank Clarke, TE-WR I), (AP); Bob Lilly, DT (1), (AP, UPI, NEA); Jim Ridlon, DB (1), (Sporting News).

- 1965-Bob Lilly, DT [2], (AP, UPI, NEA, Sporting News); Mel Renfro, S (1), (NEA, Sporting News); Bob Hayes, WR (1), (Sporting News);
 1966-Bob Hayes, WR (2), (AP, UPI, NEA, Sporting News); Bob Lilly, DT (3), (AP, UPI, NEA, Sporting News); Cornell Green, CB (1), (AP, NEA, Sporting News); Dan Reeves, RB (1), (Sporting News); Ralph Neely, T (1), (Sporting News); Lee Roy Jordan, LB (1), (Spo News).

- 1967—George Andrie, DE [1], (Sporting News); Cornell Green, CB [2], (NEA, UPI, AP, Sporting News); Bob Hayes, WR [3], (Sporting News); Chuck Howley, LB (3), (AP, Sporting News); Bob Lilly, DT [4], (NEA, UPI, AP, Sporting News); Ralph, Neely, T [2], (UPI, AP, Sporting News); Mel Renfro, S [2], (Sporting News); Mel Renfro, Sporting News); Mel Renf News).
- 1968—Cornell Green, CB [3], [NEA]; Bob Hayes, WR [4], [AP]; Chuck Howley, LB [4], [AP, NEA]; Bob Lilly, DT [5], [AP, UPI, NEA]; Ralph Neely, T [3], [AP, UPI. NEA).
- UPI, NEA).
 1969—Cornell Green, CB 4, (UPI); Calvin Hill, RB (1), (AP, UPI); Chuck Howley, LB (5), (AP, UPI, NEA); Bob Lilly, DT (6), (AP, NEA); Ralph Neely, T (4), (AP, UPI, NEA); John Niland, G (1), (AP); Mel Renfro, S (3), (NEA).
 1970—Chuck Howley, LB (6), (PFWA, AP).
 1971—Bob Lilly, DT (7), (AP, PFWA, NEA); Mel Renfro, CB (4), (NEA); John Niland, G (2), (AP, PFWA); Rayfield Wright, T 1, (AP, PFWA).
 1972—Rayfield Wright, T (2), (PFWA, AP, UPI, NEA); John Niland, G (3), (AP); Blaine Nye, G (1), (NEA).

1972 All-NFL Team

(Selected by Professional Football Writers Association, Associated Press,

United Press International, Newspaper Enterprise Association)

OFFENSE

OFFENSE	
Gene Washington, San Francisco (PFWA, AP, UPI)	
Fred Biletnikoff, Oakland (AP, NEA)	
Otis Taylor, Kansas City (PFWA, UPI)	
Paul Warfield, Miami (NEA)	
Ted Kwalick, San Francisco (AP, NEA)	
Bob Tucker, New York Giants (PFWA, UPI)	
RAYFIELD WRIGHT, DALLAS (PFWA, AP, UPI, NEA)	
Bob Brown, Oakland (PFWA, UPI)	
George Kunz, Atlanta {NEA}	
Ron Yary, Minnesota (AP)	
Larry Little, Miami (PFWA, AP, UPI, NEA)	Guard
Gene Upshaw, Oakland (PFWA, UPI)	
JOHN NILAND, DALLAS (AP)	
BLAINE NYE, DALLAS (NEA)	
Forrest Blue, San Francisco (PFWA, AP, UPI)	
Len Hauss, Washington (NEA)	
Joe Namath, New York Jets (PFWA, UPI, NEA)	
Earl Morrall, Miami (AP)	
Larry Brown, Washington (PFWA, AP, UPI, NEA)	
O. J. Simpson, Buffalo (PFWA, AP, UPI, NEA)	Running Back
DEFENSE	
Claude Humphrey, Atlanta (PFWA, AP, UPI, NEA)	
Jack Gregory, New York Giants (PFWA, UPI, NEA)	
Bill Stanfill, Miami (AP)	
Joe Greene, Pittsburgh (PFWA, AP, UPI, NEA)	
Mike Reid, Cincinnati (PFWA, AP, UPI, NEA)	
Chris Hanburger, Washington (PFWA, AP, UPI, NEA)	Outside Linebacker
Dave Wilcox, San Francisco (PFWA, AP, UPI, NEA)	Outside Linebacker
Dick Butkus, Chicago (PFWA, AP, UPI, NEA)	
Jim Johnson, San Francisco (PFWA, AP, UPI, NEA)	Cornerback
Willie Brown, Oakland (PFWA, UPI, NEA)	Cornerback
Ken Ellis, Green Bay (AP)	Cornerback
Dick Anderson, Miami (PFWA, AP, UPI, NEA)	
Bill Bradley, Philadelphia (PFWA, AP, UPI, NEA)	
Chester Marcol, Green Bay (PFWA, AP, NEA)	Placekicker
Jerrel Wilson, Kansas City (PFWA)	Punter
Don Cockroft, Cleveland (NEA)	

1960 (0-11-1)

Tom Landry, Head Coach

*25	Philadelphia (18,500)	
14	Washington (21,142)	26
મં		
177	2011012 (101212)	369
	*25 14 * 7 10 * 7 *13 7 *14 7 31 14	14 Detroit (43,272)

1961 (4-9-1)

Tom Landry, Head Coach

w	*27		24
		Minnesota (20,500)	7
L	7	Cleveland (43,638)	25
W	28	Minnesota (33,070)	0
Ê.	*10	New York (41,500)	31
L	* 7	Philadelphia (25,000)	43
		New York (60,254)	
Ĺ		St. Louis (20,500)	
Ē		Pittsburgh (17,519)	
Ŧ		Washington (17,500)	
Ĺ.		Philadelphia (60,127)	
ī.		Cleveland (23,500)	
Ē		St. Louis (15,384)	
ĩ		Washington (21,451)	
-	236		380

1962 (5-8-1)

Tom Landry, Head Coach

т	*35	Washington (15,730)35	
		Pittsburgh (19,478)	
		Los Angeles (26,907)	
L	10	Cleveland (44,040)	
w	*41	Philadelphia (18,645)19	
W	42	Pittsburgh (23,106)	
L	*24	St. Louis (16,027)	
w	38	Washington (49,888)10	
L	*10	New York (45,668)	
L	*33	Chicago (12,692)	
L	14	Philadelphia (58,070) 28	
w	*45	Cleveland (24,226)	
L	20	St. Louis (14,102)	
L	31	New York (62,694)	
	398	402	

1963 (4-10)

Tom Landry, Head Coach

L	* 7	St. Louis (36,432)	4
L	*24	Cleveland (28,710)	Ł
L	17	Washington (40,101)	1
Ľ.	21	Philadelphia (60,671) 2	4
w	*17	Detroit (27,264)	4
L	21	New York (62,889) 3	7
L	21	Pittsburgh (19,047)	7
w	*35	Washington (18,838) 2	0
L	24	San Francisco (29,563) 3	L
w	*27	Philadelphia (23,694) 2	0
L	17	Cleveland (55,096)	7
L	*27	New York (29,653)	4
L		Pittsburgh (24,136)	
w		St. Louis (12,695) 24	
	305	37	

Cowboys All-Time Results

All-Time Regular Season Record: 98-76-6 Playoff Record: 8-8

LEAGUE PLAY

"-Designates Home Games

- Designates Home Games
1964 (5-8-1)
Tom Landry, Head Coach
1 * 4 St Louis (2) (AF)
L * 6 St. Louis (36,605)
17 Dittaburgion (25,158)
L 17 Filisburgh (35,594)
T *13 New York (33 324)
13 New Tork (33,324) 13
L *16 Cleveland (37,456)
Tom Landry, Head Coach L * 6 St. Louis (36,605)
W 24 Chicago (47,527) 10
W 31 New York (63,031) 21
L *14 Philadelphia (55,972) 17
L 16 Washington (49,219) 28
L *21 Green Bay (44,975) 45
L 14 Philadelphia (60,671)
W *17 Pittsburgh (35.271)
250 200
250 289
1965 (7-7)
Tom Landry, Head Coach
W *31 New York (59,366) 2
W *31 New York (59,366) 2 W *27 Washington (61,577) 7 L 13 St. Louis (32,034) 20 L *24 Philadelphia (54,240) 20
L 13 St. Louis (32,034) 20
L *24 Philadelphia (56,249) 35 L 17 Cleveland (80,451) 23
L 17 Cleveland (80,451) 23
L 3 Green Bay (48,311) 13 L 13 Pittsburgh (37,804) 22 W 39 San Erancica (20, (77))
L 13 Pittsburgh (37,804) 22
W *24 Pittsburgh (57 293)
L *17 Cleveland (76.251) 24
L 31 Washington (50,205)
W 21 Philadelphia (54,714) 19
W *27 St. Louis (38 499)
W 38 New York (62,871)
325
PLAYOFF BOWL GAME (Miami)
L 3 Baltimore (45 549)
1966 (10-3-1)
Tom Landry, Head Coach
W *52 New York (60,010) 7
W *28 Minnesota (64,116) 17
W 47 Atlanta (56,990) 14
W *56 Philadelphia (69.372) 7
T *10 St. Louis (50,673)
L 21 Cleveland (84,721) 20
W *52 Pittsburgh (58 453)
L 23 Philadelphia (60 658) 24
W 31 Washington (50 927)
Tom Landry, Head Coach W *52 New York (60,010) 7 W *28 Minnesota (64,116) 17 W 47 Atlanta (56,970) 14 *56 Philadelphia (69,372) 7 T *10 St. Louis (50,673) 10 L 21 Cleveland (84,721) 30 W *52 Pittsburgh (58,453) 21 L 23 Philadelphia (60,658) 24 W 1 Washington (50,927) 30 W 20 Pittsburgh (42,185) 7 W *26 Cleveland (80,259) 14 W 31 Washington (56,51) 17 L *31 Washington (64,198) 34 W 17 New York (62,735) 7 445
W *26 Cleveland (80 259)
W *31 St. Louis (76 965)
L *31 Washington (64 198)
W 17 New York (42 735)
445
1966 CHAMPIONSHIP GAME
(Dallas)
L 27 Green Bay (75,504)

Ŀ

1967 (9-5)

Tom Landry, Head Coach
Tom Landry, Head Coach W 21 Cleveland (81,039) 14 W 38 New York (56,209) 24 L *13 Los Angeles (75,229) 35 W 17 Washington (50,566) 14 W 14 New Orleans (64,128) 10 W 24 Pittsburgh (39,641) 21 W *37 Atlanta (54,751) 7 W 27 New Orleans (83,437) 10 L *20 Washington (75,538) 27 W *46 St. Louis (68,767) 21 L 17 Baltimore (60,238) 23 W *38 Philadelphia (55,834) 17 L 16 San Francisco (27,182) 24 342 268 1967 EASTERN CHAMPIONSHIP
W 38 New fork (66,207)
W 17 Washington (50 544) 14
W *14 New Orleans (44 128) 10
W 24 Pittsburgh (39,641) 21
L 14 Philadelphia (60,740) 21
W *37 Atlanta (54,751) 7
W 27 New Orleans (83,437) 10
L *20 Washington (75,538)
W *46 St. Louis (68,787)
L 17 Baltimore (60,238)
W -38 Philadelphia (55,834)
342 248
1967 EASTERN CHAMPIONSHIP
GAME (Delles)
1967 EASTERN CHAMPIONSHIP GAME (Dallas) W 52 Cleveland (70,786) 14 1967 CHAMPIONSHIP GAME (Green Bay)
1967 CHAMPIONSHIP GAME
(Green Bay)
L 17 Green Bay (50,861) 21
1968 (12-2)
Tom Landry, Head Coach
W *59 Detroit [61,382]
W *28 Cleveland (68,733)
W 45 Philadelphia (60.858) 13
W 27 St. Louis (48,296) 10
W *34 Philadelphia (72,083)
W 20 Minnesota (47,644)
L *17 Green Bay (74,604)
W 17 New Orleans (84,728)
1 101 New Orleans (04,720)
L *21 New York (72,163)
W 44 Washington (50,816) 24
W 44 Washington (50,816)
W *29 Washington (66,076)
W *28 Pittsburgh (55,069)
W 28 New York (62,617)
W *28 Pittsburgh [55,069]
1968 EASTERN CHAMPIONSHIP
1968 EASTERN CHAMPIONSHIP
1968 EASTERN CHAMPIONSHIP
431 186 1968 EASTERN CHAMPIONSHIP GAME (Cleveland) L 20 Cleveland (81,497)
431 1968 EASTERN CHAMPIONSHIP GAME (Cleveland) L 20 Cleveland (81,497)
431 1968 EASTERN CHAMPIONSHIP GAME (Cleveland) L 20 Cleveland (81,497)
431 1968 EASTERN CHAMPIONSHIP GAME (Cleveland) L 20 Cleveland (81,497)
431 1968 EASTERN CHAMPIONSHIP GAME (Cleveland) L 20 Cleveland (81,497)
431 1968 EASTERN CHAMPIONSHIP GAME (Cleveland) L 20 Cleveland (81,497)
431 1968 EASTERN CHAMPIONSHIP GAME (Cleveland) L 20 Cleveland (81,497)
431 1968 EASTERN CHAMPIONSHIP GAME (Cleveland) L 20 Cleveland (81,497)
431 1968 EASTERN CHAMPIONSHIP GAME (Cleveland) L 20 Cleveland (81,497)
431 1968 EASTERN CHAMPIONSHIP GAME (Cleveland) L 20 Cleveland (81,497)
431 1968 EASTERN CHAMPIONSHIP GAME (Cleveland) L 20 Cleveland (81,497)
431 1968 EASTERN CHAMPIONSHIP GAME (Cleveland) L 20 Cleveland (81,497)
431 1968 EASTERN CHAMPIONSHIP GAME (Cleveland) L 20 Cleveland (81,497)
431 1968 EASTERN CHAMPIONSHIP GAME (Cleveland) L 20 Cleveland (81,497)
431 1968 EASTERN CHAMPIONSHIP GAME (Cleveland) L 20 Cleveland (81,497)
431 1968 EASTERN CHAMPIONSHIP GAME (Cleveland) L 20 Cleveland (81,497)
431 1968 EASTERN CHAMPIONSHIP GAME (Cleveland) L 20 Cleveland (81,497)
431 1968 EASTERN CHAMPIONSHIP GAME (Cleveland) L 20 Cleveland (81,497)
431 1968 EASTERN CHAMPIONSHIP GAME (Cleveland) L 20 Cleveland (81,497)
431 1968 EASTERN CHAMPIONSHIP GAME (Cleveland) L 20 Cleveland (81,497)
431 186 1968 EASTERN CHAMPIONSHIP GAME (Cleveland) 1 20 Cleveland (81,497) 31 PLAYOFF BOWL GAME (Miami) 1 W 17 Minnesota (22,961) 13 1969 (11-2-1) Tom Landry, Head Coach W *24 St. Louis (62,134) 3 W *24 St. Louis (62,134) 3 W *1 Inwe Orleans (79,557) 17 W 38 Philadelphia (58,633) 17 W *49 Philadelphia (58,664) 3 10 Cleveland (84,850) 42 W *33 New Orleans (58,262) 14 Y 44 Washington (50,741) 28 L 23 Los Angeles (79,105) 24 T *24 San Francisco (62,348) 24 Y 10 Pittsburgh (24,970) 7 W *27 Baltimore (63,191) 10 369 223 1989 EASTERN CHAMPIONSHIP
431 186 1968 EASTERN CHAMPIONSHIP GAME (Cleveland) 1 20 Cleveland (81,497) 31 PLAYOFF BOWL GAME (Miami) 1 W 17 Minnesota (22,961) 13 1969 (11-2-1) Tom Landry, Head Coach W *24 St. Louis (62,134) 3 W *24 St. Louis (62,134) 3 W *1 Inwe Orleans (79,557) 17 W 38 Philadelphia (58,633) 17 W *49 Philadelphia (58,664) 3 10 Cleveland (84,850) 42 W *33 New Orleans (58,262) 14 Y 44 Washington (50,741) 28 L 23 Los Angeles (79,105) 24 T *24 San Francisco (62,348) 24 Y 10 Pittsburgh (24,970) 7 W *27 Baltimore (63,191) 10 369 223 1989 EASTERN CHAMPIONSHIP
431 186 1968 EASTERN CHAMPIONSHIP GAME (Cleveland) 1 20 Cleveland (81,497) 31 PLAYOFF BOWL GAME (Miami) 1 W 17 Minnesota (22,961) 13 1969 (11-2-1) Tom Landry, Head Coach W *24 St. Louis (62,134) 3 W *24 St. Louis (62,134) 3 W *1 Inwe Orleans (79,557) 17 W 38 Philadelphia (58,633) 17 W *49 Philadelphia (58,664) 3 10 Cleveland (84,850) 42 W *33 New Orleans (58,262) 14 Y 44 Washington (50,741) 28 L 23 Los Angeles (79,105) 24 T *24 San Francisco (62,348) 24 Y 10 Pittsburgh (24,970) 7 W *27 Baltimore (63,191) 10 369 223 1989 EASTERN CHAMPIONSHIP
431 186 1968 EASTERN CHAMPIONSHIP GAME (Cleveland) L 20 Cleveland (81,497) 31 PLAYOFF EOWL GAME (Miami) W 17 Minnesota (22,961) 13 1969 (11-2-1) Tom Landry, Head Coach 3 Y 24 St. Louis (62,134) 3 3 Y 24 St. Louis (62,134) 3 17 W *24 St. Louis (62,134) 17 17 W 38 Philadelphia (50,658) 7 17 W 44 Hanta (54,833) 17 17 W *33 New Orleans (79,567) 14 42 W *33 New Orleans (68,282) 14 10 W *33 New Orleans (56,264) 28 24 L 20 Los Angeles (79,105) 24 W *33 New Orleans (63,2191) 10 24 W *24 San Francisco (62,348) 24 17 Y *24 San Francisco (56,924) 10 369 Y *20 Washington (56,924) 10 369 223 1969 EASTERN CHAMPIONSHIP GAME (Dallas) 223

۰.

1970 (10-4)

1770 10-41 Tom Landry, Head Coach 17 W 17 Philadelphia [59,728) 7 W *28 N.Y. Giants [57,239) 10 L 7 St. Louis [50,728) 20 W *13 Atlanta (53,729) 20 W *13 Atlanta (53,728) 20 W *13 Atlanta (53,738) 20 W *13 Atlanta (53,736) 20 W *27 Kansas City (51,158) 16 W *27 Kansas City (51,158) 16 W *21 Philadelphia 155,736 17 L 20 N.Y. Giants (62,928) 23 L * 0 St. Louis (69,7182) 3 3 W 45 Washington (50,415) 21 W *16 Green Bay (67,182) 3 3 W *16 Green Bay (57,182) 3 3 W *16 Green Bay (57,182)
W 17 Philadelphia (59,728) 7 W *28 N.Y. Giants (57,239) 10 L 7 St. Louis (50,780) 20 W *13 Atlanta (53,611) 0 L 13 Minnesota (47,900) 54 W *21 Kansas City (51,158) 16 W *21 Philadelphia (55,736) 17 L 20 N.Y. Giants (62,928) 23 L * 0 St. Louis (69,323) 38 W 45 Washington (50,415) 21 W *16 Green Bay (67,182) 3 W *34 Washington (57,936) 0 W 6 Cleveland (75,458) 20 W *52 Houston (50,604) 10
VV 28 N.1. Glants (57,237)
W #13 Atlanta (52 (11)
1 13 Minnoroto 147 900) E4
W 27 Kanese City (E1 (E0) 1/
W *21 Philadelphia (55,734) 17
1 20 NY Giante (42 928) 22
L * 0 St Louis (69 323) 38
W 45 Washington (50.415) 21
W *16 Green Bay (67 182) 3
W *34 Washington (57,936) 0
W 6 Cleveland (75,458) 2
W *52 Houston (50,504) 10
299 221
1970 DIVISIONAL PLAYOFF (Dallas)
W 5 Detroit (73,167) 0
1970 NFC CHAMPIONSHIP GAME
(San Francisco)
W 17 San Francisco (59,625)10
SUPER BOWL V (Miami)
L 13 Baltimore (80,055)
1971 (11.3)
Tom Landry, Head Coach
Tom Landry, Head Coach W 49 Buffalo (46,206) 37
W 42 Philadelphia (45 358) 7
1 *16 Washington (72,000) 20
W *20 N Y Giants (48 378) 13
L 14 New Orleans (83 088) 24
W *44 New England (45 708) 21
L 19 Chicago (55 049) 23
W 16 St. Louis (50 486) 13
W *20 Philadelphia (60,178) 7 W 13 Washington (53,041) 0 W *28 Los Angeles (66,595) 21
W 13 Washington (53.041) 0
W 728 Los Angeles (66,595)
W *28 Los Angeles (66,595)
W *28 Los Angeles (66,595)
W 49 Buffalo 46,2061 37 W 42 Philadelphia (65,358) 7 L 16 Washington (72,000) 20 W*20 N. Y. Giants (88,378) 13 L 14 New Orleans (83,088) 24 W *44 New England (57,708) 21 L 19 Chicago (50,486) 13 W *44 New England (60,178) 7 W 13 Washington (53,041) 0 W *20 Philadelphia (60,675) 21 W *52 N. Y. Jets (66,689) 10 W *31 St. Louis (66,672) 12
W *28 Los Angeles (86,575)
406 222 1971 DIVISIONAL PLAYOFF
(Minnesota) W 20 Minnesota (49,100)
(Minnesota) W 20 Minnesota (49,100) 12 1971 NFC CHAMPIONSHIP GAME (Dallas) W 14 San Francisco (66,311) 3 SUPER BOWL VI (New Orleans) W 24 Miami (81,035) 3
(Minnesota) W 20 Minnesota (49,100) 12 1971 NFC CHAMPIONSHIP GAME (Dallas) W 14 San Francisco (66,311) 3 SUPER BOWL VI (New Orleans) W 24 Miami (81,035) 3
(Minnesota) W 20 Minnesota (49,100) 12 1971 NFC CHAMPIONSHIP GAME (Dallas) W 14 San Francisco (66,311) 3 SUPER BOWL VI (New Orleans) W 24 Miami (81,035) 3
(Minnesota) W 20 Minnesota (49,100) 12 1971 NFC CHAMPIONSHIP GAME (Dallas) W 14 San Francisco (66,311) 3 SUPER BOWL VI (New Orleans) W 24 Miami (81,035) 3
(Minnesota) W 20 Minnesota (49,100) 12 1971 NFC CHAMPIONSHIP GAME (Dallas) W 14 San Francisco (66,311) 3 SUPER BOWL VI (New Orleans) W 24 Miami (81,035) 3
(Minnesota) W 20 Minnesota (49,100) 12 1971 NFC CHAMPIONSHIP GAME (Dallas) W 14 San Francisco (66,311) 3 SUPER BOWL VI (New Orleans) W 24 Miami (81,035) 3
(Minnesota) W 20 Minnesota (49,100) 12 1971 NFC CHAMPIONSHIP GAME (Dallas) W 14 San Francisco (66,311) 3 SUPER BOWL VI (New Orleans) W 24 Miami (81,035) 3
(Minnesota) W 20 Minnesota (49,100) 12 1971 NFC CHAMPIONSHIP GAME (Dallas) W 14 San Francisco (66,311) 3 SUPER BOWL VI (New Orleans) W 24 Miami (81,035) 3
(Minnesota) W 20 Minnesota (49,100) 12 1971 NFC CHAMPIONSHIP GAME (Dallas) W 14 San Francisco (66,311) 3 SUPER BOWL VI (New Orleans) W 24 Miami (81,035) 3
(Minnesota) W 20 Minnesota (49,100) 12 1971 NFC CHAMPIONSHIP GAME (Dallas) W 14 San Francisco (66,311) 3 SUPER BOWL VI (New Orleans) W 24 Miami (81,035) 3
(Minnesota) W 20 Minnesota (49,100) 12 1971 NFC CHAMPIONSHIP GAME (Dallas) W 14 San Francisco (66,311) 3 SUPER BOWL VI (New Orleans) W 24 Miami (81,035) 3
(Minnesota) W 20 Minnesota (49,100) 12 1971 NFC CHAMPIONSHIP GAME (Dallas) W 14 San Francisco (66,311) 3 SUPER BOWL VI (New Orleans) W 24 Miami (81,035) 3
(Minnesota) W 20 Minnesota (49,100) 12 1971 NFC CHAMPIONSHIP GAME (Dallas) W 14 San Francisco (66,311) 3 SUPER BOWL VI (New Orleans) W 24 Miami (81,035) 3
(Minnesota) W 20 Minnesota (49,100) 12 1971 NFC CHAMPIONSHIP GAME (Dallas) W 14 San Francisco (66,311) 3 SUPER BOWL VI (New Orleans) W 24 Miami (81,035) 3
(Minnesota) W 20 Minnesota (49,100) 12 1971 NFC CHAMPIONSHIP GAME (Dallas) W 14 San Francisco (66,311) 3 SUPER BOWL VI (New Orleans) W 24 Miami (81,035) 3
(Minnesota) W 20 Minnesota (49,100) 12 1971 NFC CHAMPIONSHIP GAME (Dallas) W 14 San Francisco (66,311) 3 SUPER BOWL VI (New Orleans) W 24 Miami (81,035) 3
(Minnesota) W 20 Minnesota (49,100) 12 1971 NFC CHAMPIONSHIP GAME (Dallas) W 14 San Francisco (66,311) 3 SUPER BOWL VI (New Orleans) W 24 Miami (81,035) 3
(Minnesota) W 20 Minnesota (49,100) 12 1971 NFC CHAMPIONSHIP GAME (Dallas) W 14 San Francisco (66,311) 3 SUPER BOWL VI (New Orleans) W 24 Miami (81,035) 3 1972 (10-4) Tom Landry, Head Coach W *28 Philadelphia (55,850) 6 W 23 N. Y. Giants (62,725) 14 L 13 Green Bay (47,103) 16 W *17 Pittsburgh (65,682) 13 W 21 Baltimore (58,992) 0 L 20 Washington (53,039) 24 W *34 San Diego [54,476) 28 W *33 St. Louis (45,720) 7 L *10 San Francisco (45,124) 31 W 27 Hiladelphia (45,622) 24 U 3 M sahington (65,136) 24 W *34 Washington (65,136) 24 L * 3 N. Y. Giants (44,602) 23 1972 DIVISIONAL PLAYOFF
(Minnesota) W 20 Minnesota (49,100) 12 1971 NFC CHAMPIONSHIP GAME (Dallas) W 14 San Francisco (66,311) 3 SUPER BOWL VI (New Orleans) W 24 Miami (81,035) 3 1972 (10-4) Tom Landry, Head Coach W *28 Philadelphia (55,850) 6 W 23 N. Y. Giants (62,725) 14 L 13 Green Bay (47,103) 16 W *17 Pittsburgh (65,682) 13 W 21 Baltimore (58,992) 0 L 20 Washington (53,039) 24 W *34 San Diego [54,476) 28 W *33 St. Louis (45,720) 7 L *10 San Francisco (45,124) 31 W 27 Hiladelphia (45,622) 24 U 3 M Sahington (65,136) 24 W *34 Washington (65,136) 24 L * 3 N. Y. Giants (44,602) 23 1972 DIVISIONAL PLAYOFF
(Minnesoto) W 20 Minnesota (49,100) 12 1971 NFC CHAMPIONSHIP GAME (Dallas) W 14 San Francisco (66,311) 3 SUPER BOWL VI (New Orleans) W 24 Miami (81,035) 3 1972 (10-4) Tom Landry, Head Coach W 23 Philadelphia (55,850) 6 W 23 N. Y. Giants (62,725) 14 L 13 Green Bay (47,103) 16 W *17 Pittsburgh (65,682) 13 W 21 Baltimore (58,992) 0 L 20 Washington (53,039) 24 W *28 Detroit (65,378) 24 W 34 San Diego (54,476) 28 W 33 St. Louis (65,124) 31 W 27 St. Louis (49,797) 6 W *34 Washington (65,136) 24 W 34 Washington (65,136) 24 W 34 Washington (65,136) 24 W 34 Washington (65,124) 31 W 75 Louis (49,797) 6 W *34 Washington (65,136) 24 L * 3 N. Y. Giants (64,602) 23 1972 DIVISIONAL PLAYOFF (San Francisco) W 30 San Francisco)
(Minnesoto) W 20 Minnesota (49,100) 12 1971 NFC CHAMPIONSHIP GAME (Dallas) W 14 San Francisco (66,311) 3 SUPER BOWL VI (New Orleans) W 24 Miami (81,035) 3 1972 (10-4) Tom Landry, Head Coach W 23 Philadelphia (55,850) 6 W 23 N. Y. Giants (62,725) 14 L 13 Green Bay (47,103) 16 W *17 Pittsburgh (65,682) 13 W 21 Baltimore (58,992) 0 L 20 Washington (53,039) 24 W *28 Detroit (65,378) 24 W 34 San Diego (54,476) 28 W 33 St. Louis (65,124) 31 W 27 St. Louis (49,797) 6 W *34 Washington (65,136) 24 W 34 Washington (65,136) 24 W 34 Washington (65,136) 24 W 34 Washington (65,124) 31 W 75 Louis (49,797) 6 W *34 Washington (65,136) 24 L * 3 N. Y. Giants (64,602) 23 1972 DIVISIONAL PLAYOFF (San Francisco) W 30 San Francisco)
(Minnesota) W 20 Minnesota (49,100) 12 1971 NFC CHAMPIONSHIP GAME (Dallas) W 14 San Francisco (66,311) 3 SUPER BOWL VI (New Orleans) W 24 Miami (81,035) 3 1972 (10-4) Tom Landry, Head Coach W *28 Philadelphia (55,850) 6 W 23 N. Y. Giants (62,725) 14 L 13 Green Bay (47,103) 16 W *17 Pittsburgh (65,682) 13 W 21 Baltimore (58,992) 0 L 20 Washington (53,039) 24 W *34 San Diego [54,476) 28 W *33 St. Louis (45,720) 7 L *10 San Francisco (45,124) 31 W 27 Hiladelphia (45,622) 24 U 3 M Sahington (65,136) 24 W *34 Washington (65,136) 24 L * 3 N. Y. Giants (44,602) 23 1972 DIVISIONAL PLAYOFF

Cowboys All-Time Pre-Season Results

1960 (1-5)

10	San Francisco (22,000) @ Seattle	16
13	St. Louis (14,000) @ San Antonio	20
10	Baltimore (40,000) @ Dallas	14
14	New York (10,663) @ Louisville	3
14	Los Angeles (13,500) @ Pendleton	49
23	Green Bay (20,121) @ Minn.	28

1961 (2-3)

38 Minnesota (4,954) @ Sioux Falls |3 7 Green Bay (30,000) @ Dallas 30 10 N. Y. (21,500) @ Albuquerque 28 35 Baltimore (19,000) @ Norman 24 10 S. F. (22,130) @ Sacramento 24

1962 (0-5)

 7
 Green Bay
 [54,500)
 @ Dallas
 31

 24
 Detroit
 (77,683)
 @ Cleveland
 35

 10
 Baltimore
 [14,000)
 @ Roanoke
 24

 7
 S. F. (20,000)
 @ Sacramento
 26

 26
 Minnesota
 [12,500)
 @ Atlanta
 45

1963 (3-2)

17	Los Angeles (70,675) @ L. A.	14
10	Green Bay (53,121) @ Dallas	31
17	Los Angeles (29,349) @ Portland	20
37	S. F. (9,927) @ Bakersfield	24
27	Detroit (51,218) @ New Orleans	17

1964 (1-4)

6	Los Angeles (57,450) @ L. A.	17
34	S. F. (24,679) @ Portland	23
16	Los Angeles (30,565) @ Portland	25
3	Green Bay (60,057) @ Dallas	35
6	Chicago (35,000) @ New Orleans	21

1965 (2-3)

0	Los Angeles (31,579) @ L. A.	9
7	San Francisco (24,837) @ Portland	27
21	Green Bay (67,954) @ Dallas	12
17	Minn. (41,500) @ Birmingham	57
34	Chicago (33,525) @ Tulsa	21

1966 (5-0)

٢

1

24	San Francisco (28,899)	@	S. F.	13
20	Los Angeles (44,217)	@	L. A.	10
21	Green Bay (75,504)	@	Dallas	3
20	Detroit (31,250)	@	Tulsa	10
28	Minnesota (58,316)	@	Dallas	24

1967 (2-3)

6	Los Angeles (57,595) @ L. A.	20
30	San Francisco (31,212) @ 5. F.	24
3	Green Bay (78,087) @ Dallas	20
30	Houston (53,125) @ Houston	17
7	Baltimore (58,492) @ Dallas	33

1968 (3-3)

24	Chicago (14,578) @ Canton	30
16	San Francisco (27,530) @ S. F.	14
42	Los Angeles (64,978) @ L. A.	10
27	Green Bay (72,014) @ Dallas	31
33	Houston (52,289) @ Houston	19
10	Baltimore (69,520) @ Dallas	16

1969 (4-2)

17	Los Angeles (87,381)	@ L. A.	24
20	San Francisco (33,894)	@ S. F.	17
31	Green Bay (73,764)	@ Dallas	13
14	Houston (55,310)	@ Houston	11
25	N. Y. Jets (74,771)	@ Dallas	9
7	Baltimore (58,975)	@ Dallas	23

1970 (1-5)

20	San Diego (39,392) @ San Diego	10
10	Los Angeles (64,646) @ L. A.	17
34	Green Bay (72,389) @ Dallas	35
21	Houston (46,548) @ Houston	37
0	Kansas City (69,055) @ Dallas	13
21	New York Jets (55,297) @ Dallas	29

1971 (6-0)

45	Los Angeles (87,187)	@ L. A.	21
36	New Orleans (73,560)		
16	Cleveland (69,099)	@ Dallas	15
28	Houston (49,078)	@ Houston	20
27	Baltimore (22,291)	@ Baltimore	14
24	Kansas City (74,035)	@ Dallas	17

1972 (6-1)

20	College All-Stars (54,16)	2) @ Chi.	7
26	Houston (65,405)	@ Dallas	24
27	Los Angeles (66,051)	@ L. A.	13
30	New Orleans (81,070)	@ N. O.	7
34	N. Y. Jets (65,386)	@ Dallas	27
10	Kansas City (79,592)	@ Κ. C.	20
16	Oakland (62,607)	@ Dallas	10

SUPER BOWLS

1966-PACKERS 35, Chiefs 10 1967-PACKERS 33, Raiders 14 1968—JETS 16, Colts 7 1969—CHIEFS 23, Vikings 7 1970—COLTS 16, Cowboys 13 1971—COWBOYS 24, Dolphins 3 1972-DOLPHINS 14, Redskins 7

CHAMPIONSHIP PLAYOFFS

1933-BEARS 23-Giants 21 1934—GIANTS 30—Bears 13 1935—LIONS 26—Giants 7 1936—PACKERS 21—Boston Redskins 6 1937—WASH. REDSKINS 28—Bears 21 1938—GIANTS 23—Packers 17 1939—PACKERS 27—Giants 0 1940-BEARS 73-Redskins 0 1941-BEARS 37-Giants 9 1941-BEARS 37-Giants 9 1942-REDSKINS 14-Bears 6 1943-BEARS 41-Redskins 21 1944-PACKERS 14-Giants 7 1945-CLEVE. RAMS 15-Redskins 14 1946-BEARS 24-Giants 14 1947-CARDS 28-Eagles 21 1948-EAGLES 7-Cards 0 1949-EAGLES 7-Cards 0 1949-EAGLES 14-L. A. Rams 0 1950-BROWNS 30-Rams 28 1730—8KOWNS 30—8KAMS 24 1751—RAMS 24—Browns 17 1952—LIONS 17—Browns 17 1953—LIONS 17—Browns 16 1954—BROWNS 56—Lions 10 1955—BROWNS 38—Rams 14 1956—GIANTS 47—Bears 14

 1956-GIANTS 47-Bears 7

 1957-LIONS 59-Browns 14

 1958-COLTS 23-Giants 17

 1959-COLTS 31-Giants 16

 1960-EAGLES 17-Packers 13

 1961-PACKERS 37-Giants 0

 1962-PACKERS 16-Giants 7

 1963-BEARS 14-Giants 10

 1964-PACKERS 23-Browns 12

 1964-PACKERS 34-Cowboys 27

 1965-PACKERS 34-Cowboys 17

 1968-COLTS 34-Browns 0

 1969-VIKINGS 27-Browns 0

 1969-VIKINGS 27-Hords 10

 1970-COWBOYS 17-49ers 10

 1970-COLTS 27-Raiders 17

 COLTS 27-Raiders 17 (AFC) COLTS 27-Raiders 17 (AFC) 1971-COWBOYS 14-49ers 3 (NFC) DOLPHINS 21-Colts 0 (AFC) 1972-REDSKINS 26-Cowboys 3 (NFC) DOLPHINS 21-Steelers 17 (AFC)

DIVISIONAL PLAYOFFS

1970—COWBOYS 5, Lions 0 (NFC) 49ERS 17, Vikings 14 (NFC) COLTS 17, Bengals 0 (AFC) RAIDERS 21, Dolphins 14 (AFC) 1971-COWBOYS 20, Vikings 12 (NFC) 49ERS 24, Redskins 20 (NFC) DOLPHINS 27, Chiefs 24 (AFC) DOLPHINS 27, Chiefs 24 (AFC) COLTS 20, Browns 3 (AFC) 1972—COWBOYS 30, 49ers 28 (NFC) REDSKINS 16, Packers 3 (NFC) DOLPHINS 20, Browns 14 (AFC) STEELERS 13, Raiders 7 (AFC)

PRO BOWL GAMES

1951-AMERICAN 28, National 27 1952—NATIONAL 39, American 13 1953—NATIONAL 27, American 13 1954—EASTERN 20, Western 9 1955—WESTERN 26, Eastern 19 1956—EASTERN 31, Western 30 1957—WESTERN 19, Eastern 10 1958—WESTERN 26, Eastern 7 1959—EASTERN 28, Western 21 1960—WESTERN 38, Eastern 21 1961-WESTERN 35, Eastern 31 1962-WESTERN 31, Eastern 30 1963-EASTERN 30, Western 20 1964-WESTERN 31, Eastern 17 1965-WESTERN 34, Eastern 14 1966-EASTERN 36, Western 7 1967-EASTERN 20, Western 10 1968-WESTERN 38, Eastern 20 1969-WESTERN 10, Eastern 7 1970-WESTERN 16, Eastern 13 1971-NFC 27, AFC 6 1972-AFC 26, NFC 13 1973-AFC 33, NFC 28

ALL-STAR GAMES

1934—CHICAGO BEARS 0—All-Stars 0 1935—CHICAGO BEARS 5—All-Stars 0 1733—UTICAGO BEARS 5—AII-Stars 7 1936—DEFROIT 7—AII-Stars 7 1937—ALL-STARS 6—Green Bay 0 1938—ALL-STARS 28—Washington 16 1939—N.Y. GIANTS 9—AII-Stars 28 1940—GREEN BAY 45—AII-Stars 28 1940-GREEN BAY 45-AII-Stars 28 1941-CHICAGO BEARS 37-AII-Stars 13 1942-CHICAGO BEARS 21-AII-Stars 0 1943-ALL-STARS 27-Washington 7 1944-CHICAGO BEARS 24-AII-Stars 21 1945-GREEN BAY 19-AII-Stars 7 1946-ALL-STARS 16-Los Angeles 0 1947-ALL-STARS 16-Chicago Bears 0 1948-CHICAGO CARDS 28-All-Stars 0 1949_PHILADELPHIA 38-All-Stars 0 1950—ALL-STARS 17—Philadelphia 1951—CLEVELAND 33—All-Stars 0 1952-LOS ANGELES 10-All-Stars 7 1953-DETROIT 24-All-Stars 10 1954-DETROIT 31-All-Stars 6 1955—ALL-STARS 30—Cleveland 27 1956—CLEVELAND 26—All-Stars 0 1957—NEW YORK 22—All-Stars 12 1958-ALL-STARS 35-Detroit 19 1959—BALTIMORE 29—All-Stars 0 1960—BALTIMORE 33—All-Stars 7 1961—PHILADELPHIA 28—All-Stars 14 1962-GREEN BAY 42-All-Stars 20 1762-GREEN BAT 42-AII-STATS 20 1963-ALL-STARS 21-Green Bay 17 1964-CHICAGO 28-AII-Stars 17 1965-CLEVELAND 24-AII-Stars 16 1966-GREEN BAY 38-AII-Stars 0 1968-GREEN BAY 27-AII-Stars 0 1968-GREEN BAY 24-AII-Stars 17 1969 V 1575 24 AII-Stars 17 1969—N. Y. JETS 26—All-Stars 24 1970—KANSAS CITY 24—All-Stars 3 1971—BALTIMORE 24—All-Stars 17 1972—DALLAS 20—All-Stars 7

Historical Highlights

1960

NFL FRANCHISE—Clint Murchison, Jr., and Bedford Wynne were awarded an expansion franchise in the NFL at the annual league meeting in Miami Beach, Fla. The Cowboys were to play as a "swing" team, playing every other team one time during their first season, although listed in the Western Conference standings (January 28). COWBOYS STOCKED—A player pool was set up in a league meeting at L.A., with each of 12 NFL teams freezing 25 names on its roster and the Cowboys allowed to pick three from each team for a total of 36 veterans. Dallas, once given the list, had to select its 36 players within 24 hours (March 13).

TRAINING STARTS—Rookies report to first Cowboys camp at Pacific U., in Forest Grove, Oregon (July 9).

FIRST PRE-SEASON GAME—The Cowboys, less than six months in existence, get their first test and drop a 10-16 pre-season game to San Francisco in Seattle (August 6).

FIRST HOME GAME—In their Dallas debut, in the Salesmanship Club pre-season game, the Cowboys led the World Champion Baltimore Colts into the final minute before a 71-yard pass from Johnny Unitas to Lenny Moore gave the Colts a 14-10 victory (August 19). FIRST VICTORY—In a pre-season game at Louisville, Ky., the Cowboys beat New York's Giants, 14-3, with Frank Clarke catching touchdown passes of 73 yards (Eddie LeBaron) and 74 yards (Don Meredith). (August 27).

FIRST LEAGUE GAME—In their first league game, Dallas fell to Pittsburgh, 35-28, with Bobby Layne leading a fourth period Steeler rally (Sept. 24, Saturday night).

STREAK SNAPPED—Dallas snaps a 10-game loss streak by tying New York, 31-31, at Yankee Stadium (Dec. 4).

1961

TRAINING STARTS — Rookies launch training at new campsite— St. Olaf College in Northfield, Minn. (July 9).

FIRST LEAGUE WIN — Scoring ten points in the final 56 seconds, the Cowboys score their first NFL victory, 27-24, over Pittsburgh in the '61 league opener in the Cotton Bowl. Allen Green's 27-yard field goal on the game's final play won it before 23,500 (Sept. 17).

1962

TRAINING STARTS — Team begins training at new campsite — Northern Michigan College in Marquette, Mich. (July 13).

PENALTY HISTORY — For the first time in anyone's memory in an NFL game, points were awarded for a penalty. The Cowboys were detected holding in the end zone on a 99-TD pass from LeBaron to Clarke, and Pittsburgh was awarded a safety. The Steelers eventually won, 30-28 (Sept. 23).

100-YARD FIRSTS — Cowboys Amos Marsh returned a kickoff 101 yards and Mike Gaechter returned a pass interception 100 yards, both plays for fourth quarter TD's in a 41-19 win over Philadelphia in Dallas. It was the first time in NFL history that two 100-yard runs had been made in the same game, much less by the same team in the same quarter (Oct. 14). SHIFT TO KANSAS CITY-The rival Dallas Texans of the AFL announce they are moving the franchise to Kansas City (Feb. 8). CALIFORNIA TRAINING SITE — The Cowboys open training at

California Lutheran College in Thousand Oaks, Calif. (July 12).

HOWTON SETS RECORD - Bill Howton broke Don Hutson's alltime receiving mark with a 14-yard catch against Washington (there). Hutson's record was 7,991 yards and the catch gave Howton an even 8,000 yards (Sept. 29).

1964

LANDRY CONTRACT --- With one year to go on his original contract, Tom Landry is signed to a ten-year extension, in effect giving him an 11-year pact, possibly the longest in major pro sports history (Feb. 5).

1965

FIRST SELLOUT — An overflow crowd of 76,251 jams the Cotton Bowl for the Cleveland game, notching the team's first home sellout. Cleveland won, 24-17 (Nov. 21).

1966

PLAYOFF BOWL - After defeating New York, 38-20, in the season finale (and winning five of their last seven games) to get into the Playoff Bowl at Miami, the Cowboys fall to Baltimore, 35-3 (Jan. 15). MERGER — Peace comes to pro football with Cowboys GM Tex Schramm completing two months of negotiations with AFL's Lamar Hunt, merging the two leagues under the NFL banner (June 8).

SCHRAMM ELEVATED - Texas E. Schramm, Vice-President and General Manager of the Cowboys from the beginning, was named President of the club by owner Clint Murchison, Jr., who retained the title of Chairman of the Board.

NEELY CASE SOLVED --- Dallas and Houston reached agreement in the Ralph Neely case. Neely remained with Dallas with Houston receiving the Cowboys Nos. 1, 2 and two fifth place picks in the 1967 draft (Nov. 17).

THE CHAMPIONSHIP — The Cowboys won their first championship, capturing the Eastern Conference title with a 10-3-1 record, but lost the NFL Championship Game to Green Bay, 34-27.

1967

TEXAS STADIUM - On Dec. 23, owner Clint Murchison, Jr., formally announced plans to build Texas Stadium in suburban Irving. The stadium, to be financed through a bond-option plan, would be ready for the 1970 season. The stadium would seat a minimum of 58,000.

SECOND CHAMPIONSHIP — Under the NFL's new format, the Cowboys easily won the Capitol Division and defeated Cleveland, Century Division winner, 52-14, in the Cotton Bowl for the Eastern conference championship. However, on Dec. 31 in Green Bay, the Cowboys lost their second bid for an NFL title, falling to the Packers, 21-17, in the 13 degree below weather.

1968

WIN CAPITOL -- For the second straight year the Cowboys won the Capitol Division, but for the first time in three years the Cowboys did not win the Eastern Championship, being upset at Cleveland, 31-20, on December 21st. Dallas won the Runner-Up Bowl over Minnesota, 17-13.

TEXAS STADIUM — Ground was broken for Texas Stadium in suburban Irving on January 25, and on June 29 Bert Rose was named general manager of the stadium.

ORIGINALS RETIRE — An era ended for the Cowboys in July. On July 5th at a press conference in Dallas, quarterback Don Meredith, the last of the original Cowboys, announced his retirement. Then, on July 18th, the day the veterans were to report to training camp, all-time rushing great Don Perkins officially retired.

REPEAT CAPITOL WINS — Once again the Cowboys rolled to the Capitol Division Championship with an 11-2-1 season. However, the Cowboys failed to win the Eastern Championship when on Dec. 28, the Cowboys lost to Cleveland, 38-14, in the Cotton Bowl.

1970

FIVE STRAIGHT PLAYOFFS — The Cowboys won their last five games to finish 10-4, claim the Eastern Division championship and make the playoffs for the fifth year in a row. They defeated Detroit, 5-0, in the opening round to get a shot at the National Conference championship.

FIRST NFC TITLE — The Cowboys captured the biggest prize of their 11-year history on Jan. 3 when they downed San Francisco, 17-10, for the NFC crown. A 16-13 loss to Baltimore in the Super Bowl Jan. 17 left Dallas with one major goal still unrealized.

1971

TEXAS STADIUM — The Cowboys opened a new era in their sparkling Irving, Tex., home with a 44-21 victory over the New England Patriots on October 24. Duane Thomas scored the first touchdown in the new stadium, a 56-yard run just two minutes and 16 seconds after the opening kickoff. Attendance was 65,708.

SIX STRAIGHT PLAYOFFS — The Cowboys won their last seven games to finish 11-3, claim the Eastern Division championship and make the playoffs for the sixth year in a row. They defeated Minnesota, 20-12, in the opening round. SECOND NFC TITLE — For the second consecutive year, the Cow-

SECOND NFC TITLE — For the second consecutive year, the Cowboys met the San Francisco 49ers in the National Conference showdown. This time Dallas won, 14-3, to qualify for its second straight Super Bowl.

FIRST WORLD CHAMPIONSHIP — The Cowboys downed the Miami Dolphins, 24-3, to win Super Bowl VI in New Orleans on Jan. 16. It was the 10th victory in a row for Dallas as Roger Staubach passed for two touchdowns and was named the game's Most Valuable Player.

1972

FIRST 1,000-YARD BACK — Calvin Hill became the first Dallas player to rush for 1,000 yards when he gained 111 on Dec. 9 against the Washington Redskins in Texas Stadium. Hill wound up with 1,036 yards for the season on a record 245 carries.

SEVEN STRAIGHT PLAYOFFS — The Cowboys qualified for the NFL playoffs a record seventh consecutive year, their 10-4 record earning them the National Conference Wild Card berth. Roger Staubach passed for two touchdowns in the last 1½ minutes to give the Cowboys a 30-28 victory at San Francisco in the first round. Then, at Washington on New Year's Eve, Dallas was foiled in its bid for a third straight NFC title when the Redskins won, 26-3.

NFL Final Standings – 1972

NFC

EASTERN DIVISION

	w	L	т	Pct.	Pts.	OP
Redskins	11	3	0	.786	336	218
COWBOYS	10	4	0	.714	319	240
Giants	8	6	0	.571	331	247
Cardinals	4	9	1	.321	193	303
Eagles						

CENTRAL DIVISION

W	L	т	Pct.	Pts.	0P	
Packers10	4	0	.714	304	226	
Lions 8	5	1	.607	339	290	
Vikings 7	7	0	.500	301	252	
Bears 4	9	1	.321	225	275	

WESTERN DIVISION

	W	L	Т	Pct.	Pts.	OP
49ers	8	5	1	.607	353	249
Falcons	7	7	0	.500	269	274
Rams	6	7	1	.464	291	286
Saints	2	11	1	.179	215	361
•—Wild Card Qual	ifier	for	Play	offs		

DIVISIONAL PLAYOFFS

COWBOYS 30, 49ers 28 Redskins 16, Packers 3

NFC CHAMPIONSHIP Redskins 26, COWBOYS 3

AFC

EASTERN DIVISION

	w	L	T	Pct.	Pts.	0P		
Dolphins	. 14	0	0	1.000	385	171		
Jets		7	0	.500	367	324		
Colts	. 5	9	0	.429	235	252		
Bills	. 4	9	1	.321	257	377		
Patriots	. 3	11	0	.214	192	446		
CEN	TRA	L D	VIS	SION				
	w	L	T	Pct.	Pts.	0P		
Steelers	. 11	3	0	.786	343	175		
*Browns	. 10	4	0	.714	268	249		
Bengals	. 8	6	0	.571	299	229		
Oilers		13	0	.071	164	380		
WES	WESTERN DIVISION							
			-		D 1	~ ~		

V	N	L	Т	Pct.	Pts.	OP
Raiders1	0	3	1	.750	365	248
Chiefs				.571		
Broncos		9	0	.429	325	350
Chargers	4	9	1	.321	264	344
 Wild Card Dualif 						

DIVISIONAL PLAYOFFS

Steelers 13, Raiders 7 Dolphins 20, Browns 14

AFC CHAMPIONSHIP

Dolphins 21, Steelers 17

SUPER BOWL VII Dolphins 14, Redskins 7 AFC-NFC PRO BOWL AFC 33, NFC 28

LOOKING AHEAD

The following is a list of the future non-Eastern Division opponents for the Cowboys through 1978, the date and site to be determined. In addition, the Cowboys will play home and away games with the other four Eastern Division teams — New York Giants, Philadelphia Eagles, St. Louis Cardinals and Washington Redskins.

1974	1975	1976
SAN FRANCISCO	GREEN BAY	NEW ORLEANS
MINNESOTA	DETROIT	CHICAGO
ATLANTA	LOS ANGELES	ATLANTA
OAKLAND	KANSAS CITY	BUFFALO
CLEVELAND	BOSTON	SAN DIEGO
HOUSTON	NEW YORK JETS	BALTIMORE
1977 MINNESOTA DETROIT SAN FRANCI PITTSBURGH MIAMI DENVER	MIN SCO ATL CIN OAH	1978 EEN BAY INESOTA ANTA CINNATI (LAND YELAND

1972 NFL Leaders

RUSHING

	RUSH	ING	,					
	Player, Team—		Att.	Yds.	Avg.	Lg.	TD	
Ι.	O. J. Simpson, Buffalo	2	292	1,251	4.3	94t	6	
2.	Larry Brown, Washington	2	285	1,216	4.3	38t	8	
3.	Ron Johnson, N. Y. Giants	7	298	1,182	4.0	35t	9	
4	Larry Csonka, Miami		213	1.117	5.2	45	6	
5	Marv Hubbard, Oakland	1	219	1.100	5.0	39	4	
<u>د</u>	Franco Harris, Pittsburgh	1	88	1.055	5.6	75t	10	
7	CALVIN HILL, DALLAS		245	1.036	4.2	26	6	
ģ.	Mike Garrett, San Diego		272	1.031	3.8	41+	6	
ŏ.	John Brockington, Green Bay		274	1.027	3.7	30+	8	
10	Mercury Morris, Miami		190	1.000	5.3	33	12	
10.	Mercury Months, Minuth			.,	••••		•-	
	PASS	ING	•					
	Player, Team— A	tt.	Comp.	Pct.	Yds.	TD	Int.	
1.	Norm Snead, N. Y. Giants 32	25	196	60.3	2,307	17	12	
2.	Earl Morrall, Miami	50	83	55.3	1,360	11	7	
	Fran Tarkenton, Minnesota 37		215	56.9	2,651	18	13	
4.	Bob Berry, Atlanta	77	154	55.6	2,158	13	12	
5	Bill Kilmer, Washington	25	120	53.3	1.648	19	iĩ	
6	Daryl Lamonica, Oakland	ŝ Î	149	53.0	1,998	18	12	
7	Charley Johnson, Denver	8	132	55.5	1.783	14	14	
	Steve Spurrier, San Francisco 26		147	54.6	1,983	18	16	
	John Unitas, Baltimore		88	56.1	1,111	4	6	
	Marty Domres, Baltimore		115	51.8	1,392	п	6	
	CRAIG MORTON, DALLAS		185	54.6	2.396	15	21	
13.					2,070		~ 1	
	RECEI	VIN	G					
	Player, Team—	N	o. Y	ds.	Avg.	Lg.	TD	
١.	Harold Jackson, Philadelphia	6	2 1,0	48	16.9	77t	4	
2.	Fred Biletnikoff, Oakland	. 54	8 8	02	13.8	39t	7	
3.	Otis Taylor, Kansas City	. 5	78	21	14.4	44	6	
	Chip Myers, Cincinnati			92	13.9	42	3	
	Bob Tucker, N. Y. Giants			64	13.9	39	4	
	J. D. Hill, Buffalo			54	14.5	58t	5	
	Gary Garrison, San Diego			44	14.3	52t	7	
	Art Malone, Atlanta			85	11.7	571	2	
<u>0</u> .	Charley Taylor, Washington	4		73	13.7	70t	7	
10	John Gilliam, Minnesota	4	, I.O		22.0	661	7	
	Bob Newland, New Orleans			79	12.3	42t	ź	
	(tie) CALVIN HILL, DALLAS			64	8.5	33t	3	
10.		-4			0.5	231	3	
SCORING								
		ſD	F	ΆΤ	FG		Tot.	
1.	Chester Marcol, Green Bay	0	29	2-29	33-48		128	
2.	Bobby Howfield, N. Y. Jets	0	40)-41	27-37		121	
	Roy Gerela, Pittsburgh	Ó	35	5-36	28-41		119	
	Garo Yepremian, Miami	ō		-45	24-37		115	
	Horst Muhlmann, Cincinnati	õ)-31	27-40		111	
6.	David Ray, Los Angeles	õ		-31	24-41		103	
7.	TONI FRITSCH, DALLAS	ŏ		5-36	21-36		99	
-	· · · · · · · · · · · · · · · · · · ·	-						

PUNTING

Player, Team— No.		Avg.	Lg	. Blo	Had
I. Jerrell Wilson, Kansas City 66		44.8	69		1
2. Dave Chapple, Los Angeles 53		44.2	70		ò
3. Bobby Walden, Pittsburgh		43.8	72		2
4. Don Cockroft, Cleveland		43.2	65		õ
5. John James, Atlanta		42.8	0.5175		0
5. Mike Eischeid, Minnesota		42.8	59		
7. Tom Blanchard, N. Y. Giants 47			61		
8. Dave Lewis, Cincinnati		42.7	58		1
8. Dave Lewis, Cincinnan		42.1	60		0
8. David Lee, Baltimore 57 10. Ron Widby, Green Bay 65		42.1	60		1
24. MARV BATEMAN, DALLAS 51		41.8	64		2
24. MARY BATEMAN, DALLAS 51		38.2	61		0
INTERCEPT	ONS				
Player, Team—	No.	Yds.	Avg.	Lg.	TD
I. Bill Bradley, Philadelphia	9	73	8.1	21	0
2. Mike Sensibaugh, Kansas City		65	8.1	35	0
3. Steve Tannen, N. Y. Jets		125	17.9	32	õ
3. Bryant Salter, San Diego	7	111	15.9	31	0
3. Charlie Ford, Chicago	7	104	14.9	43	õ
3. Jack Ham, Pittsburgh		83	11.9	32+	ĭ
7. (tie) CHARLIE WATERS, DALLAS	6	132	22.0	56	i
					1
PUNT RETU	RNS				
Player, Team— No.	FC	Yds.	Avg.	Lg.	TD
I. Ken Ellis, Green Bay	1	215	15.4	80t	1
2. Jim Bertelsen, Los Angeles	3	232	14.5	60	ò
3. Chris Farasopoulos, N. Y. Jets 17	17	179	10.5	65+	ĩ
4. Ralph McGill, San Francisco 22	Ó	219	10.0	33	ò
5. Tommy Casanova, Cincinnati	19	289	9.6	66+	ĭ
6. Charles Leigh, Miami	5	210	9.5	27	ò
7. Leonard Dunlap, San Diego	цĭ	179	9.4	21	õ
7. Lemar Parrish, Cincinnati	2	141	9.4	51+	ĩ
9. Glen Edwards, Pittsburgh	19	202	9.2	54	ò
10. Bruce Laird, Baltimore 34	11	303	8.9	42	õ
21. (tie) CLIFF HARRIS, DALLAS 19	16	78	4.1	21	õ
	10	70	4.1	21	U
KICKOFF RET					
Player, Team—	No.	Yds.	Avg.	Lg.	TD
I. Ron Smith, Chicago	. 30	924	30.8	94†	1
2. Al Nelson, Philadelphia	. 25	728	29.1	78	0
2. Bruce Laird, Baltimore	. 29	843	29.1	73	0
4. Vic Washington, San Francisco	27	771	28.6	98t	1
5. Rocky Thompson, N. Y. Giants		821	28.3	92t	1
5. Larry Marshall, Kansas City	. 23	651	28.3	48	0
7. Ike Thomas, Green Bay	. 21	572	27.2	89	0
8. John Gilliam, Minnesota	14	369	26.4	47	0
9. Randy Montgomery, Denver		756	26.1	94+	ĩ
10. Clarence Davis, Oakland		464	25.8	49	ò
23. (tie) CLIFF HARRIS, DALLAS		615	23.7	44	ŏ
and the second s					



Texas Stadium Fact Sheet

GROUND BREAKING.	. January	25,	1969
GRAND OPENING	October	24,	1971
APPROXIMATE COST	\$2	9,50	0,000
STADIUM AREA		10	Acres
STADIUM LENGTH		.792	Feet
STADIUM WIDTH		.633	Feet
HEIGHT Concourse to Top. Field to Top		117 208	Feet Feet
STEEL USED	2	,600	Tons
CONCRETE USED	50,000	Cu.	Yds.
BOWL EXCAVATION		Cu.	Yds.
CAPACITY Lower Level Upper Level Suite Levels		34,3	398 399
NUMBER OF ROWS			
Lower Level Upper Level		.45 .26	Rows Rows
NUMBER OF CIRCLE	SUITES .		. 178
AVG. WIDTH OF SEC	TIONS	. 22	Seats
ROOF Material Area Size of Opening		73/4	Acres
TOTAL NO. OF REST			
PAVED PARKING		130	Acres
PARKING CAPACITY Cars Busses]	5,000

FOOD SERVICE LOCATION	S84
-----------------------	-----

Lower	Level	24
Upper	Level	28
Suite	Levels	8
Special	ty Stands	16
Vendor	Commissaries	8

ESCALATORS

Serving Upper		Level4	
Serving	Suite	Levels2	

BUTTRESSES

170 feet tall; 90 feet below the ground, 80 feet above the ground.

PUBLIC ADDRESS SYSTEM ... 565 Speakers

LIGHTING

Forty 20,000 watt Zenon lights plus 448 multi-vapor units for a total of 1,433,000 watts.

SEATS

Molded plastic with armrests. 22 inches wide. First row 7 feet above the field at 50-yard line, 12 feet above at end zone.

TURF

Tartan. Approximately 91,000 square feet of turf with 10-foot wide track of material between the edge of field and the wall.

SUNDAY, NOV. 11 (Ninth Week)

, -

}

Atlanta at Philadelphia	
Baltimore at Miami	1:00
Cincinnati at Buffalo	1:00
Cleveland at Houston	1:00
Dallas at New York Giants	1:00
Detroit at Minnesota	
New Orleans at Los Angeles	1:00
New York Jets at New England	
Pittsburgh at Oakland	
St. Louis at Green Bay	1:00
San Diego at Denver	
San Francisco at Washington	1:00

MONDAY, NOV. 12

Chicago at Kansas City......8:00

SUNDAY, NOV. 18 (Tenth Week)

Baltimore at Washington	
Cleveland at Oakland	
Denver at Pittsburgh	1:00
Detroit at Chicago	
Green Bay at New England	1:00
Houston at Kansas City	
Miami at Buffalo	
New Orleans at San Diego	1:00
New York Jets at Cincinnati	
Philadelphia at Dallas	1:00
St. Louis at New York Giants	
San Francisco at Los Angeles	

MONDAY, NOV. 19

Minnesota at Atlanta......9:00

THURSDAY, NOV. 22 (Eleventh Week) (Thanksgiving)

Washir	igto	n at	Detroit		12:15
Miami	ăt.	Dalla	s	· · · · · · · · · · · · · · · · · · ·	2:30

SUNDAY, NOV. 25

Atlanta at New York Jets	4:00
Buffalo at Baltimore	2:00
Chicago at Minnesota	1:00
Kansas City at Denver	2:00
Los Angeles at New Orleans	1:00
New England at Houston	1:00
New York Giants at Philadelphia	1:00
Oakland at San Diego	1:00
Pittsburgh at Cleveland	1:00
St. Louis at Cincinnati	1:00

MONDAY, NOV. 26

SUNDAY, DEC. 2 (Twelfth Week)

Baltimore at New York Jets	
Buffalo at Atlanta	
Cleveland at Kansas City	3:00
Dallas at Denver	2:00
Detroit at St. Louis	
Los Angeles at Chicago	
Minnesota at Cincinnati	1:00

New Orleans vs. Green Bay at Mil New York Giants at Washington	.1:00
Oakland at Houston	1:00
Philadelphia at San Francisco	
San Diego at New England	

MONDAY, DEC. 3

SATURDAY, DEC.	8 (Thirteenth	Week)
Kansas City at Oak	land	
Minnesota at Green	Bay	12:00

SUNDAY, DEC. 9

Chicago at Detroit	1:00
Cincinnati at Cleveland	1:00
Denver at San Diego	
Houston at Pittsburgh	
Miami at Baltimore	2:00
New England at Buffalo	
New York Jets at Philadelphia	
St. Louis at Atlanta	
San Francisco at New Orleans	
Washington at Dallas	

MONDAY, DEC. 10

SATURDA	Y, DEC.	15 (Fourteenth	Week)
Detroit at	Miami.		i :00
Pittsburah	at San	Francisco	1:00

SUNDAY, DEC. 16

Buffalo at New York Jets	1:00
Cincinnati at Houston	1:00
Cleveland at Los Angeles	
Dallas at St. Louis	
Denver at Oakland	1:00
Green Bay at Chicago	
Minnesota at New York Giants	
New England at Baltimore	
New Orleans at Atlanta	1:00
Philadelphia at Washington	1:00
San Diego at Kansas City	1:00

NFL POST-SEASON GAMES

SATURDAY, DECEMBER 22 AFC & NFC DIVISIONAL PLAYOFFS

SUNDAY, DECEMBER 23 AFC & NFC DIVISIONAL PLAYOFFS

SUNDAY, DECEMBER 30 AFC CHAMPIONSHIP GAME NFC CHAMPIONSHIP GAME

SUNDAY, JANUARY 13 SUPER BOWL VIII AT HOUSTON

SUNDAY, JANUARY 20 AFC-NFC PRO BOWL AT KANSAS CITY



SUNDAY, SEPT. 16 (First Week)

Atlanta at New Orleans	1:00
Baltimore at Cleveland	1:00
Buffalo at New England	1:00
Cincinnati at Denver	2:00
Dallas at Chicago	1:00
Detroit at Pittsburgh	4:00
Houston at New York Giants	1:00
Los Angeles at Kansas City	3:00
Oakland at Minnesota	1:00
St. Louis at Philadelphia	1:00
San Diego at Washington	1:00
San Francisco at Miami	1:00

MONDAY, SEPTEMBER 17

N. Y. Jets vs. Green Bay at Mil. 8:00

SUNDAY, SEPT. 23 (Second Week)

Atlanta at Los Angeles	1:00
Buffalo at San Diego	1:00
Cleveland at Pittsburgh	1:00
Detroit at Green Bay	1:00
Houston at Cincinnati	1:00
Kansas City at New England	1:00
Miami at Oakland	1:00
Minnesota at Chicago	1:00
New York Jets at Baltimore	2:00
Philadelphia at New York Giants	1:00
San Francisco at Denver	2:00
Washington at St. Louis	1:00

MONDAY, SEPT. 24

New Orleans at Dallas

8:00

SUNDAY, Sept. 30 (Third Week)

Chicago at Denver	2:00
Cincinnati at San Diego	1:00
Green Bay at Minnesota	1:00
Los Angeles at San Francisco	1:00
New England at Miami	1:00
New Orleans at Baltimore	2:00
New York Giants at Cleveland	1:00
New York Jets at Buffalo	1:00
Oakland at Kansas City	3:00
Pittsburgh at Houston	1:00
St. Louis at Dallas	1:00
Washington at Philadelphia	1:00

MONDAY, OCT. 1

Atlanta at Detroit 9:00

SUNDAY, OCT. 7 (Fourth Week)

Baltimore at New England	1:00
Chicago at New Orleans	1:00
Cleveland at Cincinnati	1:00
Denver at Kansas City	1:00
Green Bay at New York Giants	1:00
Los Angeles at Houston	1:00
Miami at New York Jets	1:00
Minnesota at Detroit	4:00
Oakland at St. Louis	1:00
Philadelphia at Buffalo	1:00
San Diego at Pittsburgh	1:00
San Francisco at Atlanta	1:00

MONDAY, OCT. 8

SUNDAY, OCT. 14 (Fifth Week)

Baltimore at Buffalo	1:00
Chicago at Atlanta	1:00
Dallas at Los Angeles	1:00
Denver at Houston	1:00
Detroit at New Orleans	1:00
Kansas City vs. Green Bay at Mil	1:00
Minnesota at San Francisco	1:00
New England at New York Jets	1:00
Philadelphia at St. Louis	1:00
Pittsburgh at Cincinnati	1:00
San Diego at Oakland	1:00
Washington at New York Giants	1:00

MONDAY, OCT. 15

Miami at Cleveland 9:00

SUNDAY, OCT. 21 (Sixth Week)

Atlanta at San Diego	1.00
Baltimore at Detroit	
Buffalo at Miami	1:00
Green Bay at Los Angeles	1:00
Houston at Cleveland	1:00
Kansas City at Cincinnati	4:00
New England at Chicago	1:00
New Orleans at San Francisco	1:00
New York Giants at Dallas	3:00
Philadelphia at Minnesota	1:00
Pittsburgh at New York Jets	1:00
St. Louis at Washington	1:00

MONDAY, OCT. 22

Oakland at Denver 7:00

SUNDAY OCT 28 (Sought Week)

SUNDAT, OCT. 28 (Seventh Wee	
Atlanta at San Francisco	1:00
Cincinnati at Pittsburgh	4:00
Dallas at Philadelphia	1:00
Denver at New York Jets	1:00
Green Bay at Detroit	1:00
Houston at Chicago	1:00
Los Angeles at Minnesota	1:00
Miami at New England	1:00
New York Giants at St. Louis	1:00
Oakland at Baltimore	
San Diego at Cleveland	
Washington at New Orleans	1:00

MONDAY, OCT. 29

Kansas City at Buffalo 9:00

SUNDAY, NOV. 4 (Eighth Week)

Buffalo at New Orleans	1:00
Chicago at Green Bay	1:00
Cincinnati at Dallas	1:00
Cleveland at Minnesota	1:00
Denver at St. Louis	1:00
Houston at Baltimore	2:00
Kansas City at San Diego	1:00
Los Angeles at Atlanta	1:00
New England at Philadelphia	1:00
New York Giants at Oakland	1:00
New York Jets at Miami	1:00
San Francisco at Detroit	4:00

MONDAY, NOV. 5

Dallas at Washington 9:00 Washington at Pittsburgh 9:00 (Continued on Inside Back Cover)